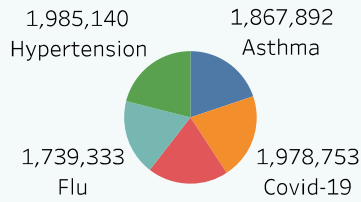


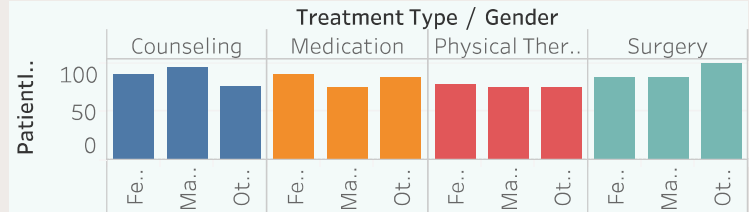
Healthcare Patient Data Analysis

Hospital
All

Total Bill of Diagnosis of patients



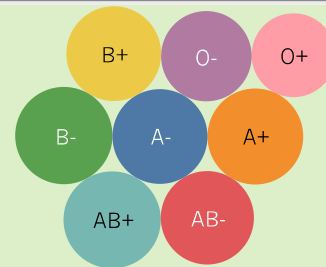
Patient admission by Treatment Type & Gender



Total Bill Of Treatment type of Patient

Treatment Type				
Treatment	Counseling	Medication	Physical The..	Surgery
Medication	769,279	819,141	853,699	884,613
Surgery	772,063	747,917	544,384	786,845
Therapy	908,420	790,511	637,923	921,739

Age-Group Wise Patient Count



Monthwise Patient visited & Avg Recovery rating

