



Credit Card Financial Transaction Dashboard

Credit Card Transaction Report

Credit Card Customer Report

"This detailed credit card dashboard offers up-to-date insights into crucial performance metrics and trends on a weekly basis."



Credit Card Transaction Report

Revenue
₹55M

Total Intrest
7.8M

Amount
44.5M

Count
655.7K

Card_Category	Sum of Revenue	Sum of Total_Trans_Amt	Sum of Interest_Earned
Blue	₹46,139,398	36957875	6495888
Silver	₹5,586,332	4586746	812081
Gold	₹2,454,072	2024078	373784
Platinum	₹1,135,608	953314	161629
Total	₹55,315,410	44522013	7843382

Q4 Q3 Q2 Q1

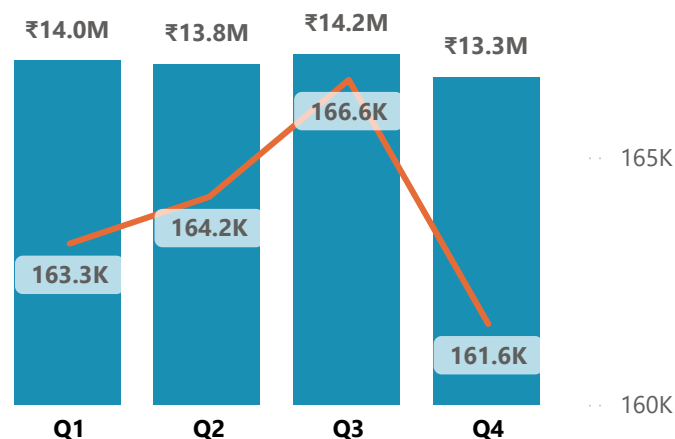
Silver Blue Gold Platinum

Week_Start_Date
All

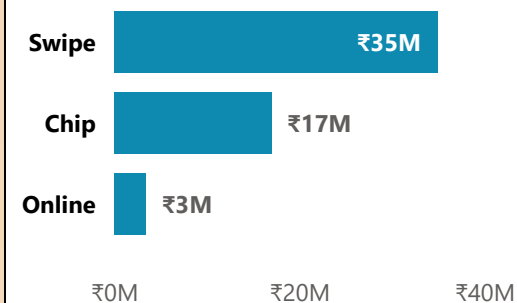
Medium Low High

F M

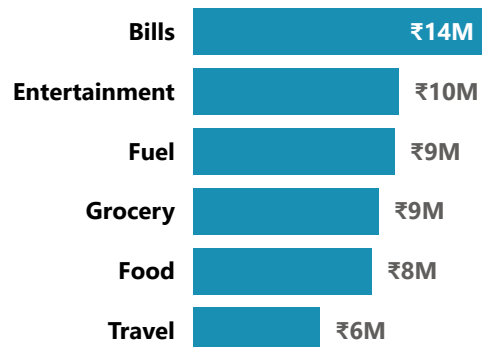
QTR Revenue and Total_Trans_count



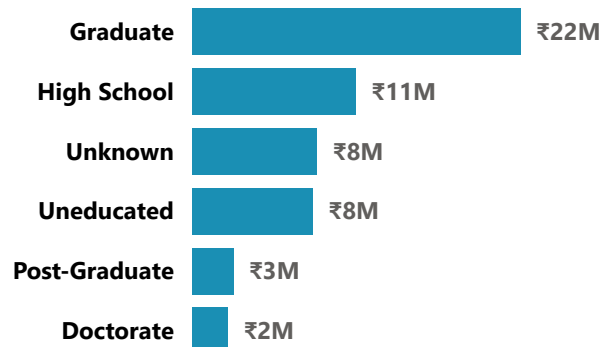
Revenue by Use Chip



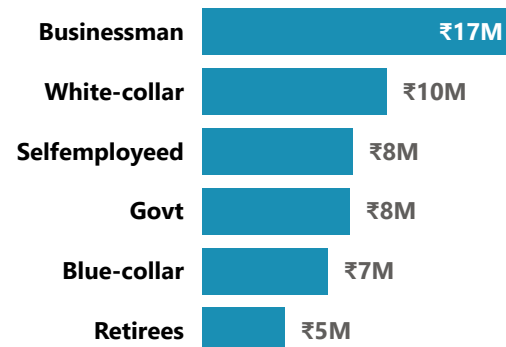
Revenue by Exp Type



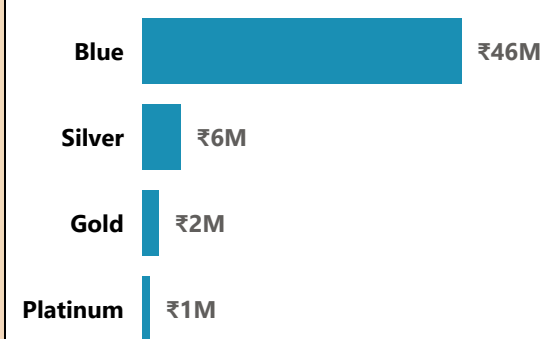
Revenue by Education



Revenue by Customer Job



Revenue by Acq Cost



Credit Card Customer Report

Revenue
₹55M

Total Intrest
8M

Income
576M

CSS
3.19

Q4

Q3

Q2

Q1

Silver

Blue

Gold

Platinum

Swipe

Online

Chip

M

₹30M

F

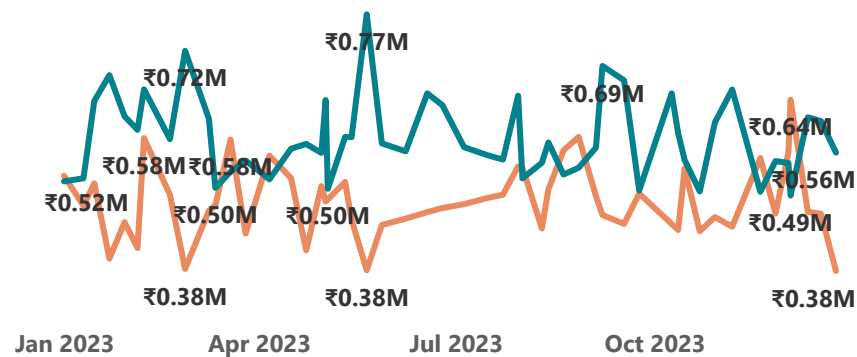
₹25M

Week_Start_Date

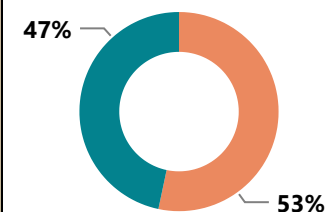
All

Customer_Job	Sum of Revenue	Sum of Income	Sum of Interest_Earned
Blue-collar	₹6,904,279	72262158	952801
Businessman	₹17,387,832	186959919	2539390
Govt	₹8,111,701	88773989	1160016
Retirees	₹4,535,184	48675030	630359
Selfemployeed	₹8,261,758	75313288	1119742
White-collar	₹10,114,656	103930055	1441074
Total	₹55,315,410	575914439	7843382

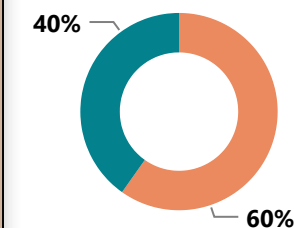
Revenue by Week



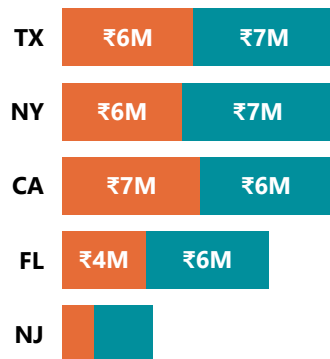
Count of Client_Num by House_Owner




Count of Client_Num by Car_Owner




Top 5 States



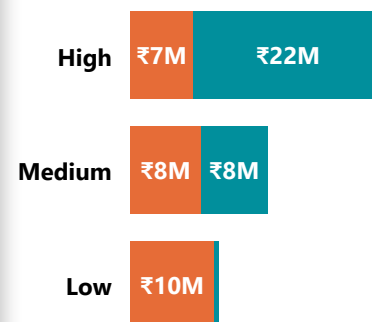
Revenue by Dependent



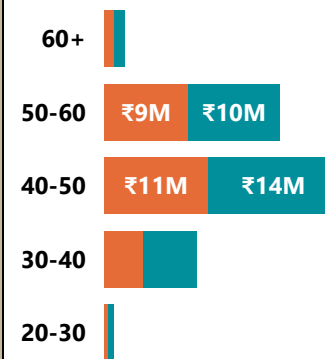
Revenue by Marrrital Status



Revenue by Income



Revenue by Age Group



Revenue by Education

