



Dasboard

Occupancy

Revenue

Wow

Cancellation



ITC HOTEL DASHBOARD

Check out revenue, occupancy and cancellation rates on week, month or year basis, Bookings by guest, revenue gain vs cancellations, or refunds history, types of hotels and rooms, categories by classes and cities, week of growth and occupancies according to day, month or year.



ITC HOTEL REVENUE & OCCUPANCY DASBOARD



Occupancy

43.50%



Capacity

233K



Avg Rating

HOTEL 3.50



Filters

Properties Name

All

Week of Year

All

Month

All

Day Type

All

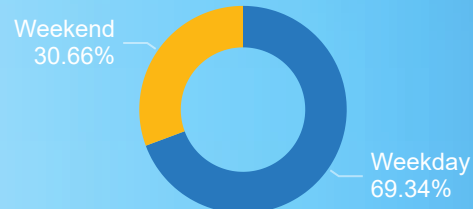
Room Calss

All

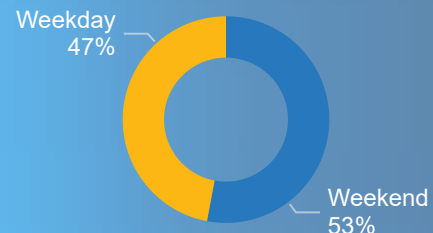
Cities

All

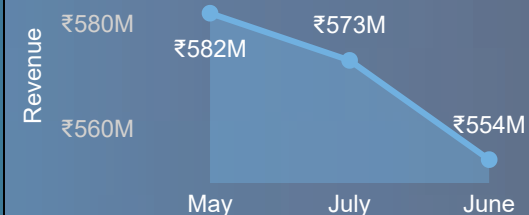
Revenue by Day



Occupancy % by Day



Revenue by Month Name



Cancellation

24.83%

25

Properties

Category types

Total Cities

Types of Hotels

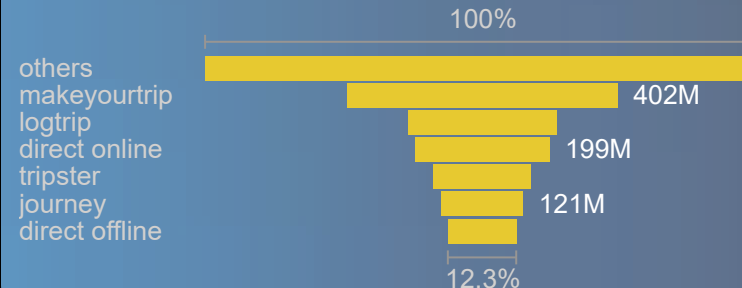
Number of Rooms

2
4
7
5

Ratings by property_name




Rev_gen by booking_platform



Total_Cites by property_name and Room_Class



Revenue by category and city



₹2bn

Revenue

WOW % 1385....

ADR ₹14.92K

RevPAR ₹7.35K