

PIZZA SALES REPORT

- Chicken
- Classic
- Supreme
- Veggie

BUSIEST DAYS & TIMES

DAYS

Orders are **highest** on Weekends, **Friday/Saturday** evenings.

MONTHLY

There are **maximum** orders from month of **July** and **January**

SALES PERFORMANCE

CATEGORY

Classic category contributes to **maximum** sales & total orders.

SIZE

Large size pizza contributes to **maximum** sales

817.86K

Total Revenue

38.31

Avg order value

49574

Total Pizzas sold

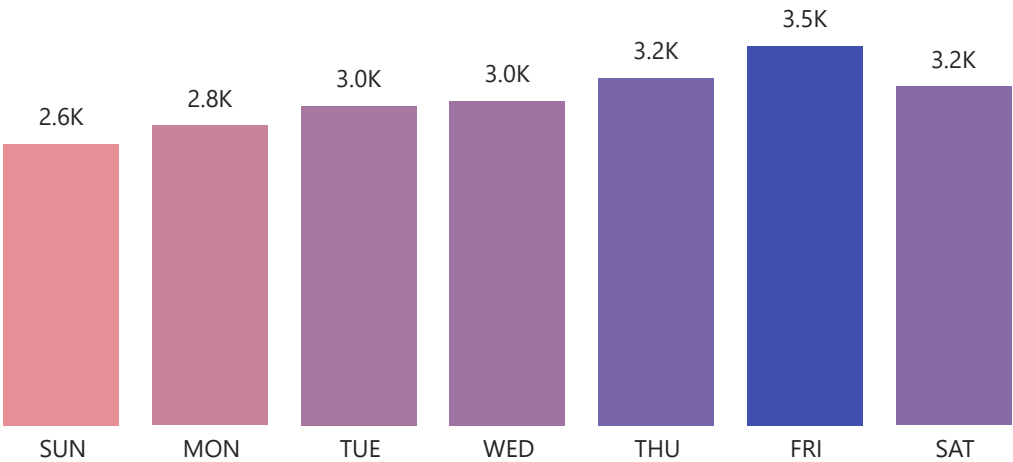
21350

Total order

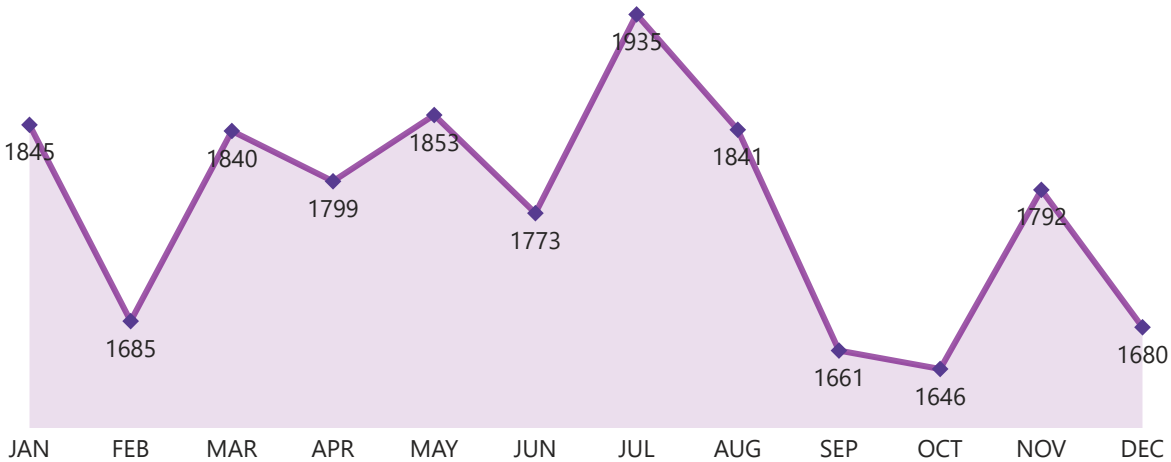
2.32

Avg Pizzas per Order

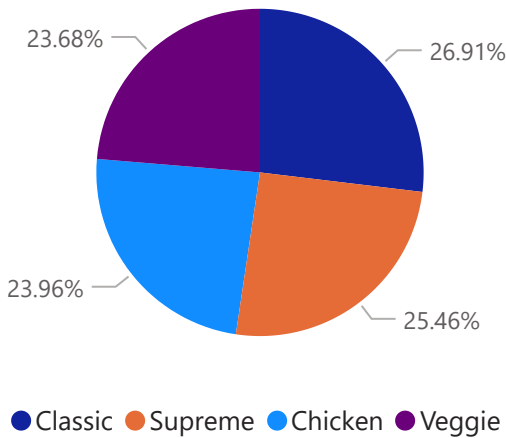
Daily Trend For Total Orders




Monthly Trend For Total Orders



% of Sales by Pizza Category



Total Pizzas sold by pizza_category



% of Sales by Pizza Size

