



CAR SALES DASHBOARD

SALES INSIGHT

OVERVIEW

LAYOUT

Body Style

All

Color

All

Engine

All

TOTAL YTD SALES \$70.84M 23.59%
\$371.19M
TOTAL MTD \$54.28M

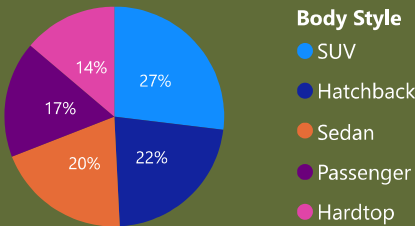
AVG YTD SALES -\$0.22K -0.79%
\$27.99K
TOTAL MTD \$28.26K

TOTAL CAR SOLD \$2.62K 25%
\$13.26K
TOTAL MTD\$1.92K

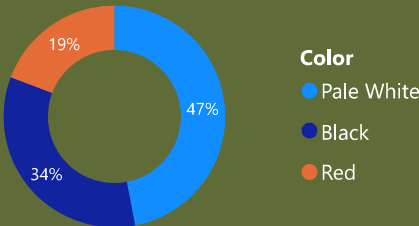
Sales_YTD by week num



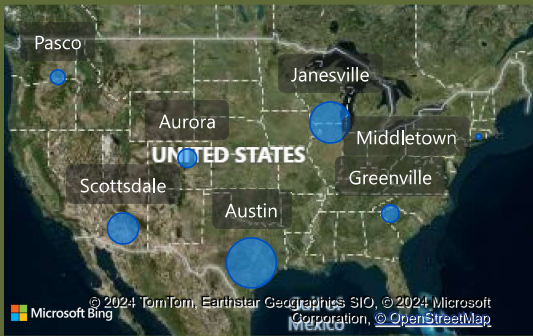
Sales_YTD by Body Style



Sales_YTD by Color



Sales_YTD by Dealer_Region



Company Wise Sales Trend

| Company | Avg Year | Sales_YTD | %GT Car Sold YTD | Car Sold YTD |
|------------|----------|-----------|------------------|--------------|
| Chevrolet | \$25.99K | \$27.11M | 7.87% | \$1,043 |
| Dodge | \$26.36K | \$25.02M | 7.16% | \$949 |
| Ford | \$28.70K | \$25.43M | 6.68% | \$886 |
| Volkswagen | \$25.40K | \$18.23M | 5.41% | \$718 |
| Mercedes-B | \$26.65K | \$19.03M | 5.38% | \$714 |
| Mitsubishi | \$26.56K | \$18.72M | 5.32% | \$705 |
| Oldsmobile | \$31.56K | \$19.63M | 4.69% | \$622 |



CAR SALES DETAILS

OVERVIEW

LAYOUT

Body Style

All

Color

All

Engine

All

TOTAL YTD SALES
\$371.19M
\$70.84M 23.59%
TOTAL MTD \$54.28M

AVG YTD SALES
\$27.99K
-\$0.22K -0.79%
TOTAL MTD \$28.26K

TOTAL CAR SOLD
\$13.26K
\$2.62K 25%
TOTAL MTD \$1.92K

| Car_id | Company | Date | Color | Dealer_Name | Model | Price |
|--------------|------------|------------|-------|--------------------------------|----------|-------|
| C_CND_007069 | Cadillac | 10/20/2022 | Black | Star Enterprises Inc | Eldorado | 85800 |
| C_CND_017130 | Cadillac | 8/26/2023 | Black | Rabun Used Car Sales | Eldorado | 85601 |
| C_CND_000359 | Toyota | 2/6/2022 | Black | Star Enterprises Inc | RAV4 | 85600 |
| C_CND_013606 | Cadillac | 5/10/2023 | Black | Hatfield Volkswagen | Eldorado | 85600 |
| C_CND_009229 | Audi | 12/4/2022 | Black | Hatfield Volkswagen | A6 | 85500 |
| C_CND_011331 | Cadillac | 2/14/2023 | Black | Hatfield Volkswagen | Eldorado | 85500 |
| C_CND_017948 | Cadillac | 9/8/2023 | Black | Chrysler Plymouth | Eldorado | 85400 |
| C_CND_002662 | Cadillac | 5/26/2022 | Black | Iceberg Rentals | Eldorado | 85301 |
| C_CND_011429 | Toyota | 2/21/2023 | Black | Nebo Chevrolet | RAV4 | 85300 |
| C_CND_006531 | Mercedes-B | 9/28/2022 | Black | Diehl Motor CO Inc | S-Class | 85250 |
| C_CND_009166 | Mercedes-B | 12/4/2022 | Black | Pars Auto Sales | S-Class | 85200 |
| C_CND_000699 | Toyota | 3/5/2022 | Black | Gartner Buick Hyundai Saab | RAV4 | 85001 |
| C_CND_001538 | Mercedes-B | 4/9/2022 | Black | Pars Auto Sales | S-Class | 85001 |
| C_CND_007283 | Audi | 10/30/2022 | Black | Saab-Belle Dodge | A6 | 85001 |
| C_CND_007662 | Mercedes-B | 11/8/2022 | Black | Ryder Truck Rental and Leasing | S-Class | 85001 |
| C_CND_008005 | Mercedes-B | 11/13/2022 | Black | Capitol KIA | S-Class | 85001 |
| C_CND_008257 | Cadillac | 11/17/2022 | Black | Hatfield Volkswagen | Eldorado | 85001 |
| C_CND_009554 | Toyota | 12/10/2022 | Black | Diehl Motor CO Inc | RAV4 | 85001 |
| C_CND_010278 | Toyota | 12/24/2022 | Black | Tri-State Mack Inc | RAV4 | 85001 |
| C_CND_010365 | Mercedes-B | 12/25/2022 | Black | McKinney Dodge Chrysler Jeep | S-Class | 85001 |