



India's Last Minute App

FILTER PANEL

OUTLET LOCATION

All

ITEM TYPE

All

OUTLET SIZE

All

OUTLET TYPE

All



\$1.20M
TOTAL SALES



141
AVG SALES



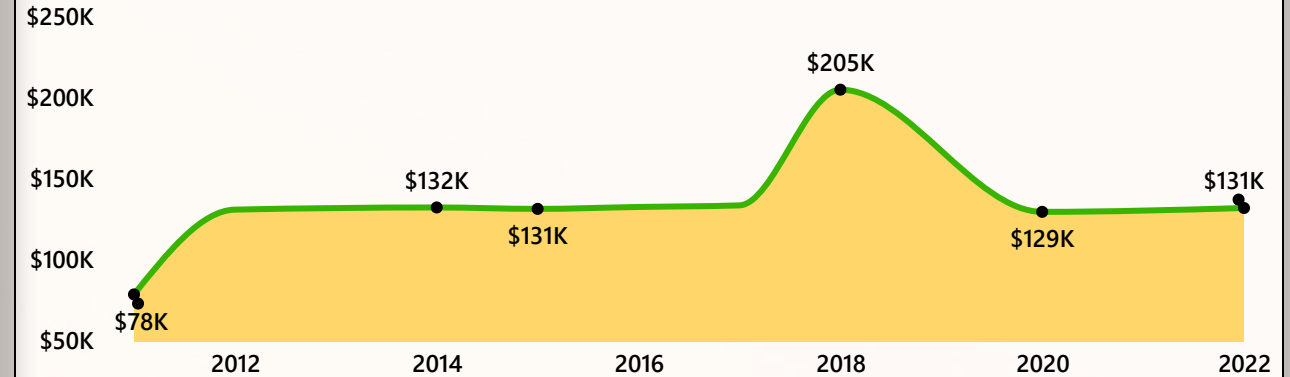
8523
NO OF ITEMS



3.9
AVG RATING



OUTLET ESTABLISHMENT



Total Sales

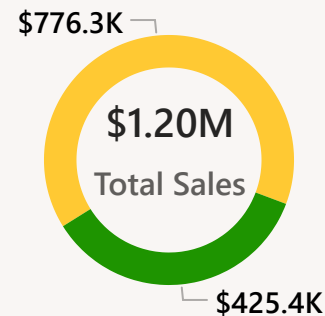
Avg Sales

No of items

Avg Rating

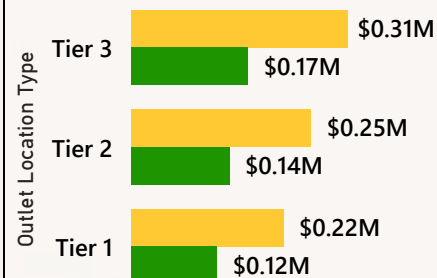
FAT CONTENT

Low Fat Regular



FAT BY OUTLET

Low Fat Regular



ITEM TYPE

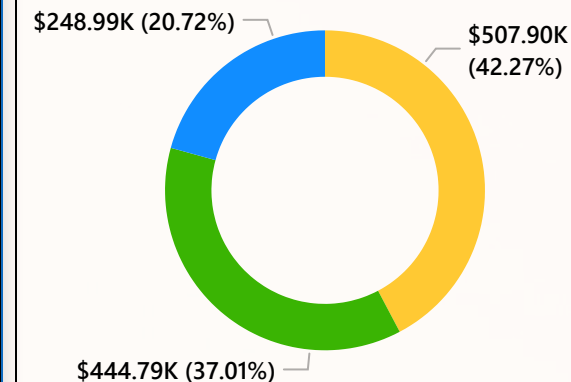


OUTLET TYPE

Outlet Type	Total Sales	No of items	Avg Sales	Avg Rating	Item Visibility
Grocery Store	\$1,51,939.15	1083	140	4	0.10
Supermarket Type1	\$7,87,549.89	5577	141	4	0.06
Supermarket Type2	\$1,31,477.78	928	142	4	0.06
Supermarket Type3	\$1,30,714.67	935	140	4	0.06
Total	\$12,01,681.49	8523	141	4	0.07

OUTLET SIZE

Medium Small High



OUTLET LOCATION

