

Superstore Sales Insights Data Analysis Dashboard

438K

Total Sales

37K

Total Profit

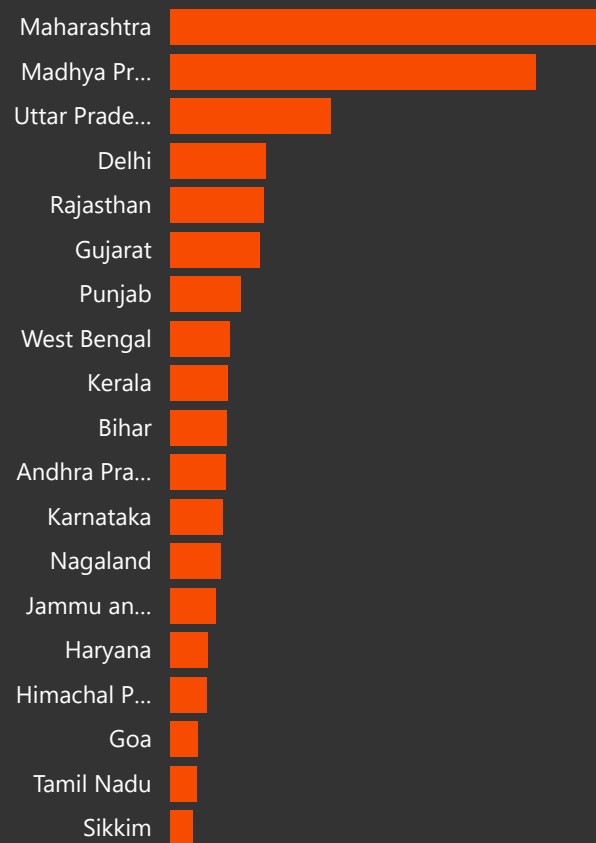
5615

Sum of Quantity

121K

Sum of AOD

Total Sales by State

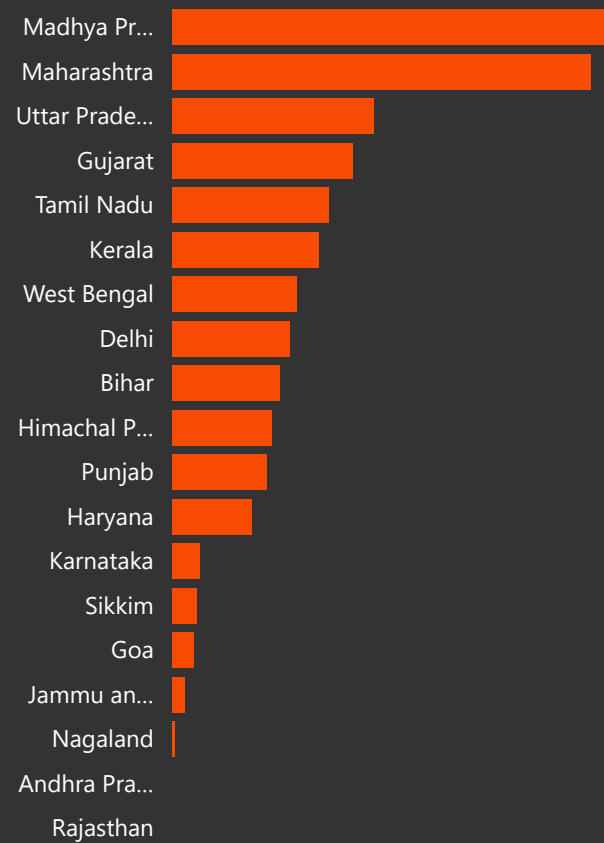


0K

50K

100K

Total Profit by State



0K

5K

Quarter

Qtr 1

Qtr 2

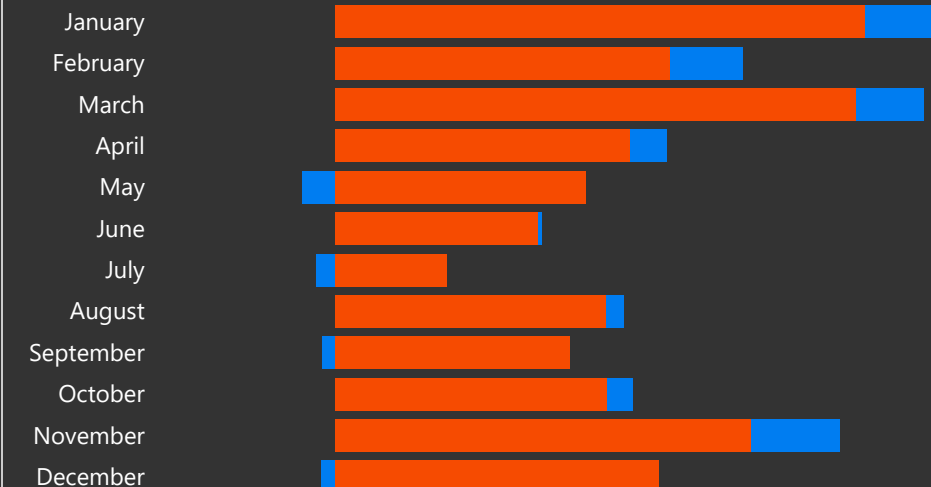
Qtr 3

Qtr 4

All

Total Sales and Total Profit by Month

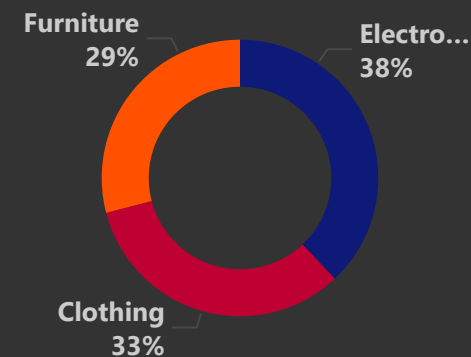
● Total Sales ● Total Profit



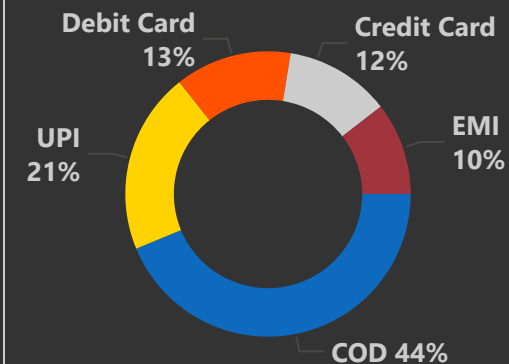
0K

50K

Quantity - Category



Quantity - Payment Mode



Superstore Sales Dashboard -Profit Analysis

438K

Sum of Amount

37K

Sum of Profit

74

Average Profit_per_order

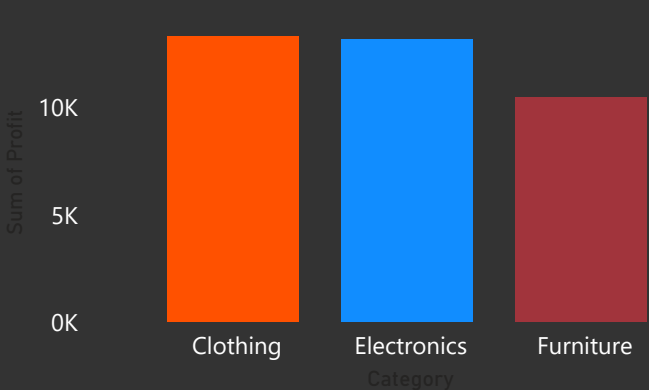
5615

Sum of Quantity

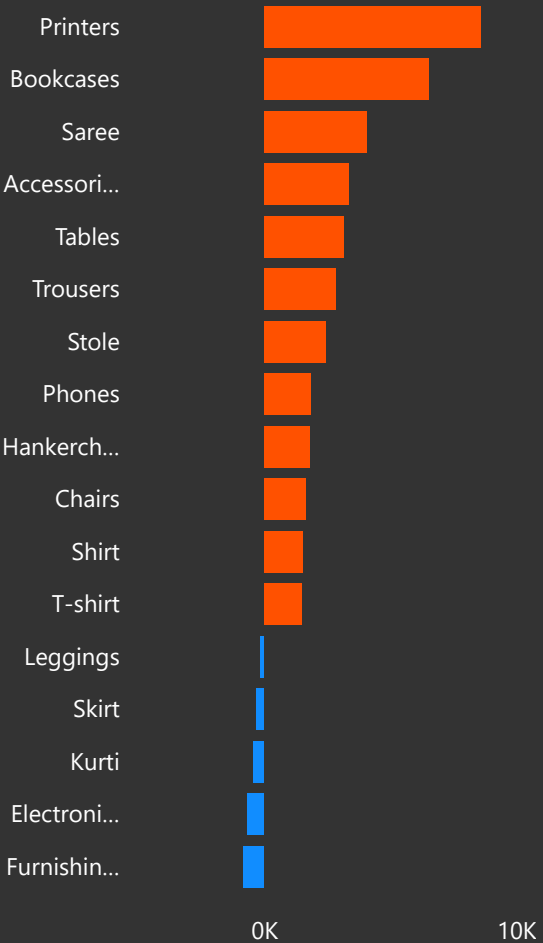
Profit by State



Total Profit by Category



Total Profit by Sub-Category



Quarter

Qtr 1

Qtr 2

Qtr 3

Qtr 4

All

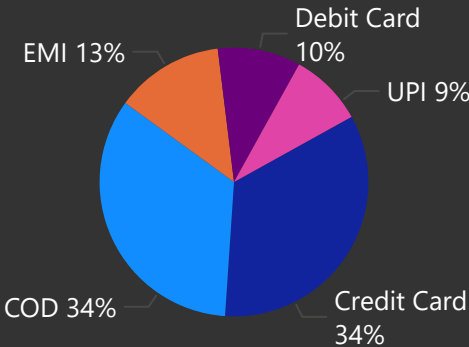
Total Profit over time



Top Customers by Profit

CustomerName	Sum of Profit
Madan Mohan	2166
Aarushi	2059
Shrichand	1901
Madhav	1848
Priyanka	1276
Sarita	1183
Bhishm	1165
Bharat	1143
Abhijeet	1078
Pranav	1027
Total	14846

Profit by Payment Mode



Superstore Sales Dashboard -Sales Analysis

438K

Total Sales

37K

Total Profit

74

Average Profit_per_order

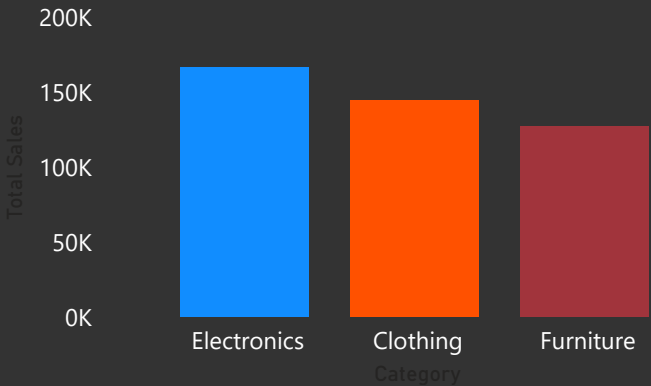
5615

Sum of Quantity

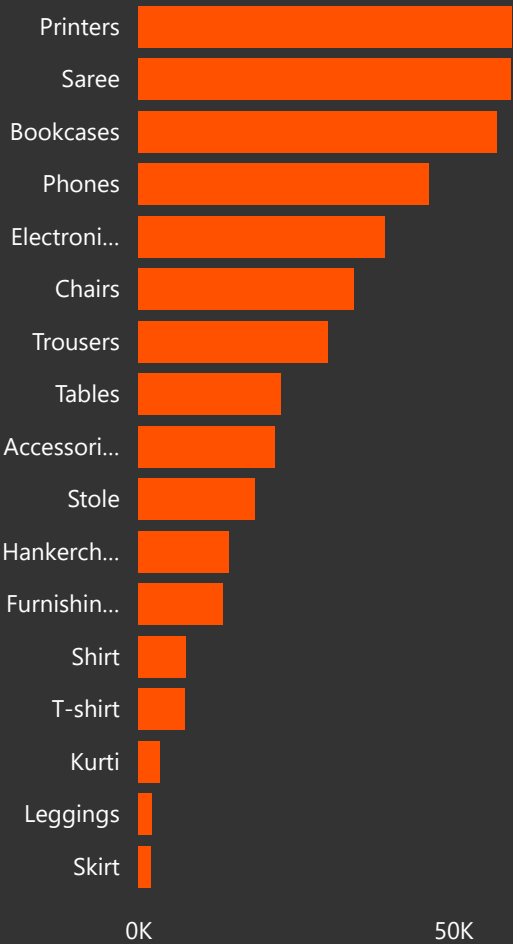
Total Sales by State



Total sales by Category



Total Sales by Sub-Category



Quarter

Qtr 1

Qtr 2

Qtr 3

Qtr 4

All

Total sales over time



Top Customers by Sales

CustomerName	Total Sales
Madhav	9365
Madan Mohan	7766
Priyanka	5762
Abhijeet	5691
Sarita	5449
Bhishm	4907
Aarushi	4701
Shrichand	3828
Pournamasi	2286
Rohat	1570
Total	51334

Sales by PaymentMode

