



GLOBAL SALES PERFORMANCE DASHBOARD

PRODUCT CATEGORY ANALYSIS

INSTRUCTION: FEEL FREE TO PLAYAROUND WITH THIS DASHBOARD. PLS DON'T FORGET TO SUBSCRIBE TO THIS YOUTUBE CHANNEL | VERSION 1.0



All



CLIENT SEGMENTATION



All



All



TREND ANALYSIS



TOTAL
CUSTOMERS

1130



TOTAL
ORDERS

1365



TOTAL
QUANTITY

25K



DELIVERY
LEADTIME

1.94



SHIPPING
COST

25K



TOTAL SALES
INCOME

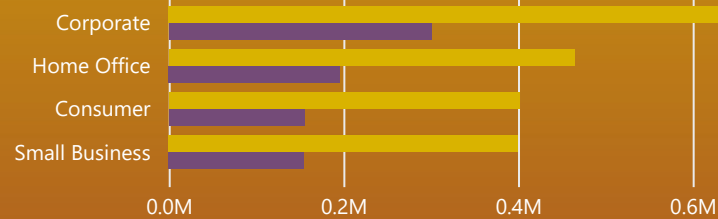
2M



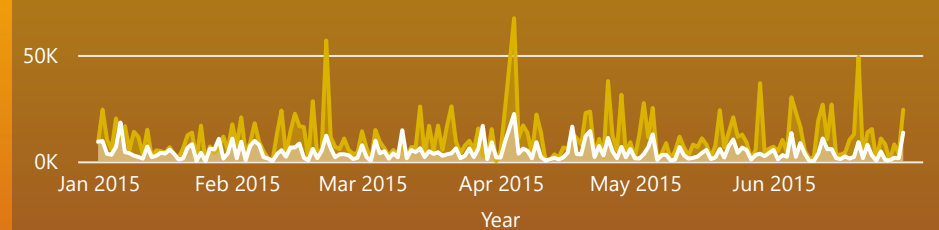
TOTAL NET
PROFIT

806....

Sales Profit

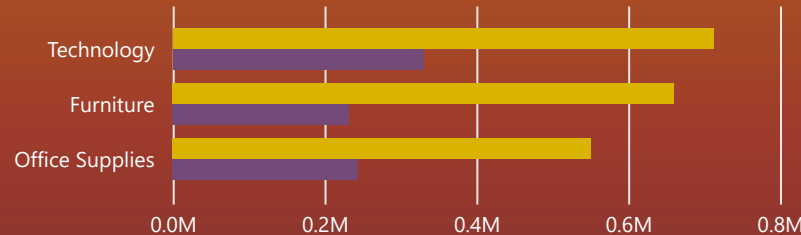


Sales Profit



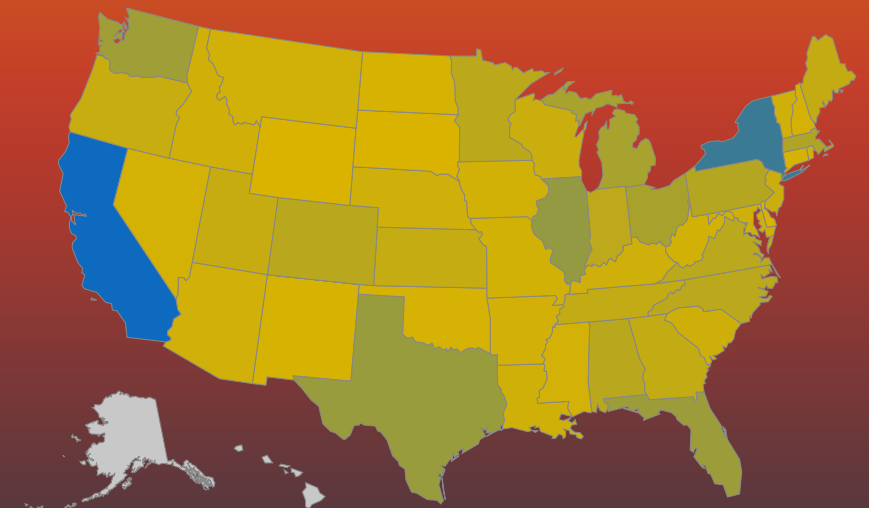
PRODUCT CATEGORY

Sales Profit



All

LOCATION



PRODUCT SUB-CATEGORY

Sales Profit

