

Super Store Sales Dashboard

Region

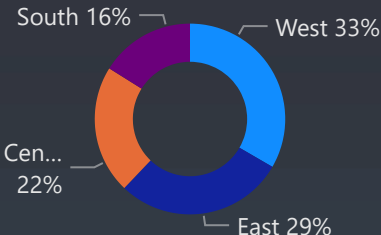
Central

East

South

West

Sales by Region



Sales

1.6M

Profit

175K

Orders

5901

Ship Days

4

Monthly Sales YOY

Year ● 2019 ● 2020

0.2M

0.1M

0.0M

January February March April May June July August September October November December

Sales by Ship Mode

Standard Class

0.42M

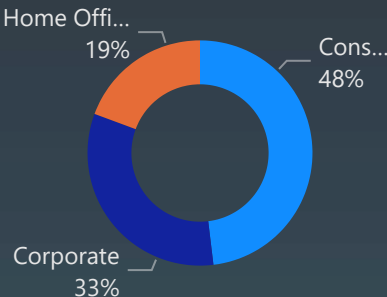
Second Class

0.15M

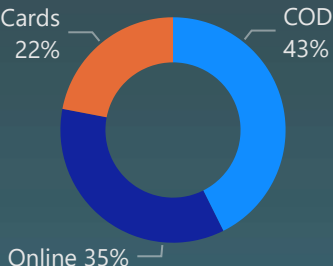
First Class

Same Day

Sales by Segment



Sales by Payment Mode



Monthly Profit YOY

Year ● 2019 ● 2020

20K

10K

0K

January February March April May June July August September October November December

Sales by Sub-Category

Phones

0.20M

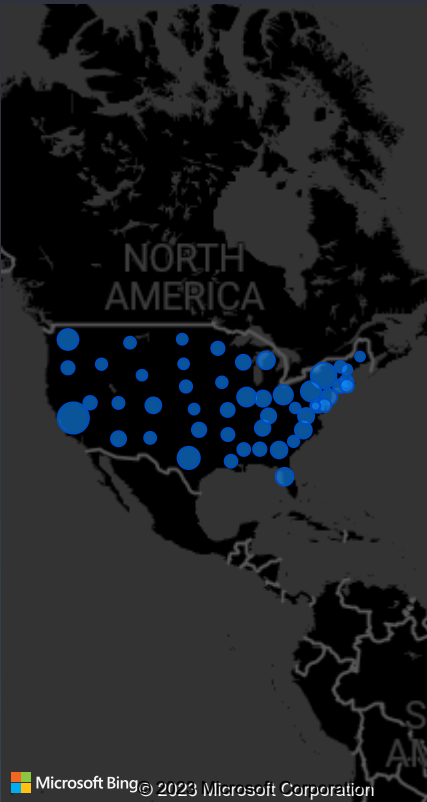
Chairs

0.18M

Binders

0.17M

Profit & Sales by State



Microsoft Bing © 2023 Microsoft Corporation

Sales by Category

Office Supplies

0.64M

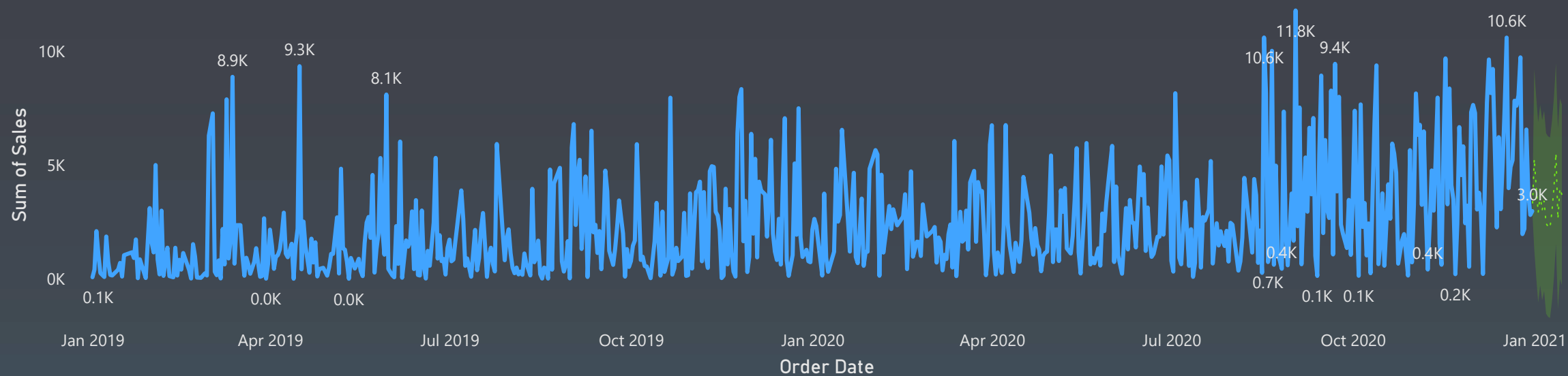
Technology

0.47M

Furniture

0.45M

Sum of Sales by Order Date



Sum of Sales by Order Date

