



01-06-2025

30-06-2025

Date



Overall



Vehicle Type



Revenue



Cancellation



Ratings



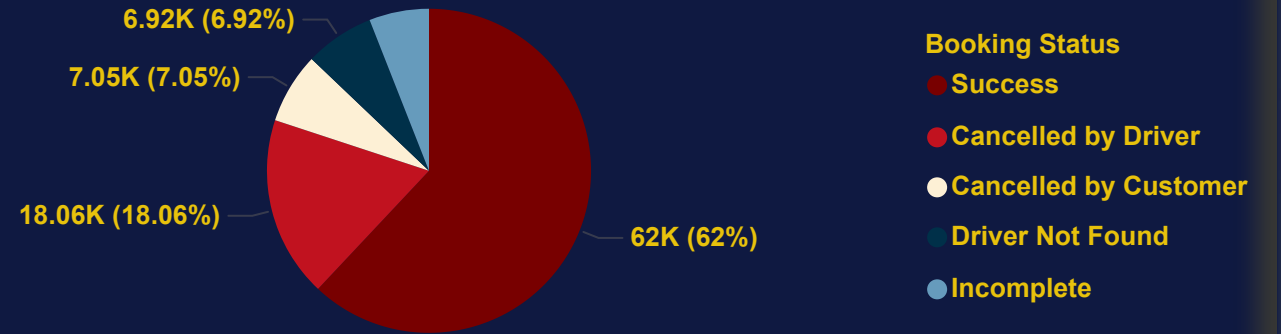
Total Bookings

1000000

Total Booking Value

36M

Booking Status Breakdown



Ride Value Over Time





Date

01-06-2025

30-06-2025



Overall



Vehicle Type



Revenue



Cancellation



Ratings

**Vehicle Images** **Vehicle Type** **Total Booking Value** **Success Booking Value** **Avg. Distance Travelled** **Total Distance Travelled**

Prime SUV

5.47M

5.24M

12.49

110.8K



Bike

5.50M

5.26M

12.67

114.5K



eBike

5.32M

5.09M

12.44

108.2K



Mini

5.46M

5.22M

12.57

112.1K



Auto

5.45M

5.20M

12.68

111.2K



Prime Sedan

5.47M

5.24M

12.52

111.8K



Prime Plus

5.40M

5.16M

12.55

110.1K



Date

01-06-2025

30-06-2025

Overall

Vehicle Type

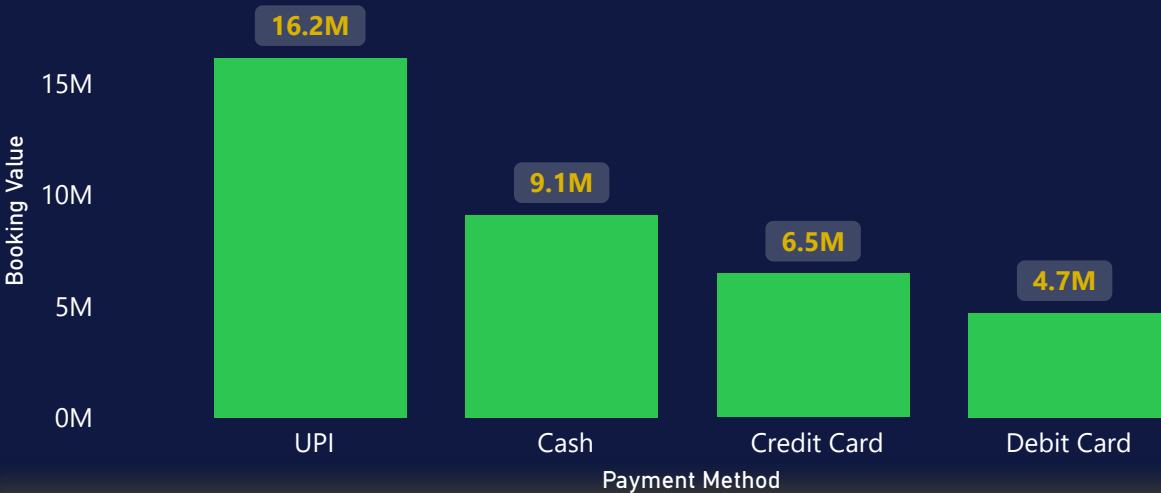
Revenue

Cancellation

Ratings



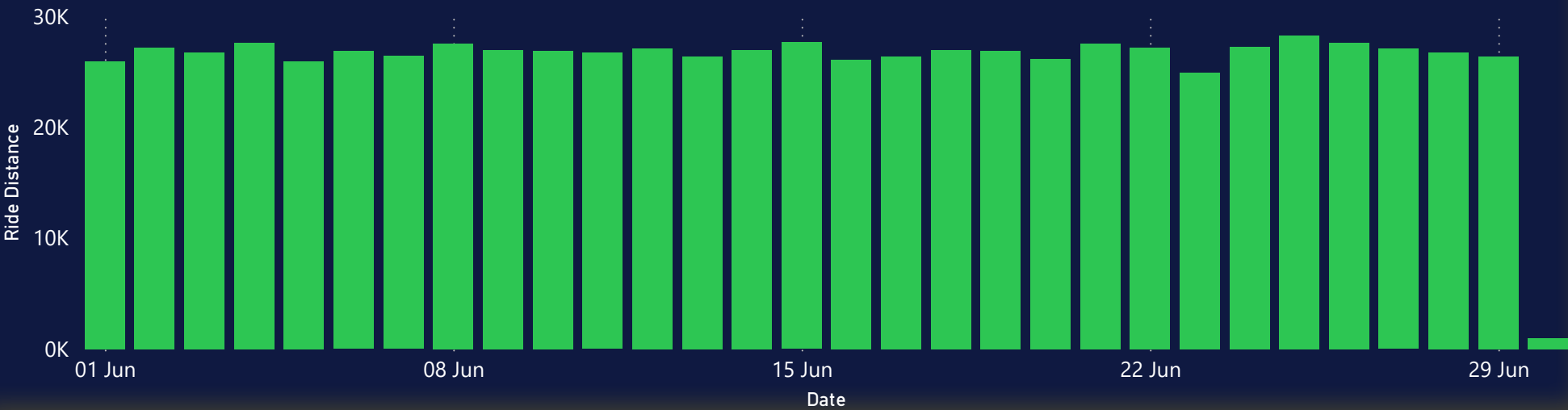
Booking Value by Payment Method



Top 5 Customers

Customer ID	Booking Value
CUST1138	12389
CUST1864	12157
CUST4309	13743
CUST5762	13240
CUST9230	14029
Total	65558

Revenue by Payment Method





01-06-2025

30-06-2025

Date



Overall



Vehical Type



Revenue



Cancellation



Ratings

Total Bookings

1000000

Succeeded Bookings

62004

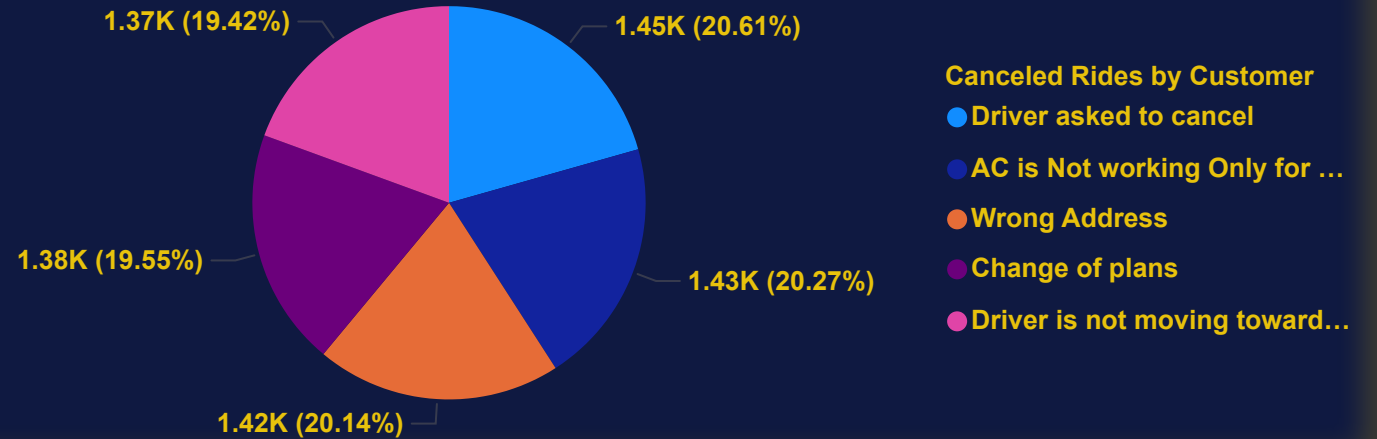
Canceled Bookings

25109

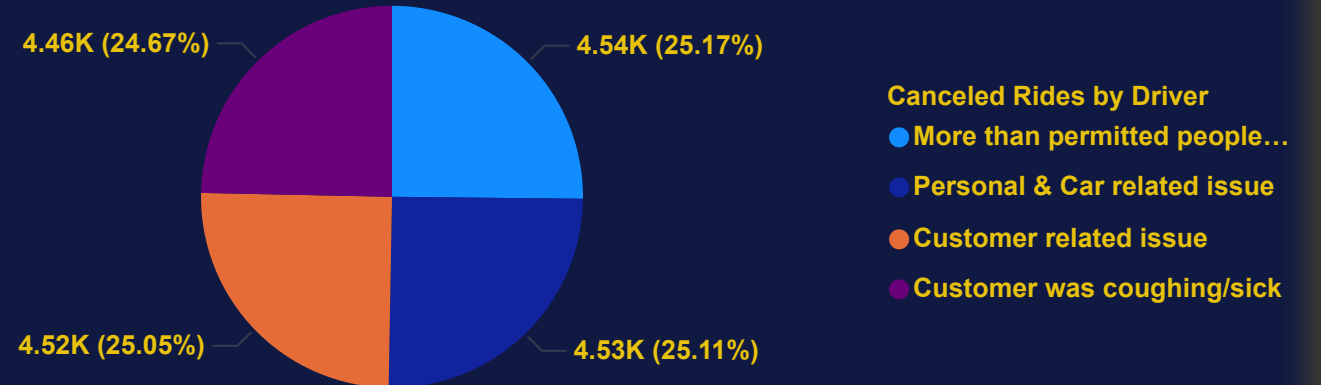
Cancellation Rate

25.11%

Cncelled Rides by Customers



Cncelled Rides by Drivers





Date

01-06-2025

30-06-2025



Overall



Vehicle Type



Revenue



Cancellation



Ratings

Driver Rating

Vehicle Type

Vehical Images

Driver Ratings

Auto



3.73

Bike



3.74

eBike



3.74

Mini



3.74

Prime Plus



3.73

Prime Sedan



3.74

Prime SUV



3.73

Customer Rating

Vehicle Type

Vehical Images

Customer Rating

Auto



3.99

Bike



3.99

eBike



4.01

Mini



4.01

Prime Plus



4.00

Prime Sedan



4.01

Prime SUV



4.01

