

Aa

Aa

Aa

Aa

Aa

Aa

Themes

Page view

Scale to fit

Mobile layout

Mobile

☐ Gridlines

☐ Snap to grid

☐ Lock objects

Page options

Filters

Bookmarks

Selection

Performance analyzer

Sync slicers

Show panes

Region, Segment, Category

Central

East

South

West

2.30M

Total Sales

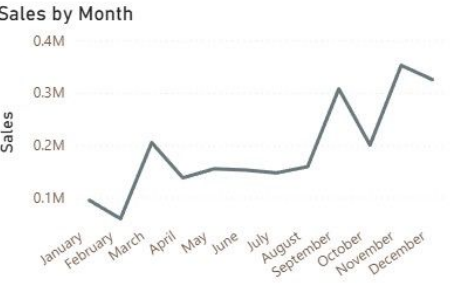
286.40K

Total Profit


0.16

Avg Discount

Sales by Month

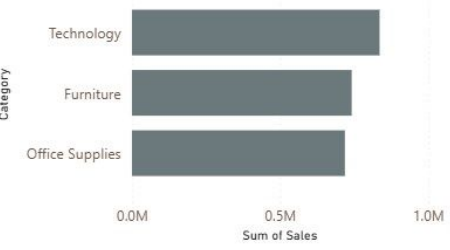


Sum of Sales by Product Name



Monthly Sales Trend

Sum of Sales by Category



Visualizations

Build visual

Search

Superstore_Cleaned

Values

Add data fields here

Drill through

Cross-report

Keep all filters

Add drill-through fields here

Page 1

Page 2

Page 3

Page 4

+

Page 1 of 4

82%



Sync

Show panes

Themes

☒ ☐ Maine

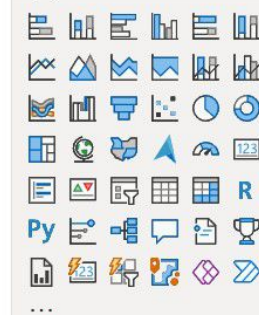
- Home Office

Region	Sum of Sales
West	0.73M
East	0.68M
Central	0.50M
South	0.39M

>>

Search

> Superstore_Cleaned



Values

Add data fields here

Drill through

Cross-report

☐ Off

Keep all filters

On ☒

Add drill-through fields here

Aa

Aa

Aa

Aa

Aa

Aa

Themes

Page view

Scale to fit

Mobile layout

Mobile

☐ Gridlines

☐ Snap to grid

☐ Lock objects

Page options

Filters

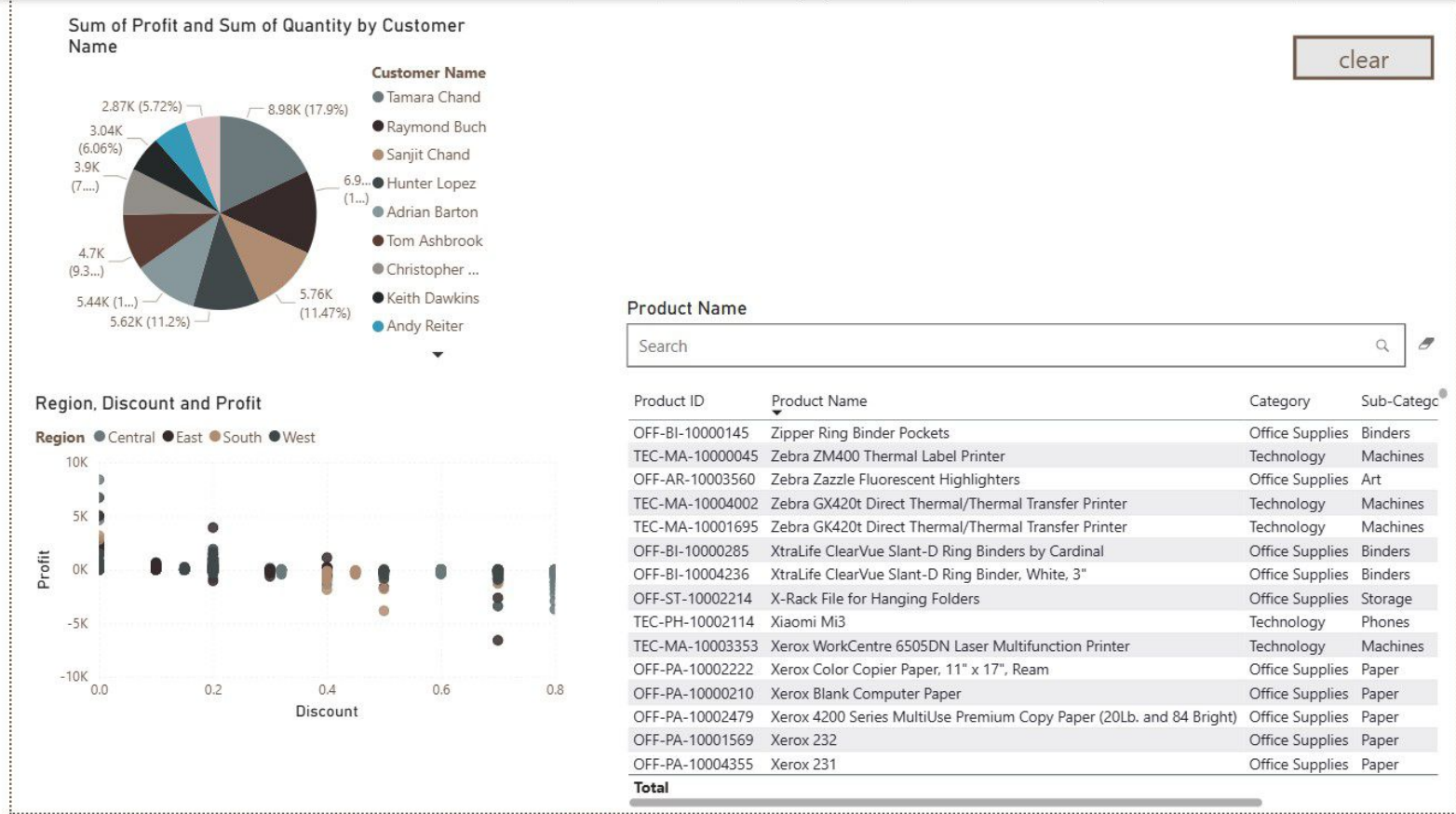
Bookmarks

Selection

Performance analyzer

Sync slicers

Show panes



Visualizations

Build visual

Search

Superstore_Cleaned

Values

Add data fields here

Drill through

Cross-report

Keep all filters

Profit

is (All)