



 [prakashapr](#) / [Python-Learning](#) Private

### Quick setup — if you've done this kind of thing before

 Set up in Desktop or **HTTPS** **SSH**  

Get started by [creating a new file](#) or [uploading an existing file](#). We recommend every repository include a [README](#), [LICENSE](#), and [.gitignore](#).

### ...or create a new repository on the command line

```
echo "# Python-Learning" >> README.md
git init
git add README.md
git commit -m "first commit"
git remote add origin https://github.com/prakashapr/Python-Learning.git
git push -u origin master
```



### ...or push an existing repository from the command line


```
git remote add origin https://github.com/prakashapr/Python-Learning.git
git push -u origin master
```



### ...or import code from another repository

You can initialize this repository with code from a Subversion, Mercurial, or TFS project.

[Import code](#)

 **ProTip!** Use the URL for this page when adding GitHub as a remote.