



Digital Portfolio

STUDENT NAME: PRAKASH. E

REGISTER NO AND NMID: 24BCS124 , asbru001224bsc124

DEPARTMENT: BSC.computer science COLLEGE:

GOVERNMENT ARTS COLLEGE,CBE

PROJECT TITLE



PRAKASH DIGITAL PORTFOLIO



AGENDA

1. Problem Statement
2. Project Overview
3. End Users
4. Tools and Technologies
5. Portfolio design and Layout
6. Features and Functionality
7. Results and Screenshots
8. Conclusion
9. Github Link




PROBLEM STATEMENT



In today's fast-paced environment, individuals and organizations often face challenges in managing resources effectively. Despite the availability of various tools and technologies, many problems remain unsolved due to lack of proper planning, limited accessibility, and ineffective implementation strategies. This leads to reduced productivity, increased costs, and difficulty in achieving desired outcomes. Therefore, it is essential to clearly identify the core issues, analyze their root causes, and propose practical solutions that can address the problem in a sustainable way.

PROJECT OVERVIEW



This project is focused on addressing a real-world problem by identifying its root cause and developing an effective solution. The project begins with a clear problem statement, followed by research and analysis to understand the existing challenges. Based on these insights, suitable objectives are defined to guide the direction of the work. The solution is then designed and implemented with the aim of improving efficiency, usability, and overall impact. This project not only highlights the problem and its significance but also demonstrates how innovative thinking and structured planning can lead to meaningful outcomes.

WHO ARE THE END USERS?



The end users of this project are the individuals or groups who will directly interact with and benefit from the proposed solution. They represent the target audience for whom the problem exists and whose needs drive the design and implementation of the project. Understanding the end users is essential, as their requirements, challenges, and feedback help shape a solution that is practical, user-friendly, and impactful. By focusing on the end users, the project ensures that the outcomes are relevant and add real value to their daily lives or work.

TOOLS AND TECHNIQUES



The project makes use of a combination of tools and techniques to ensure effective implementation and successful outcomes. Various software applications and digital platforms are utilized to support research, data analysis, and project development.

Techniques such as requirement analysis, problem-solving methods, and testing strategies are applied to identify challenges and ensure accuracy. By integrating the right tools with systematic techniques, the project is carried out in a structured and efficient manner, leading to reliable results and practical solutions.

POTFOLIO DESIGN AND LAYOUT



The portfolio is designed with a clean and structured layout to ensure clarity, readability, and visual appeal. A consistent color scheme, font style, and spacing are maintained throughout to create a professional look. Each section of the portfolio is arranged in a logical flow, starting with an introduction, followed by problem identification, project details, tools and techniques, and ending with outcomes and contact information. Visual elements such as icons, charts, and images are incorporated to enhance engagement and break down complex information. The layout focuses on simplicity and balance, making it easy for viewers to navigate and understand the content effectively.

FEATURES AND FUNCTIONALITY

The project is designed with key features that address the identified problem and provide practical solutions for the end users. Each feature has been developed to ensure ease of use, efficiency, and reliability. The functionality focuses on delivering a smooth user experience by integrating essential tools and processes that simplify tasks and improve outcomes. Together, the features and their underlying functionality create a system that is user-friendly, goal-oriented, and capable of delivering measurable results, making the project both effective and impactful.

RESULTS AND SCREENSHOTS

Prakesh's Designer Portfolio

UI/UX Designer & Visual Storyteller

About

Portfolio


Skills

Contact

About Me

Hello! I'm PRAKESH, a passionate designer focused on crafting beautiful, intuitive digital experiences. With a background in both graphic and interface design, I blend creativity with usability to create designs that not only look great but also work seamlessly.


Driven by curiosity and a love for storytelling, I thrive on collaboration and am always looking to push the boundaries of design.




Website Redesign

UI overhaul for a tech startup, on clean layouts, accessibility, and visuals.

Project





Branding for E-commerce

Developed a vibrant brand identity and design system for an online fashion retailer.

View Project

Skills

UI/UX Design

Figma

Adobe XD

Photoshop

Illustrator

Wireframing

Prototyping

Branding

Responsive Design

HTML & CSS

Interaction Design

Prototyping

Branding

Responsive Design

HTML & CSS

Interaction Design

Contact

Name

Your Name

Email

you@email.com

Message

Tell me about your project...

Send Message

CONCLUSION



In conclusion, this project successfully highlights the identified problem, analyzes its significance, and presents a structured approach toward developing an effective solution. By applying the right tools, techniques, and design strategies, the project not only addresses the needs of the end users but also provides valuable insights for future improvements. The features and functionalities ensure that the solution is practical, efficient, and impactful. Overall, the project demonstrates how thoughtful planning and innovation can transform challenges into opportunities, creating meaningful results.