

# Sales Dashboard

SALE TYPE

All

PAYMENT MODE

All

Top Quantity sold

38

Top UOM

Ft

Total Sales

31K

Total Profit

5516

Profit %

22%

Top Product Sales

6K

Top Category Sales

10K

Year

2021

2022

M...

Jan

Feb

Mar

Apr

May

Jun

Jul

Aug

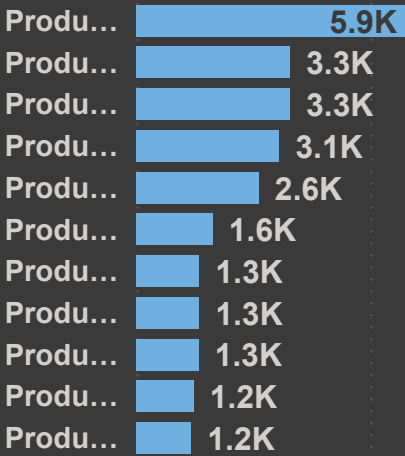
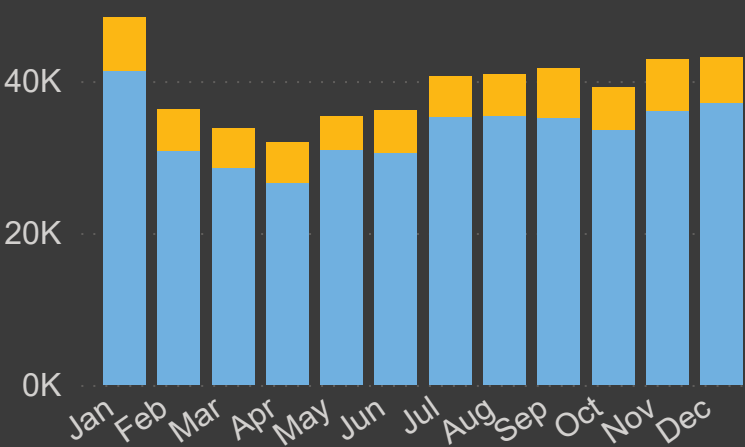
Sep

Oct

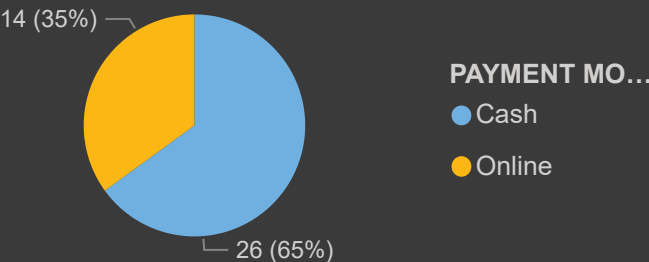
Nov

Dec

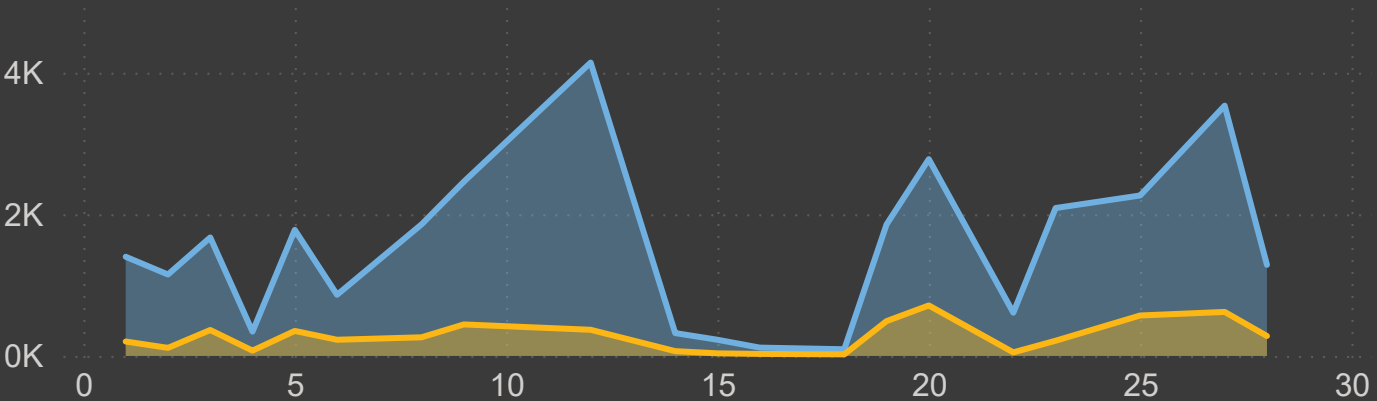
Sum of Total Selling value Profit



Count of PRODUCT ID by PAYMENT MODE



Sum of Total Selling value Profit



Category01

10.01K

Category02

8.42K

Category04

7.82K

Categor...

2.96K

Cat...

1.6...