

blinkit

India's Last Minute App

Filters

Outlet Location Type

All

Outlet Size

All

Item Type

All

Clear all

RESET

\$1.20M

TOTAL SALES



8523

NUMBER OF ITEMS



3.9

AVERAGE RATING



\$141

AVERAGE SALES



OUTLET ESTABLISHMENT




FAT CONTENT

Low Fat Regular

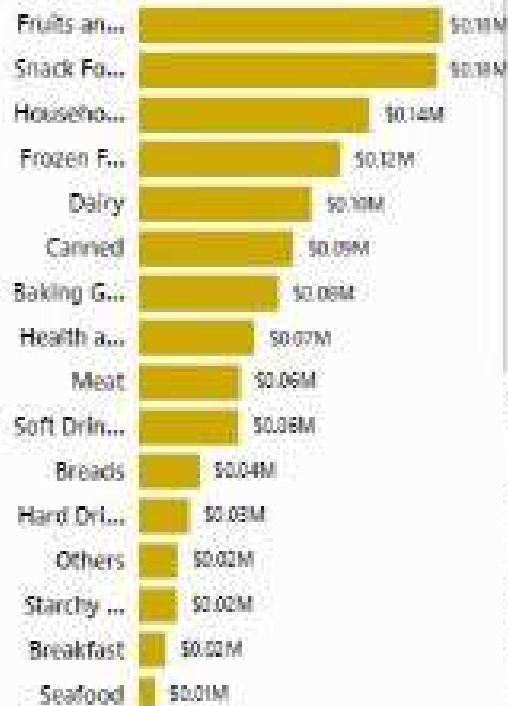


FAT BY OUTLET

Low Fat Regular



ITEM TYPE

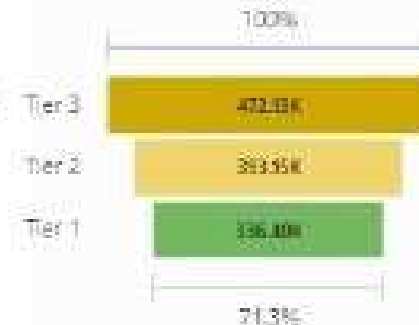


OUTLET SIZE

Medium Small High



OUTLET LOCATION



OUTLET TYPE

Outlet Type	Total Sales	Number Of Items	Average Sales	Average Rating	Visibility
Supermarket Type1	\$787.55K	5577	\$141	4	0.06
Grocery Store	\$161.94K	1983	\$143	4	0.10
Supermarket Type3	\$130.71K	525	\$143	4	0.06
Supermarket Type2	\$171.48K	128	\$142	4	0.06