

Chief Complaints

Fever Duration Day(S) +

S.N	Symptom	Duration	Unit	EntryDate	Checked By

History - F4 ^ x

Due Date Calculator ^ x

BMI

⤴
✕

Height

NEPAL EYE HOSPITAL
[15 MAR 2020 - 15 MAR 2021]

weight (KG)

● Healthy weight range


● Overweight range

● Underweight range

● Obese range

BMI

Date	Parameter	Value
------	-----------	-------


GCS
⤴ ✕

Best eye response

---Select---

✓

Best verbal response

---Select---

✓


Best motor response

---Select---

✓

/15 points

Date	Response	Value
------	----------	-------


APGAR

Activity (Muscle Tone)

---Select---

0 ?

Grimace (reflex irritability)

---Select---

✓

Appearance (Skin Color)

---Select---

✓


Respiration

---Select---

✓

points

Date	Response	Value
------	----------	-------

 Pediatric Early Warning Score (PEWS)

Behavior

---Select---

✓

Cardiovascular

---Select---

✓

Respiratory (Pediatric)

---Select---

✓

Quarter hourly nebulizers (every 15 mins)

---Select---

✓


Persistent vomiting following surgery

---Select---

✓

points

Date	Response	Value
------	----------	-------



Vital Signs- F3

⌵
✕

SpO2

%

✓

PulseRate

Per.Min

✓

Resp.Rate

Per.Min

✓

Temp.

°F


✓

BP

mmHg

✓

Date	Vital	Value	C.by
------	-------	-------	------



Head Circumference (Z-Score)

Input :

Sex

☐ Female
 ☒ Male

Age

mo

Head circumference

cm

Results :

Z-score


Percentile

Decimal Precision

+

Head Circumference for Age Percentile Interpretation

Percentile <2:Microcephaly
Percentile >=2 and <98:Normal head circumference
Percentile >=98:Macrocephaly



Height For Weight Z-score

Input :

Sex

☒ Female ☐ Male

Height

cm

Weight


kg

Results :

Z-score

Percentile

Decimal Precision



Height For Age Z-score

^ x

Input :

Sex

☒ Female☐ Male

Age:

mo

Height

cm


Results :

Z-score

Percentile

Decimal Precision

+ -



Weight For Age Z-score

Input :

Sex

☒ Female ☐ Male

Age:


Weight


Results :

Z-score


Percentile






Decimal Precision





Early Warning Score (EWS)



Systolic BP	<input type="text" value="---Select---"/>	
Heart rate	<input type="text" value="---Select---"/>	
Respiratory rate	<input type="text" value="---Select---"/>	
Temperature	<input type="text" value="---Select---"/>	
AVPU Score	<input type="text" value="---Select---"/>	

Points

Examination (S)- F2 ^ x

Examination	Observation	Remarks	Report	Checked By	
-------------	-------------	---------	--------	------------	--

In/Out - F3	Labs - F4	Prog - F5	Notes - F6	
-------------	-----------	-----------	------------	--

 Diagnosis - F6 Listed + ^ ×

S.N.	Disease	Date	Checked By	
------	---------	------	------------	--

 Follow Up Date ^ x

Ad: 2020/04/06 Bs: ২০৭৬/১২/২৪