

Employee Count

1413

Attrition Count

229

Attrition Rate

16.2%

Average Age

37

Average Salary

6.5K

Average Age at Company

7.0

Attrition by Gender

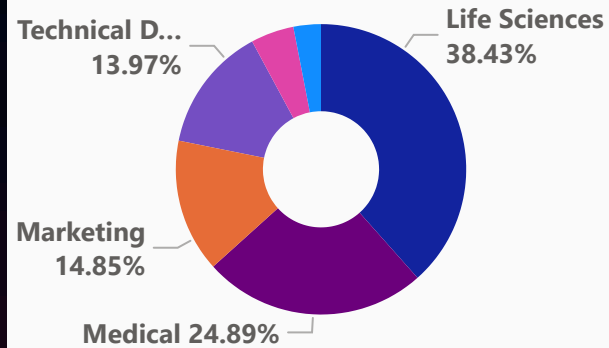
Male

145

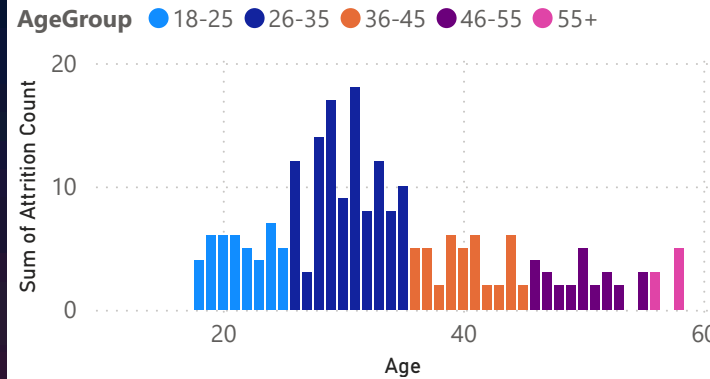
Female

84

Attrition by Education



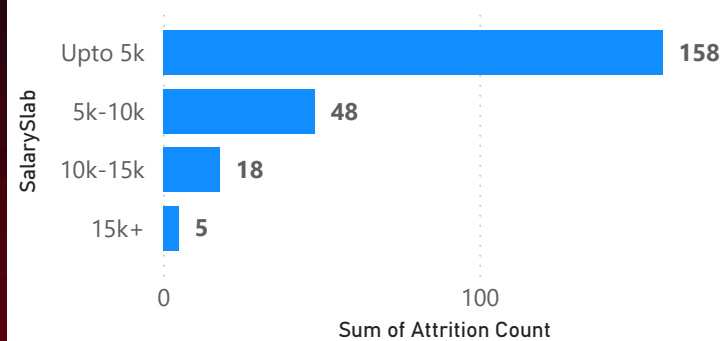
Attrition by Age



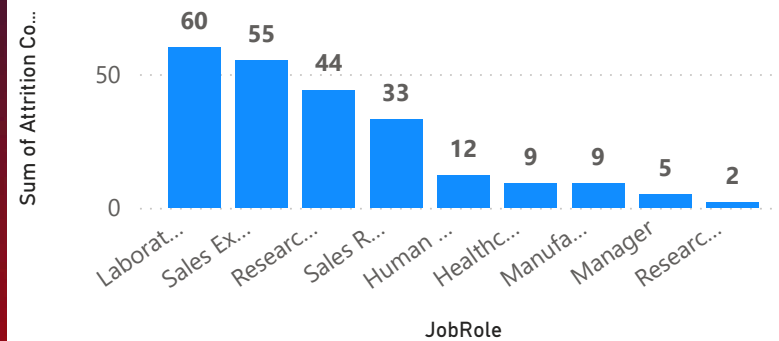
Attrition Feedback

JobRole	1	2	3	4	Total
Laboratory Technician	18	8	21	13	60
Sales Executive	16	9	18	12	55
Research Scientist	11	10	14	9	44
Sales Representative	7	10	9	7	33
Human Resources	5	2	3	2	12
Healthcare Representative	2	2	1	4	9
Manufacturing Director	2	2	3	2	9
Manager	1	2	1	1	5
Total	62	46	71	50	229

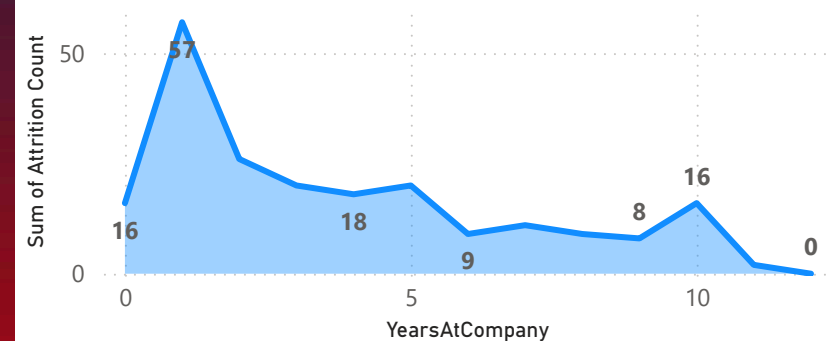
Attrition by Salary



Attrition by Job Role



Attrition by Time at Company



HR ANALYTICS DASHBOARD

Department

Human Resources

Research & Development

Sales

FURNISHING STATUS	
Furnished	Unfurnished
Semi-Furnished	

Furnished

<p>Unfurnished</p>

Semi-Furnished

BHK

1	3	5
2	4	6

1

3

5

2

4

6

FLOOR

☐

1

☐

1 out of 1

☐

1 out of 10

☐

1 out of 11

☐

1 out of 12

1 out of 1

1 out of 10

1 out of 11

1 out of 12

Rent Range

1200 3500000

1200

3500000



Point Of Contact		
Contact Agent	Contact Builder	Contact Owner

Contact Agent

Contact Builder

Contact Owner

BATHROOM

1	2	3	4	5	6	7	10
---	---	---	---	---	---	---	----

1

2

3

4

5

6

7

10

Tenant		
Bachelors	Bachelors/Family	Family

Bachelors

Bachelors/Family

Family

Overview Dashboard

House Rent Dataset

Listing Count

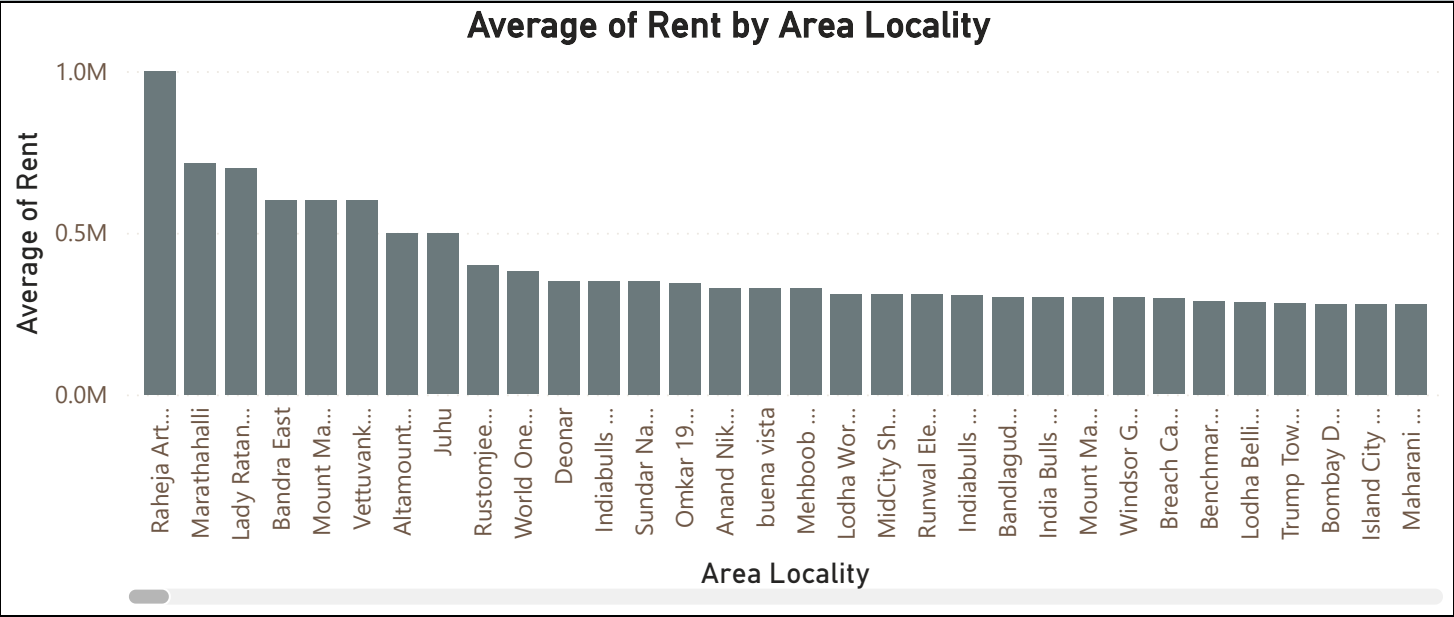
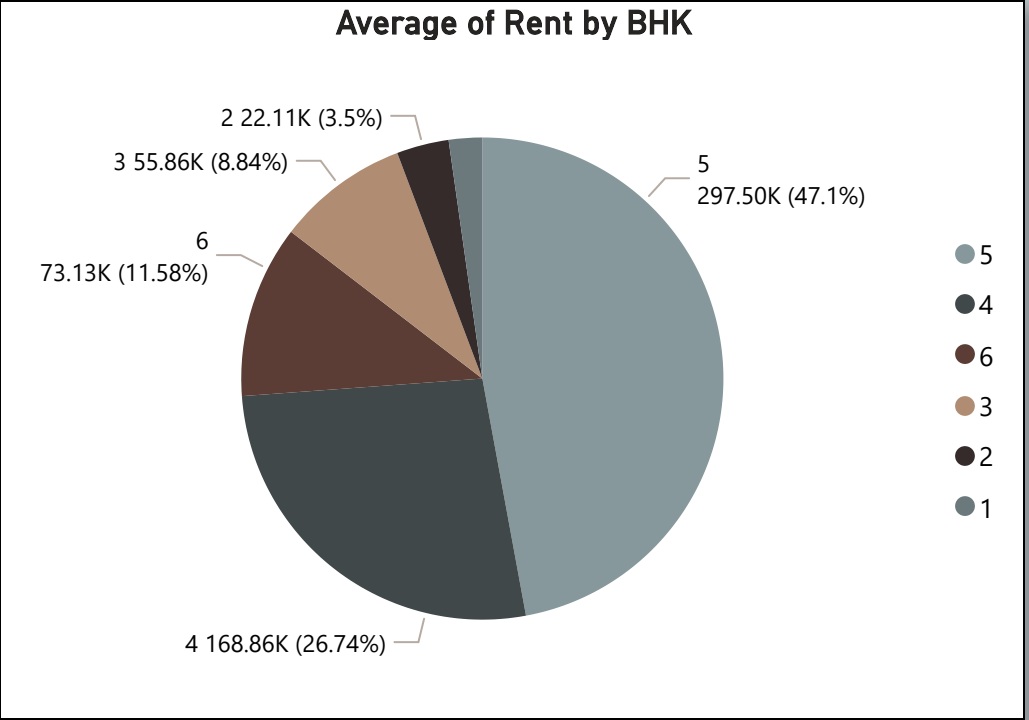
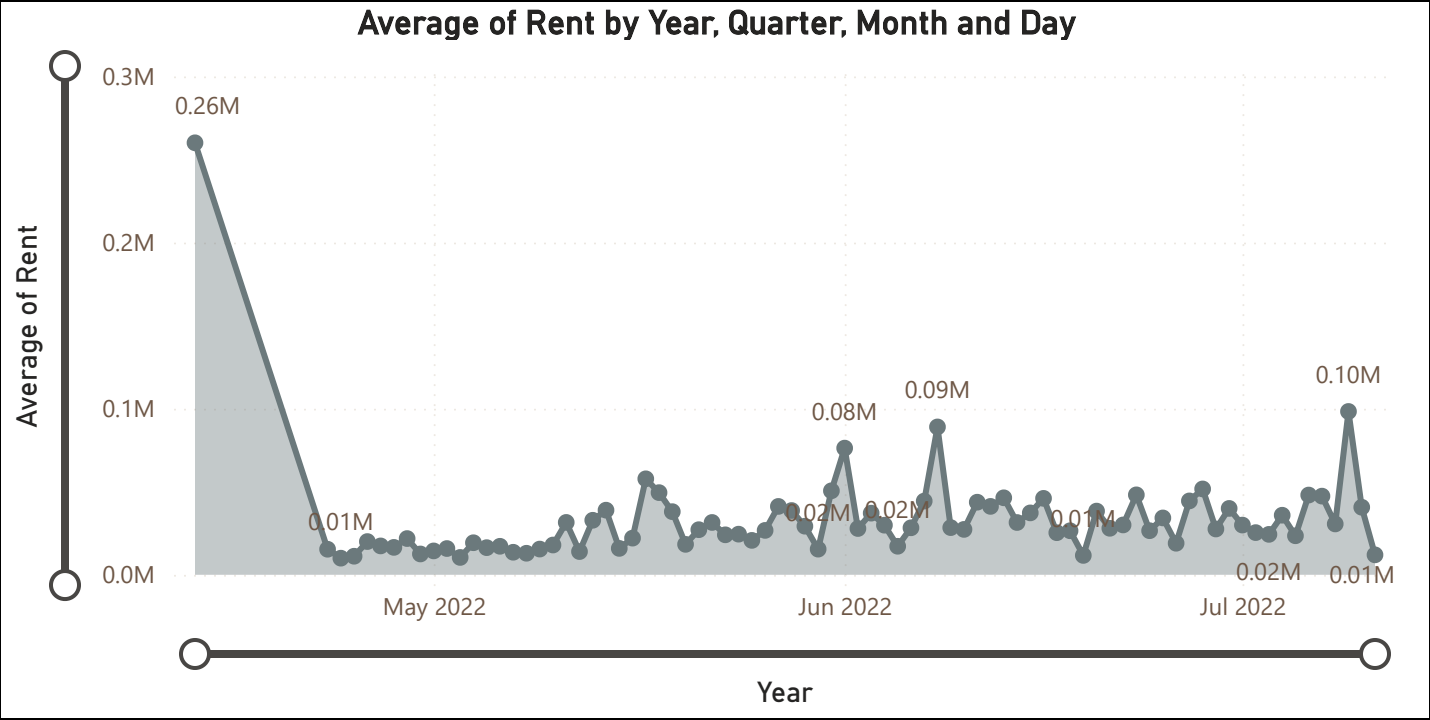
4.746K

4.746K

Average Rent

34.99K

34.99K



Citywise Rent Dynamics

City		
Bangalore	Delhi	Kolkata
Chennai	Hyderabad	Mumbai