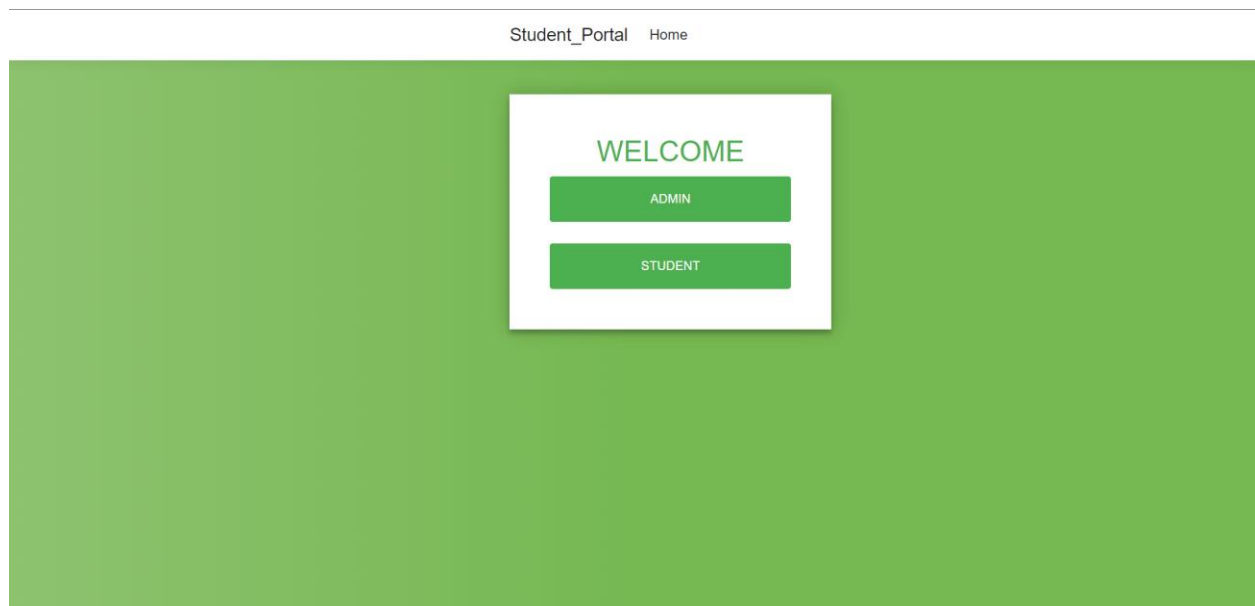


STUDENT PORTAL

Opening page:



Short Summary:

A student can click on the student button and view the student database.

An admin can click on the admin button and has the permission to modify the databases as per the requirement. In order for an admin to login he would have to go through authorization and enter his/her login id and password.

Student Login:

Student_Portal Home

STUDENT DETAILS

NAME	CLASS	PHONE	EMAIL	ID	ADDRESS
Pranav mulay	4	1237890222	pran@gmail.com	1	delhi
Rahul seth	8	1234567890	rahul@gmail.com	2	gurgaon
mogambo happy	2	1234555555	mogs@gmail.com	5	chennai
girish	10	123	pqr@gh	6	delhi
ben	11	456456	ben@gmail.com	34	assam

SEARCH:

Search a student:

Student_Portal Home

STUDENT DETAILS

NAME	CLASS	PHONE	EMAIL	ID	ADDRESS
Pranav mulay	4	1237890222	pran@gmail.com	1	delhi
Rahul seth	8	1234567890	rahul@gmail.com	2	gurgaon
mogambo happy	2	1234555555	mogs@gmail.com	5	chennai
girish	10	123	pqr@gh	6	delhi
ben	11	456456	ben@gmail.com	34	assam

SEARCH:

STUDENT DETAILS

NAME	CLASS	PHONE	EMAIL	ID	ADDRESS
Pranav mulay	4	1237890222	pran@gmail.com	1	delhi

SEARCH:

COLUMN NAME

SEARCH

Submit

ORIGINAL TABLE

Admin Login:

Authorization:

Student_Portal Home

Successful Authorization:

Student_Portal Home

Welcome: pranav

Student Side:

[Student_Portal](#) [Home](#)

STUDENT DETAILS

NAME	CLASS	PHONE	EMAIL	ID	ADDRESS	DATE OF CREATION
Pranav mulay	4	1237890222	pran@gmail.com	1	delhi	19-09-2023 12:49:22
Rahul seth	8	1234567890	rahul@gmail.com	2	gurgaon	19-09-2023 12:49:22
mogambo happy	2	1234555555	mogs@gmail.com	5	chennai	19-09-2023 12:49:22
girish	10	123	pqr@gh	6	delhi	22-09-2023 13:16:55
ben	11	456456	ben@gmail.com	34	assam	24-09-2023 15:09:16

[EDIT TABLE](#)

[SEE ORG TABLE](#)

SEARCH:

[Submit](#)

Edit Student Database:

[Student_Portal](#) [Home](#)

SELECT ACTION

DELETE	NAME	CLASS	PHONE	EMAIL	ID	ADDRESS	DATE OF CREATION	ACTION
	Pranav mulay	4	1237890222	pran@gmail.com	1	delhi	19-09-2023 12:49:22	EDIT
	Rahul seth	8	1234567890	rahul@gmail.com	2	gurgaon	19-09-2023 12:49:22	EDIT
	mogambo happy	2	1234555555	mogs@gmail.com	5	chennai	19-09-2023 12:49:22	EDIT
	girish	10	123	pqr@gh	6	delhi	22-09-2023 13:16:55	EDIT
	ben	11	456456	ben@gmail.com	34	assam	24-09-2023 15:09:16	EDIT

[ADD](#)

1. Add New Student:

Student_Portal Home

STUDENT DETAILS

NAME

CLASS

PHONE

EMAIL

0

ADDRESS

SUBMIT

Student_Portal Home

STUDENT DETAILS

Dhoni

11

5678765431

dhoni.2011.six@gmail.com

94

ranchi

SUBMIT

Student_Portal Home

STUDENT DETAILS

NAME	CLASS	PHONE	EMAIL	ID	ADDRESS	DATE OF CREATION
Pranav mulay	4	1237890222	pran@gmail.com	1	delhi	19-09-2023 12:49:22
Rahul seth	8	1234567890	rahul@gmail.com	2	gurgaon	19-09-2023 12:49:22
mogambo happy	2	1234555555	mogs@gmail.com	5	chennai	19-09-2023 12:49:22
girish	10	123	pqr@gh	6	delhi	22-09-2023 13:16:55
ben	11	456456	ben@gmail.com	34	assam	24-09-2023 15:09:16
Dhoni	11	5678765431	dhoni.2011.six@gmail.com	94	ranchi	26-09-2023 15:07:22

[EDIT TABLE](#) [SEE ORIG TABLE](#)

SEARCH:

[Submit](#)

2.Edit Existing Entry:

Student_Portal Home

EDIT DETAILS

M.S Dhoni

11

5678765431

jharkhand

dhoni.2011.six@gmail.com

SUBMIT

Student_Portal Home

STUDENT DETAILS

NAME	CLASS	PHONE	EMAIL	ID	ADDRESS	DATE OF CREATION
Pranav mulay	4	1237890222	pran@gmail.com	1	delhi	19-09-2023 12:49:22
Rahul seth	8	1234567890	rahul@gmail.com	2	gurgaon	19-09-2023 12:49:22
mogambo happy	2	1234555555	mogs@gmail.com	5	chennai	19-09-2023 12:49:22
girish	10	123	pqr@gh	6	delhi	22-09-2023 13:16:55
ben	11	456456	ben@gmail.com	34	assam	24-09-2023 15:09:16
M.S Dhoni	11	5678765431	dhoni.2011.six@gmail.com	94	jharkhand	26-09-2023 15:07:22

EDIT TABLE

SEE ORG TABLE

SEARCH:

COLUMN NAME

SEARCH

Submit

Address and name have been changed of previously added entry.

3. Delete Entry:

Student_Portal Home

SELECT ACTION

DELETE	NAME	CLASS	PHONE	EMAIL	ID	ADDRESS	DATE OF CREATION	ACTION
	Pranav mulay	4	1237890222	pran@gmail.com	1	delhi	19-09-2023 12:49:22	EDIT
	Rahul seth	8	1234567890	rahul@gmail.com	2	gurgaon	19-09-2023 12:49:22	EDIT
	mogambo happy	2	1234555555	mogs@gmail.com	5	chennai	19-09-2023 12:49:22	EDIT
	girish	10	123	pqr@gh	6	delhi	22-09-2023 13:16:55	EDIT
	ben	11	456456	ben@gmail.com	34	assam	24-09-2023 15:09:16	EDIT
	M.S Dhoni	11	5678765431	dhoni.2011.six@gmail.com	94	jharkhand	26-09-2023 15:07:22	EDIT

[ADD](#)

2nd last row is deleted.

Student_Portal Home

STUDENT DETAILS

NAME	CLASS	PHONE	EMAIL	ID	ADDRESS	DATE OF CREATION
Pranav mulay	4	1237890222	pran@gmail.com	1	delhi	19-09-2023 12:49:22
Rahul seth	8	1234567890	rahul@gmail.com	2	gurgaon	19-09-2023 12:49:22
mogambo happy	2	1234555555	mogs@gmail.com	5	chennai	19-09-2023 12:49:22
girish	10	123	pqr@gh	6	delhi	22-09-2023 13:16:55
M.S Dhoni	11	5678765431	dhoni.2011.six@gmail.com	94	jharkhand	26-09-2023 15:07:22

[EDIT TABLE](#) [SEE ORG TABLE](#)

SEARCH:

[Submit](#)

Admin Side:

Student_Portal Home

ADMIN DETAILS

LOGIN ID	PASSWORD
bumrah	bumrah
pranav	pranav

[EDIT TABLE](#) [SEE ORG TABLE](#)

[Submit](#)

Edit Admin Database:

Student_Portal Home

ADMIN DETAILS

DELETE	NAME	CLASS	ACTION
✖	bumrah	bumrah	EDIT
✖	pranav	pranav	EDIT

[ADD](#)

1. Add New Admin:

Student_Portal Home

NEW ADMIN

Student_Portal Home

NEW ADMIN

Student_Portal Home

ADMIN DETAILS

LOGIN ID	PASSWORD
bumrah	bumrah
pranav	pranav
virat	virat

2. Edit Existing Entry:

Student_Portal Home

DETAILS

virat kohli

virat kohli

SUBMIT

Student_Portal Home

ADMIN DETAILS

LOGIN ID	PASSWORD
bumrah	bumrah
pranav	pranav
virat kohli	virat kohli

EDIT TABLE

SEE ORG TABLE

COLUMN NAME

SEARCH

Submit

<https://localhost:7240/stud/editadmin>

Login id and password have been changed of previously added entry.

3. Delete Entry:

Student_Portal Home

ADMIN DETAILS

DELETE	NAME	CLASS	ACTION
	bumrah	bumrah	EDIT
	pranav	pranav	EDIT
	virat kohli	virat kohli	EDIT

[ADD](#)

Last row is deleted.

Student_Portal Home

ADMIN DETAILS

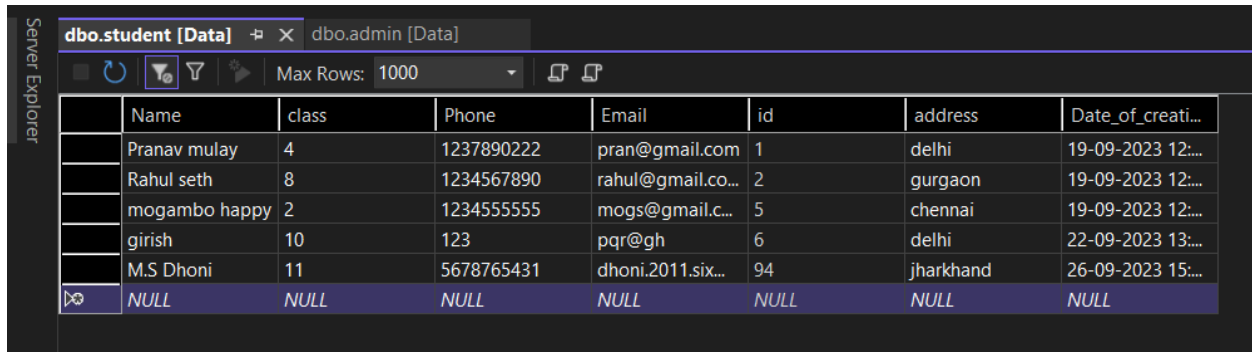
LOGIN ID	PASSWORD
bumrah	bumrah
pranav	pranav

[EDIT TABLE](#) [SEE ORG TABLE](#)

[Submit](#)

Backend:

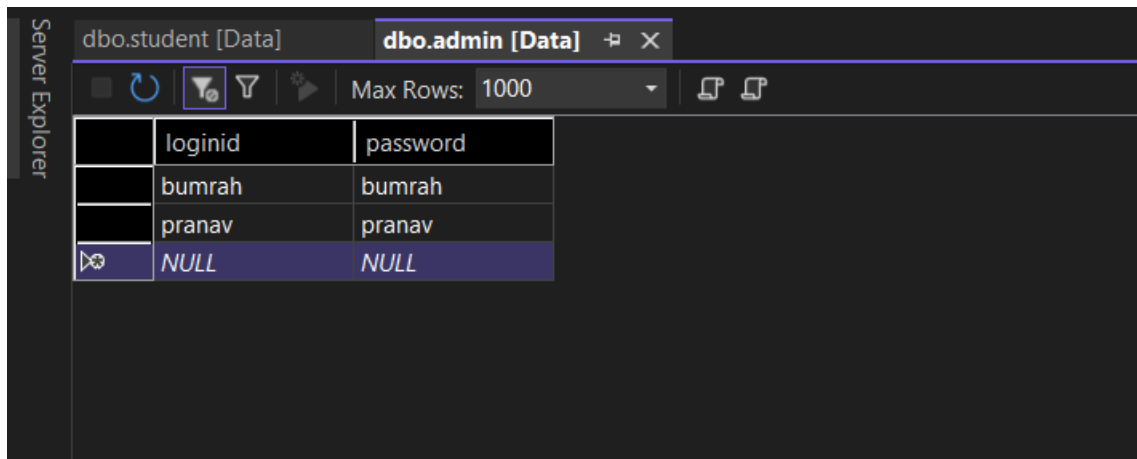
Student Database:



The screenshot shows the SQL Server Enterprise Manager interface. The 'Server Explorer' pane on the left is visible. The main pane displays the 'dbo.student' table data. The table has 8 columns: Name, class, Phone, Email, id, address, and Date_of_creati... (truncated). The data is as follows:

	Name	class	Phone	Email	id	address	Date_of_creati...
	Pranav mulay	4	1237890222	pran@gmail.com	1	delhi	19-09-2023 12:...
	Rahul seth	8	1234567890	rahul@gmail.co...	2	gurgaon	19-09-2023 12:...
	mogambo happy	2	1234555555	mogs@gmail.c...	5	chennai	19-09-2023 12:...
	girish	10	123	pqr@gh	6	delhi	22-09-2023 13:...
	M.S Dhoni	11	5678765431	dhoni.2011.six...	94	jharkhand	26-09-2023 15:...
	NULL	NULL	NULL	NULL	NULL	NULL	NULL

Admin Database:



The screenshot shows the SQL Server Enterprise Manager interface. The 'Server Explorer' pane on the left is visible. The main pane displays the 'dbo.admin' table data. The table has 2 columns: loginid and password. The data is as follows:

	loginid	password
	bumrah	bumrah
	pranav	pranav
	NULL	NULL