

Superstore Report

State

- ☐ Alabama
- ☐ Arizona
- ☐ Arkansas
- ☐ California
- ☐ Colorado
- ☐ Connecticut
- ☐ Delaware
- ☐ District of ...
- ☐ Florida
- ☐ Georgia
- ☐ Idaho
- ☐ Illinois
- ☐ Indiana
- ☐ Iowa
- ☐ Kansas
- ☐ Kentucky
- ☐ Louisiana
- ☐ Maine
- ☐ Maryland
- ☐ Massachus...
- ☐ Michigan
- ☐ Minnesota

286.40K

Profit

2.30M

Sales

38K

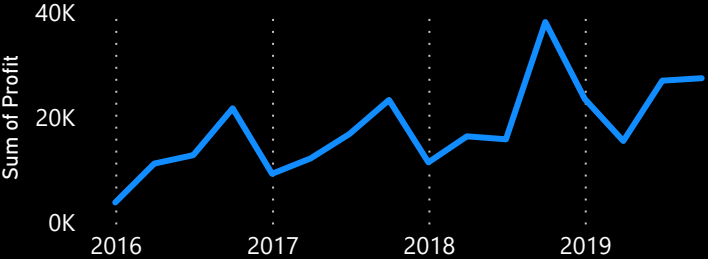
Quantity

1.56K

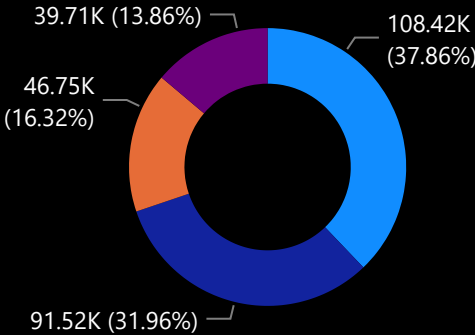
Discount

Sub-Category	Central	East	South	West	Total
Accessories	185.58	218.63	213.13	236.90	216.00
Appliances	191.72	271.36	241.05	222.35	230.77
Art	32.74	32.88	32.83	36.86	34.09
Binders	155.54	121.59	150.54	118.83	133.57
Bookcases	483.06	625.99	389.29	450.09	503.86
Chairs	553.42	572.99	513.38	491.72	532.34
Copiers	2,328.75	2,661.00	1,328.57	1,990.00	2,198.97
Envelopes	78.61	59.12	61.93	61.49	64.87
Fasteners	14.11	13.46	17.38	12.82	13.94
Furnishings	74.42	102.71	104.91	98.92	95.82
Labels	32.29	24.36	36.28	43.84	34.35
Machines	1,276.19	1,786.68	2,993.89	1,088.33	1,645.58
Paper	54.49	53.37	64.01	59.25	57.28
Phones	362.05	369.96	416.51	356.31	371.26
Storage	218.73	295.94	279.45	265.18	264.61
Supplies	263.06	192.20	286.90	262.70	245.68
Tables	543.78	489.26	861.16	730.65	648.80
Total	215.78	238.35	241.82	226.51	229.87

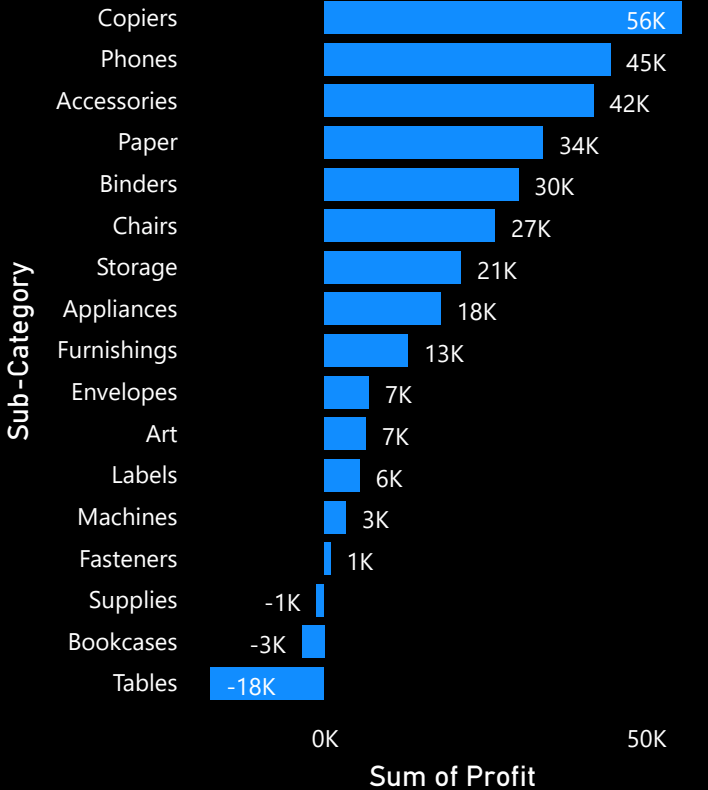
Profit by Year and Quarter



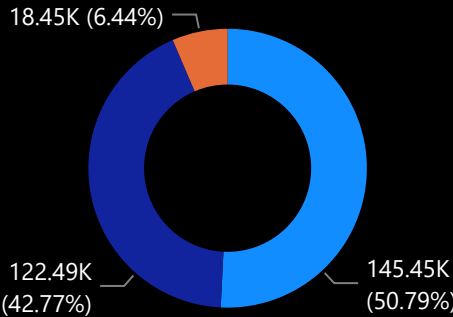
Profit by Region



Profit by Sub-Category



Profit by Category



Sales by Segment

