

CROP PRODUCTION ANALYSIS DASHBOARD



CROP PRODUCTION ANALYSIS

[Get Started](#)[Page 1](#)[Area Analysis](#)[Production...](#)

Year

All

State

All

District

All

Total Production

0.14T

Avrage Production

0.58M

Area

2.95bn

Seasonal Production

100%

Whole Year

134.42bn

Kharif

4.03bn

Rabi

2.05bn

Winter

0.43bn

Summer

0.17bn

Autumn

0.06bn

0%

Total Production Over Years



Sum of Area and Production

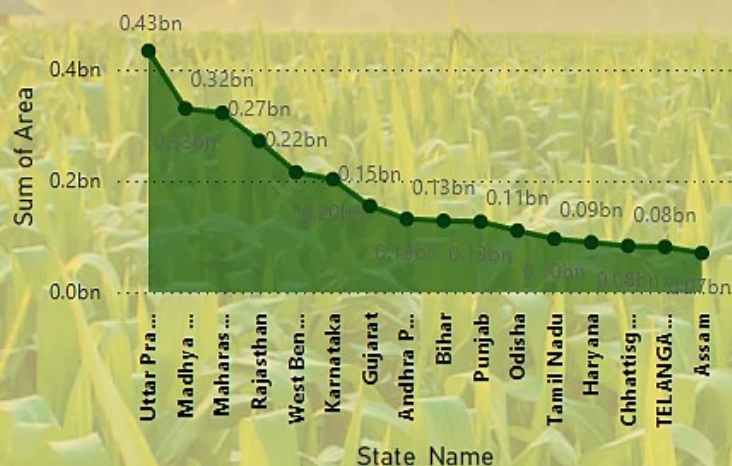
● Sum of Area ● Sum of Production



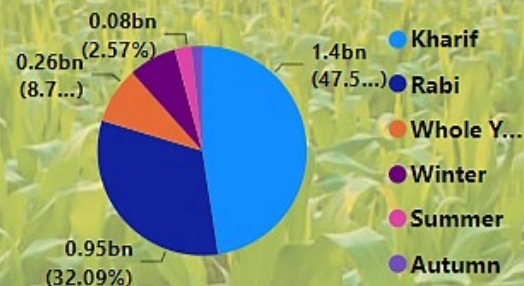
AREA WISE ANALYSIS

[Get Started](#)
[Page 1](#)
[Area Analysis](#)
[Production...](#)

Area Coverage by State



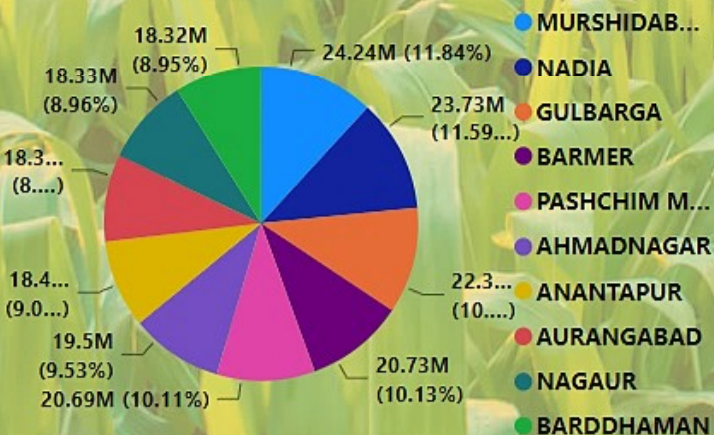
Sum of Area by Season



Breakdown of Area and Production by State

State_Name	Sum of Area	Sum of Production
ANDAMAN AND NICOBAR	3,37,896.07	71,82,23,239.99
Andhra Pradesh	13,15,45,844.00	17,32,45,90,296.00
Arunachal Pradesh	43,64,346.00	68,23,912.60
Assam	7,03,78,758.00	2,11,17,51,759.00
Bihar	12,82,72,031.00	36,64,83,596.66
Chandigarh	12,522.00	63,956.50
Chhattisgarh	8,30,39,664.00	10,09,51,908.01
Dadra and Nagar Haveli	3,96,515.00	18,47,871.00
Goa	12,05,680.50	50,57,55,757.58
Gujarat	15,49,44,024.00	52,42,91,337.00
Haryana	8,95,97,306.00	38,12,73,890.00
Himachal Pradesh	1,00,03,878.00	1,78,05,168.60
JAMMU AND KASHMIR	92,64,623.00	1,32,91,015.70
Jharkhand	93,91,046.23	1,07,77,741.75
Karnataka	20,29,10,123.00	86,34,29,811.68
Kerala	3,19,08,073.33	97,88,00,45,375.70
Madhya Pradesh	32,98,13,136.00	44,88,40,738.66
Maharashtra	32,22,06,237.00	1,26,36,40,606.20
Manipur	20,07,264.00	52,30,917.00
Meghalaya	40,35,028.00	1,21,12,496.00
Mizoram	9,93,735.17	16,61,539.83
Nagaland	60,70,974.00	1,27,65,950.00
Odisha	11,05,33,616.00	16,09,04,070.10
Puducherry	5,48,742.00	38,47,24,502.00
Punjab	12,67,25,586.00	58,63,85,001.00
Rajasthan	27,20,24,905.00	28,13,20,270.50
Total	2,95,37,86,189.17	1,41,17,61,16,767.39


Top 10 Districts by Area



Crops by Area for Cultivation



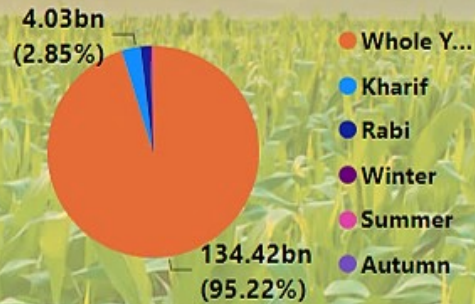
PRODUCTION ANALYSIS

[Get Started](#)[Page 1](#)[Area Analysis](#)[Production...](#)

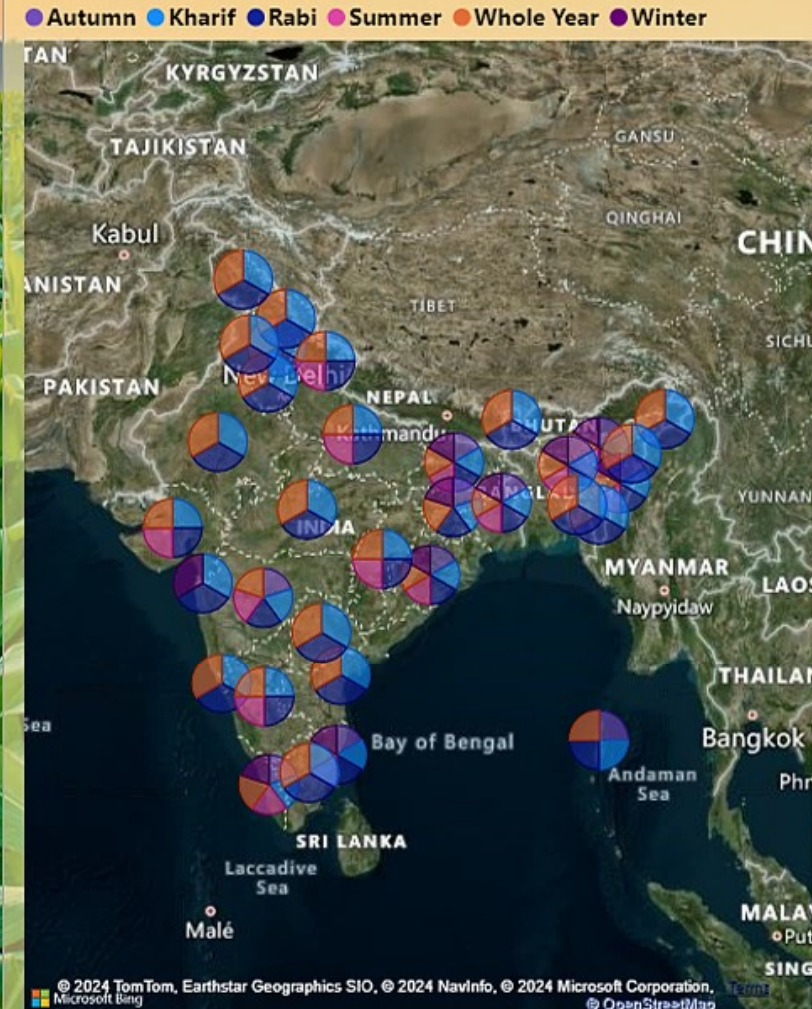
Top 10 State by Production



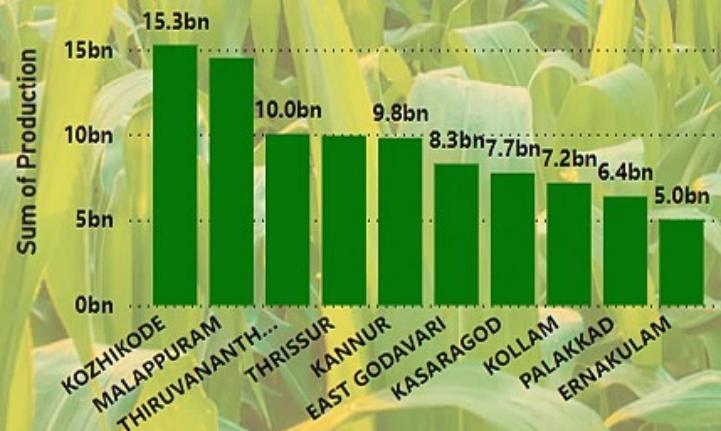
Sum of Production by Season



Geographical Distribution of Production



Top 10 District by Production



Crop wise Production

