

Credit Card Transaction Report

Q4

Q3

Q2

Q1

Weeks

All

Amount

46M

Revenue

57M

Total Interest

8.0M

Count

667K

F

M

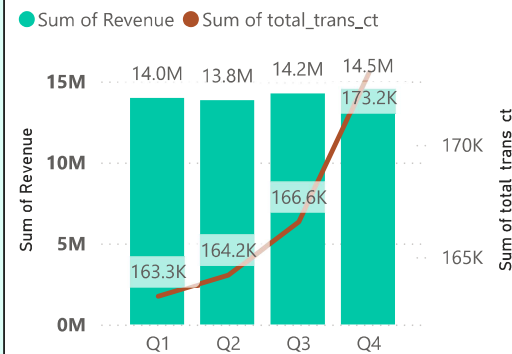
Low

Med

High

card_category	Sum of Revenue	Sum of total_trans_amt	Sum of interest_earned
Blue	47188612	37840749	66,14,172.62
Gold	2533682	2091362	3,84,755.16
Platinum	1135608	953314	1,61,629.05
Silver	5659109	4647596	8,21,922.98
Total	56517011	45533021	79,82,479.81

OTR Revenue And Total Trans Count



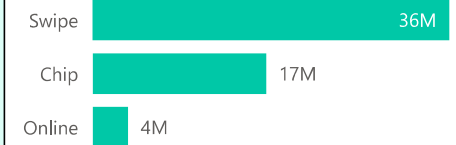
Gold

Silver

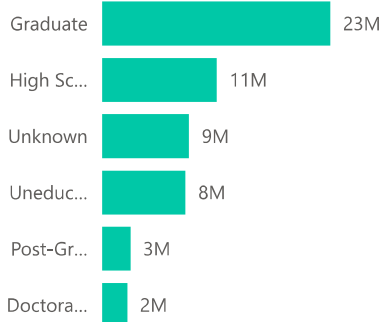
Blue

Platin...

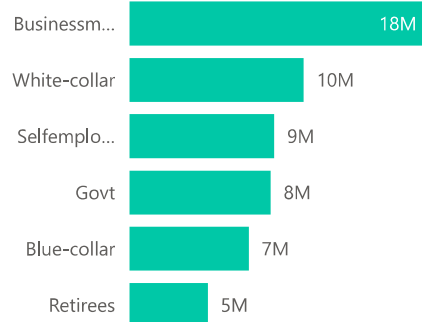
Revenue by Use Chip



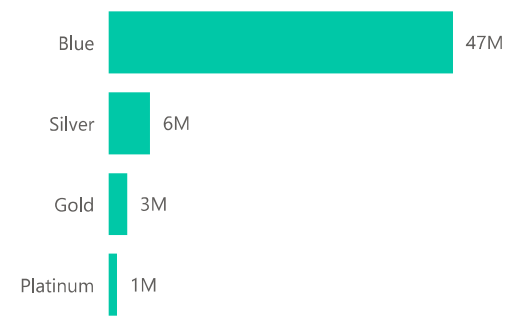
Revenue by Education level



Revenue by Customer Job



Revenue by Card Category



Revenue by Expenditure type

