



Overall



Vehicle Type



Revenue



Cancellation



Ratings

DATE

01-07-2024



31-07-2024



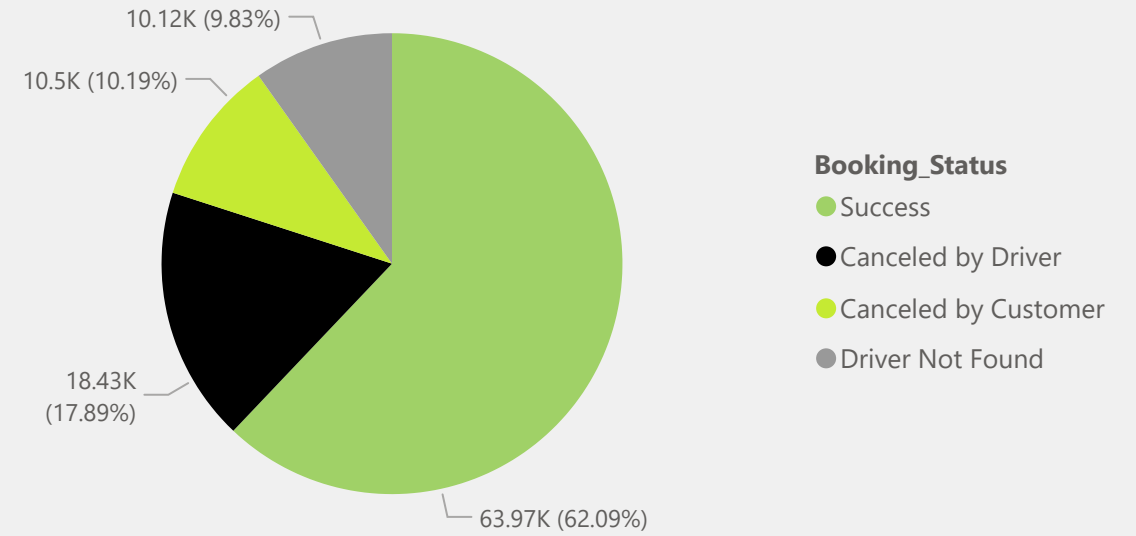
Total Bookings

103.02K

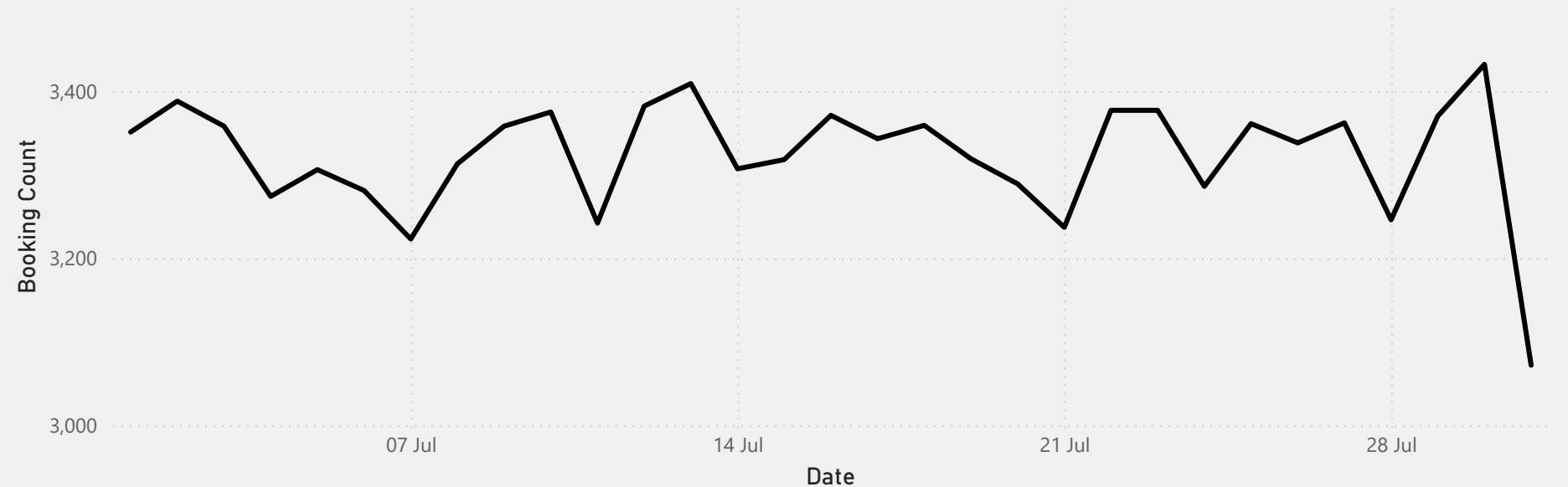
Total Bookings

35M

. Booking Status Breakdown



Ride Volume Over Time





Overall



Vehicle Type



Revenue



Cancellation



Ratings

01-07-2024



31-07-2024



Vehicle Type	Total Booking Value	Success Booking Value	Avg. Distance Travelled	Total Distance Travelled
 Prime Sedan	8.3M	5.2M	25.0	234.5K
 Prime SUV	7.9M	4.9M	24.9	223.8K
 Prime Plus	8.1M	5.0M	25.0	227.2K
 Mini	8.0M	4.9M	25.0	225.7K
 Auto	8.1M	5.1M	10.0	92.0K
 Bike	8.0M	5.0M	24.9	227.7K
 E-Bike	8.2M	5.1M	25.1	230.8K



Overall



Vehicle Type



Revenue

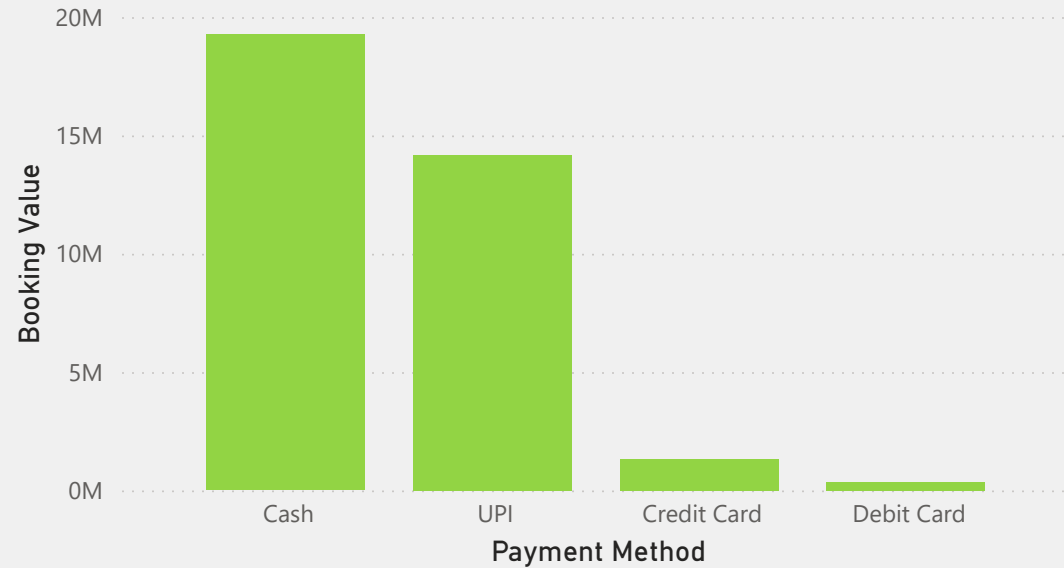


Cancellation



Ratings

Revenue by Payment Method



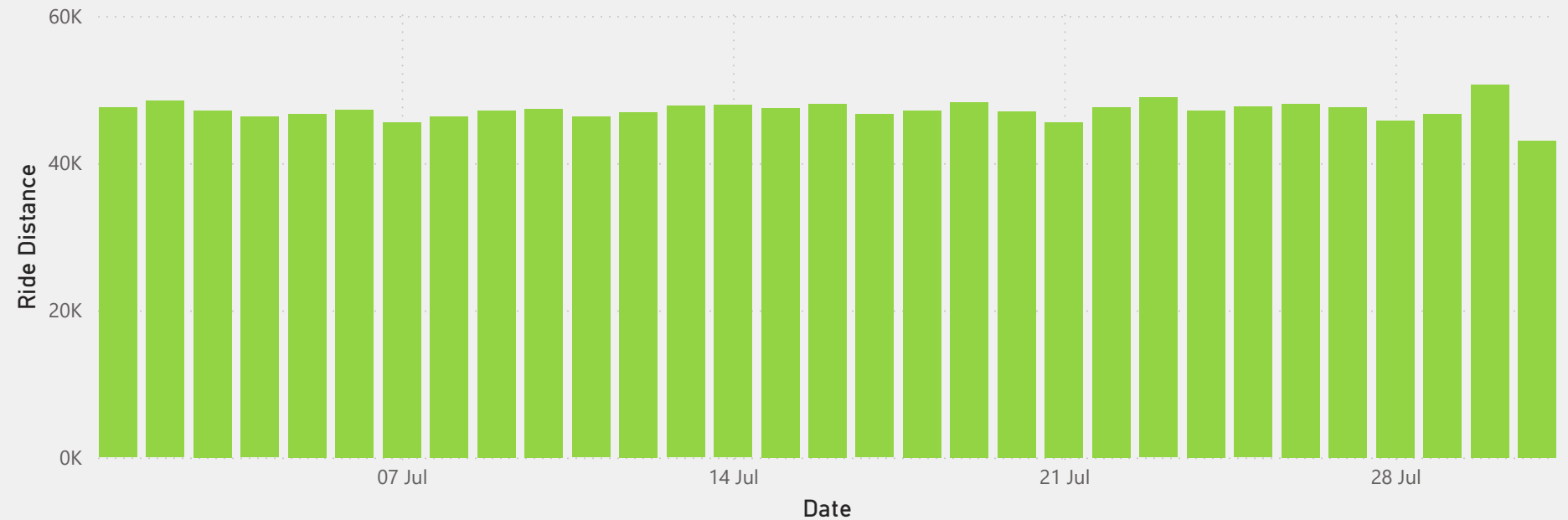
DATE

01-07-2024

31-07-2024

Customer_ID	Sum of Booking_Value
CID308763	6281
CID353074	6110
CID734557	6177
CID785112	8025
CID836942	6019
Total	32612

Revenue by Payment Method





Overall



Vehicle Type



Revenue



Cancellation



Ratings

DATE

01-07-2024



31-07-2024



Total Bookings

103.02K

Succeeded Bookings

63.97K

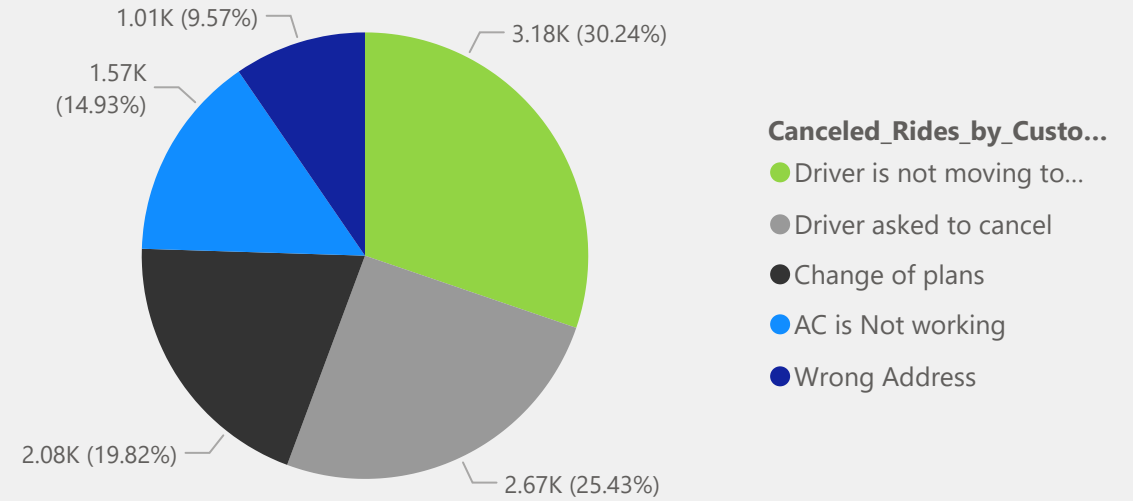
Cancelled Bookings

29K

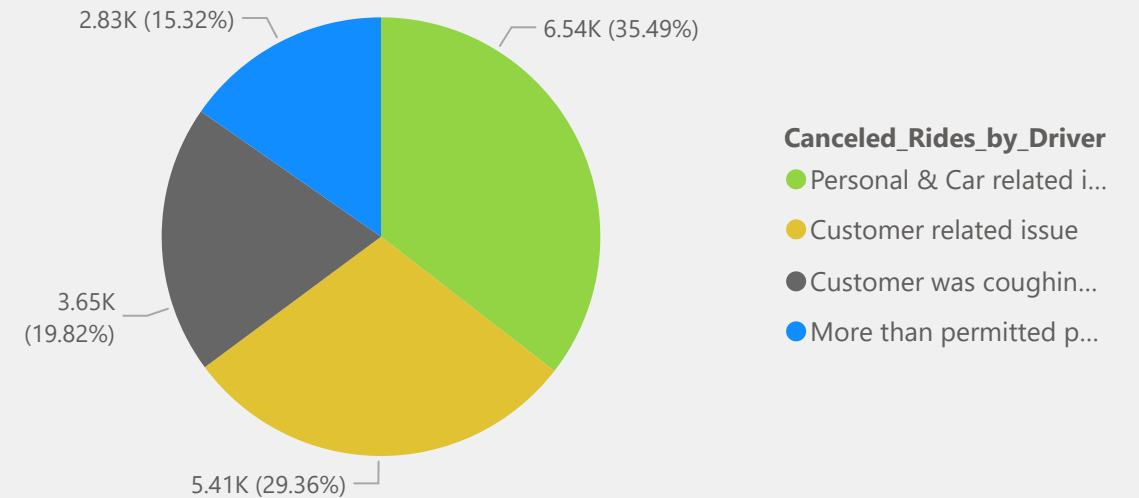
Cancellation Rate

28.08%

Cancelled Ride by Customer



Cancelled Ride by Customer





Overall



Vehicle Type



Revenue









Cancellation










Ratings

Driver Rating

 Prime Sedan	 Prime SUV	 Prime Plus	 Mini	 Auto	 Bike	 E-Bike
3.99	4.01	4.00	3.99	4.00	3.98	4.01

Customer Rating

 Prime Sedan	 Prime SUV	 Prime Plus	 Mini	 Auto	 Bike	 E-Bike
4.00	4.00	4.01	4.00	4.00	3.99	3.99