
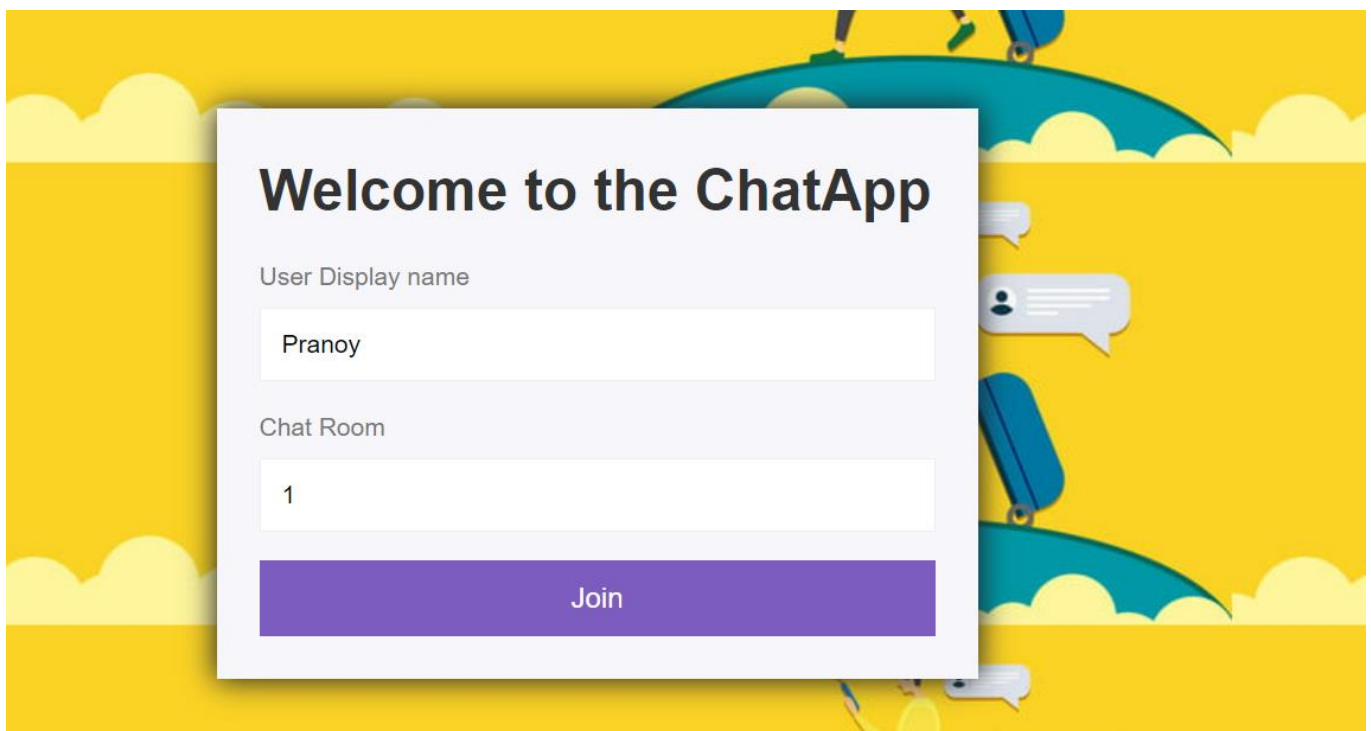
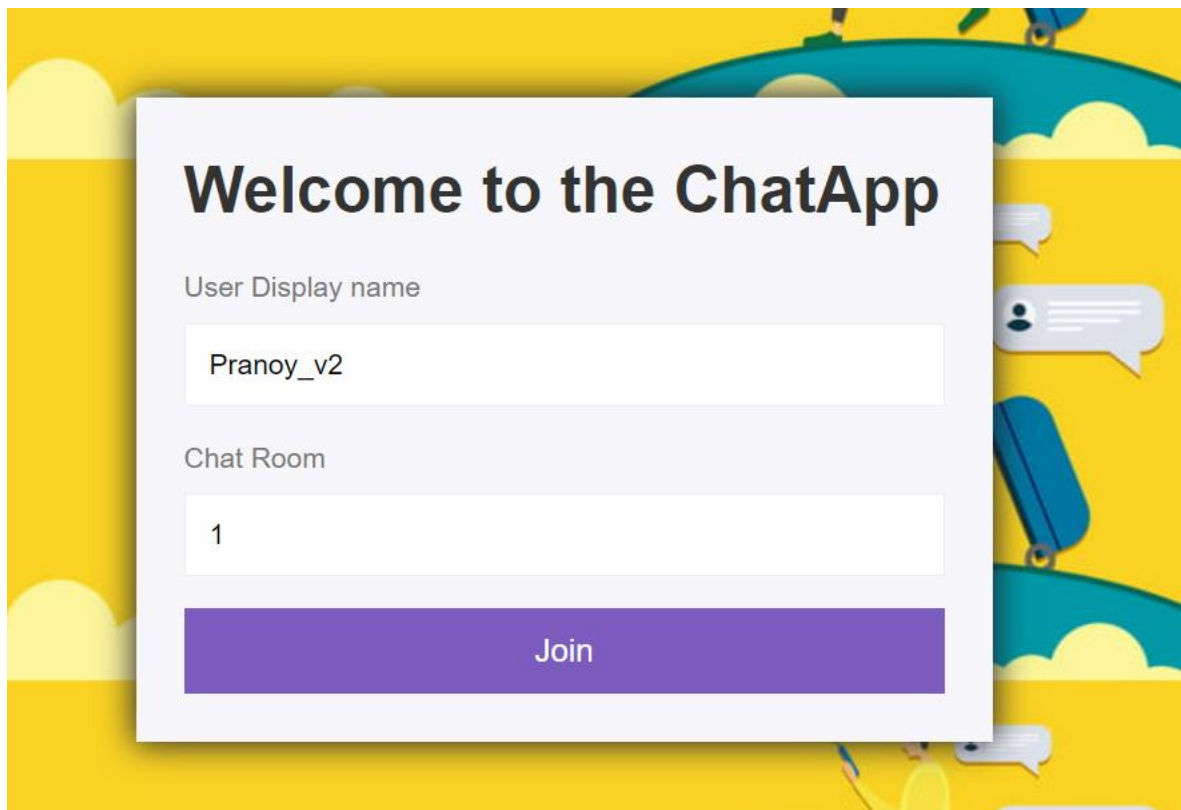


A user can either create a new chat room with a unique name or join an existing room (by just specifying an already existing name)....using this UI

Creating a new chat room as an initial user:



Now, another user wants to join this room:

A white modal form titled "Welcome to the ChatApp" is centered on a yellow background with a cartoon illustration of a globe and speech bubbles. The form contains two input fields: "User Display name" with the text "Pranoy_v2" and "Chat Room" with the text "1". Below these fields is a large purple button labeled "Join".

Welcome to the ChatApp

User Display name

Chat Room

Join

2nd user's UI:

1

Users

Pranoy
Pranoy_v2

Admin 12:49 pm

Welcome fellow human!

1st user's UI:

1

Users

Pranoy
Pranoy_v2

Admin 12:48 pm

Welcome fellow human!

Admin 12:49 pm

Another fellow human - Pranoy_v2 has joined!

Messaging Experience:

1

Users

Pranoy
Pranoy_v2

Admin 12:48 pm

Welcome fellow human!

Admin 12:49 pm

Another fellow human - Pranoy_v2 has joined!

Pranoy 12:52 pm

Heyo !!

1

Users

Pranoy
Pranoy_v2

Admin 12:49 pm

Welcome fellow human!

Pranoy 12:52 pm

Heyo !!

Pranoy_v2 12:53 pm

Hello !!

1

Users

Pranoy
Pranoy_v2

Admin 12:48 pm

Welcome fellow human!

Admin 12:49 pm

Another fellow human - Pranoy_v2 has joined!

Pranoy 12:52 pm

Heyo !!

Pranoy_v2 12:53 pm

Hello !!