



# SALES DASHBOARD

SUPERMARKET SHOP

Overview

Product

Payment

**FINSIGHT  
SOLUTIONS**



YEAR

- ☐ 2021  
☐ 2022

TOTAL SALES

401K



TOTAL PROFIT

69K



PROFIT %

21%



TOP  
PRODUCT  
132 Ft  
23K



TOP  
CATEGORY  
95K



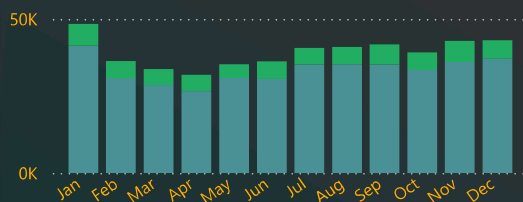
MONTH

- ☐ Jan  
☐ Feb  
☐ Mar  
☐ Apr  
☐ May  
☐ Jun  
☐ Jul  
☐ Aug  
☐ Sep  
☐ Oct

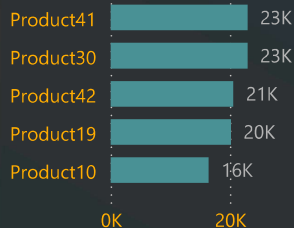


MONTHLY

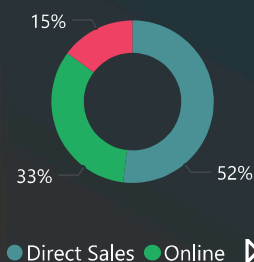
● Total Selling Value ● Profit



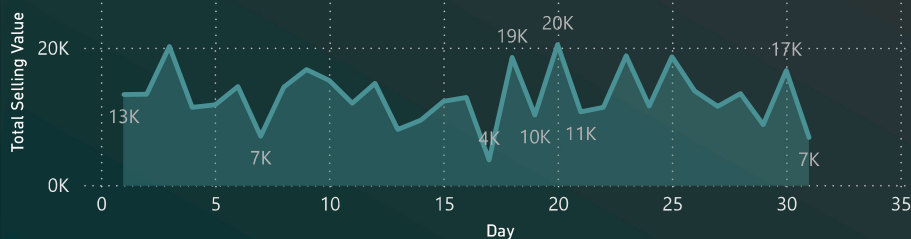
PRODUCT



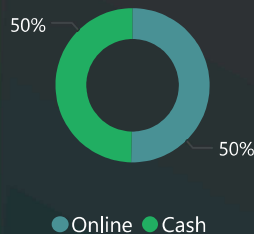
SALES TYPE



DAILY



PAYMENT MODE



CATEGORY

