

# Welcome Everyone

# Online Banking

# System

Learn how online banking system works.

# Discuss About

What is DFD?

How it interacts between customer and system ?


Data flow diagram of online banking system?

# What is Data Flow Diagram (DFD)?


A Data Flow Diagram (DFD) is a graphical representation of how data moves through a system or process.



**Administrator**



**System**



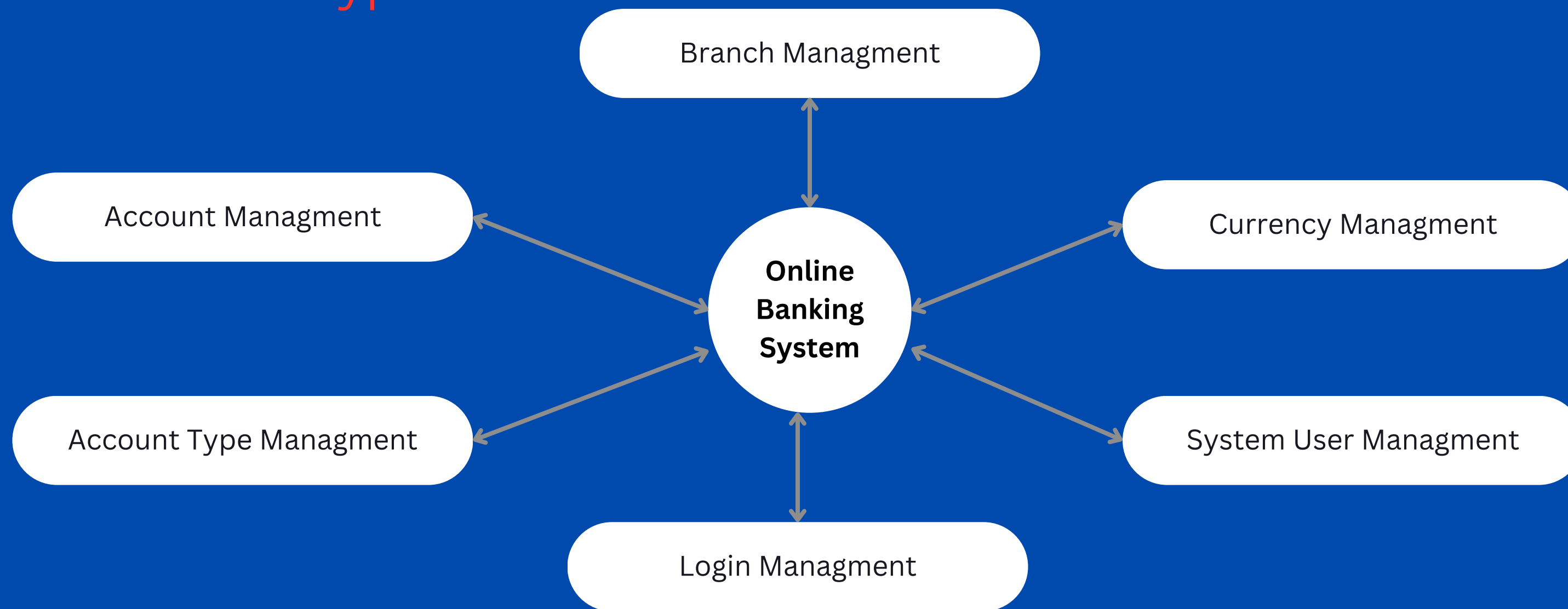
**Customer**

**Customer:** The bank's customers who interact with the online banking system.

**Administrator:** Bank administrators who manage and maintain the online banking system.


# Zero level Online Banking System Dataflow Diagram:

It's a basic overview of the whole Online Banking System or process being analyzed or modeled. It's designed to be an at-a-glance view of Branch, Customer, and Account Type.



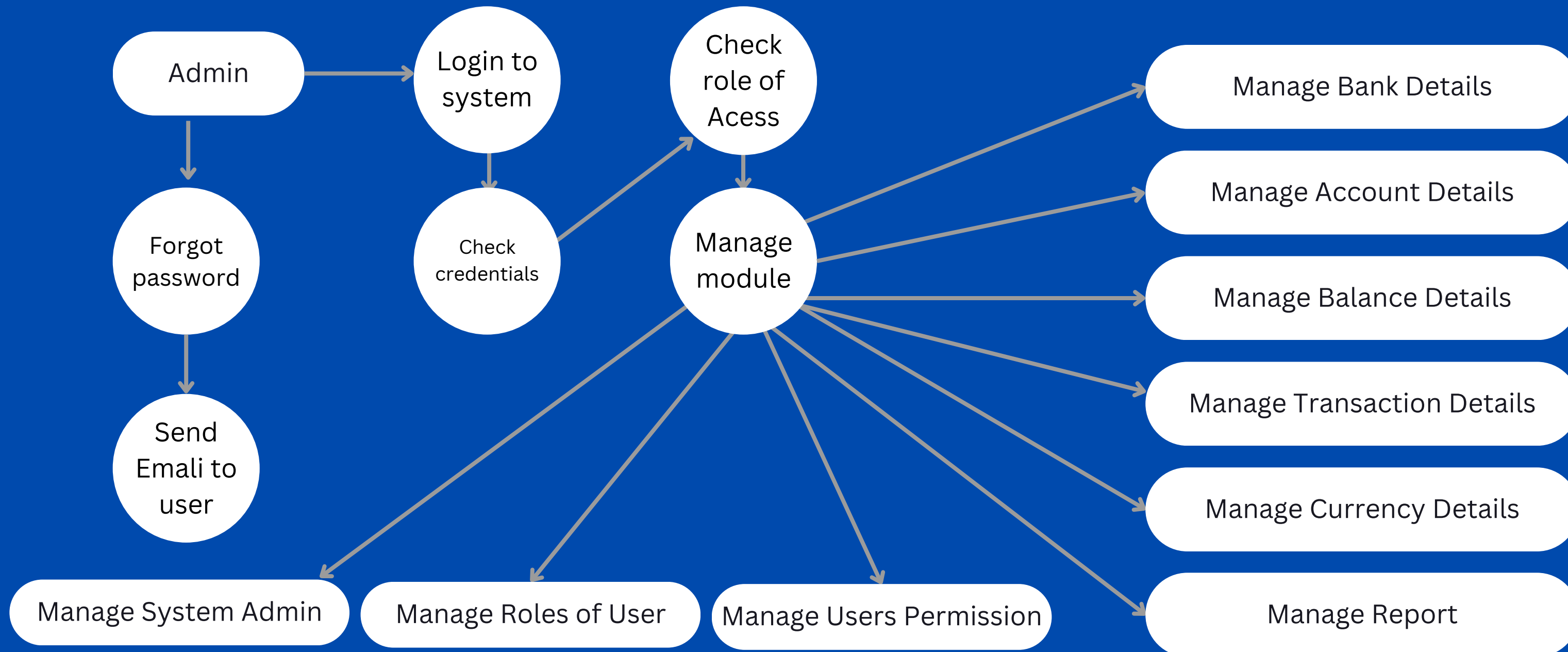
# First level Online Banking System Dataflow Diagram:

First Level DFD (1st Level) of Online Banking System shows how the system is divided into sub-systems (processes).



# Second level Online Banking System Dataflow Diagram:

- DFD Level 2 then goes one step deeper into parts of Level 1 of Online Banking.
- It may require more functionalities of Online Banking to reach the necessary level of detail about the Online Banking functioning.
- First Level DD (1st Level) of Online Banking System shows how the system is divided into sub-systems (processes).
- The **2nd Level DD contains more details of Account Type, Customer, Branch, Balance, Transaction, Account, Bank.**



# Thank You!

## Contact

Name: Prasanga Pokharel

Website: [prasangapokharel.com.np](http://prasangapokharel.com.np)

Email: [prasangaramanpokharel@gmail.com](mailto:prasangaramanpokharel@gmail.com)