

Executive Summary Dashboard

Total Revenue

1,775.95M

Average Order Value

177.60K

Total Transactions

10K

Profit Margin %

19.62

Date Range

- January
- February

Category

- Beauty
- Books

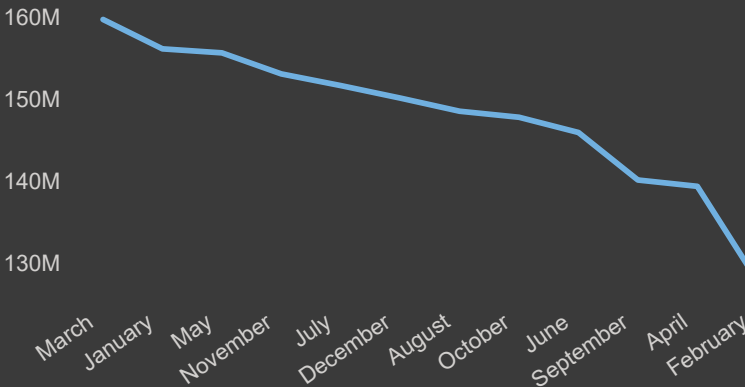
State

- Alabama
- Alaska

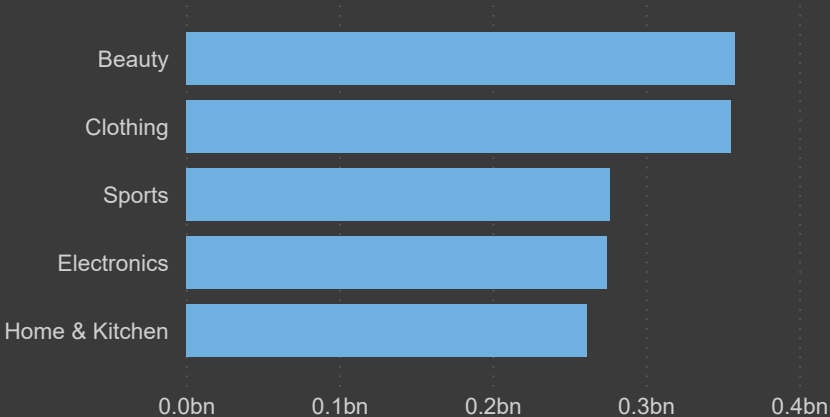
Payment Method

- Cash on Delivery
- Credit Card

Monthly Revenue Trend (2024)

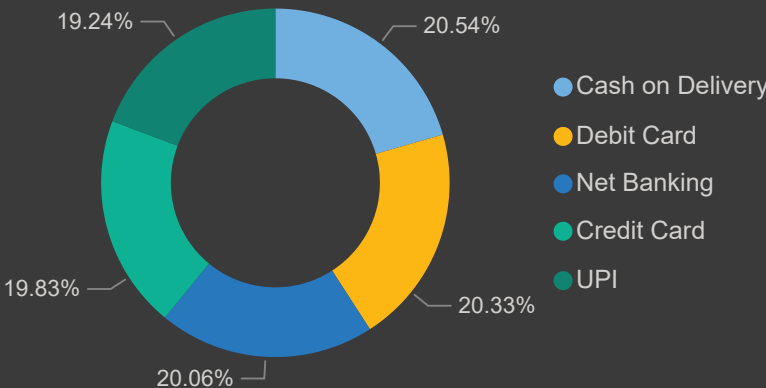


Top 5 Categories by Revenue



This visual type is being retired soon. Contact your admin to upgrade.

Payment Method Distribution

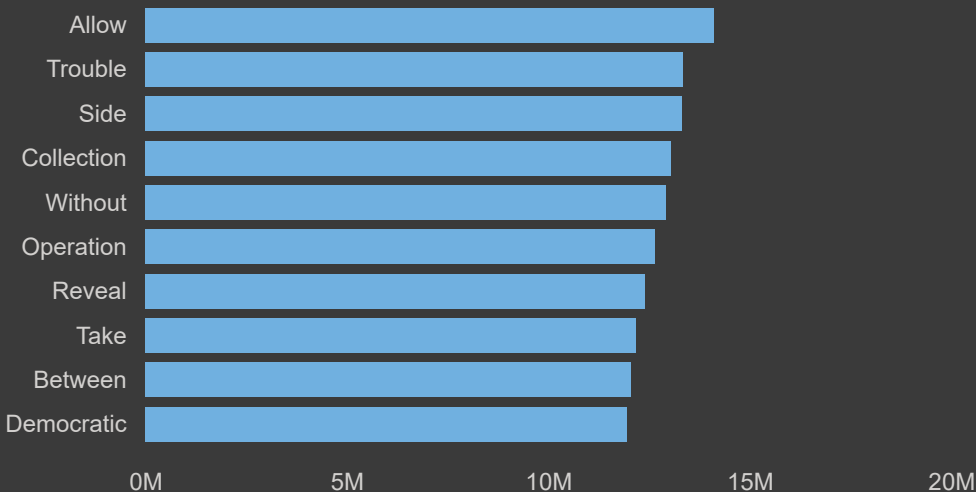


Sales by State/Region

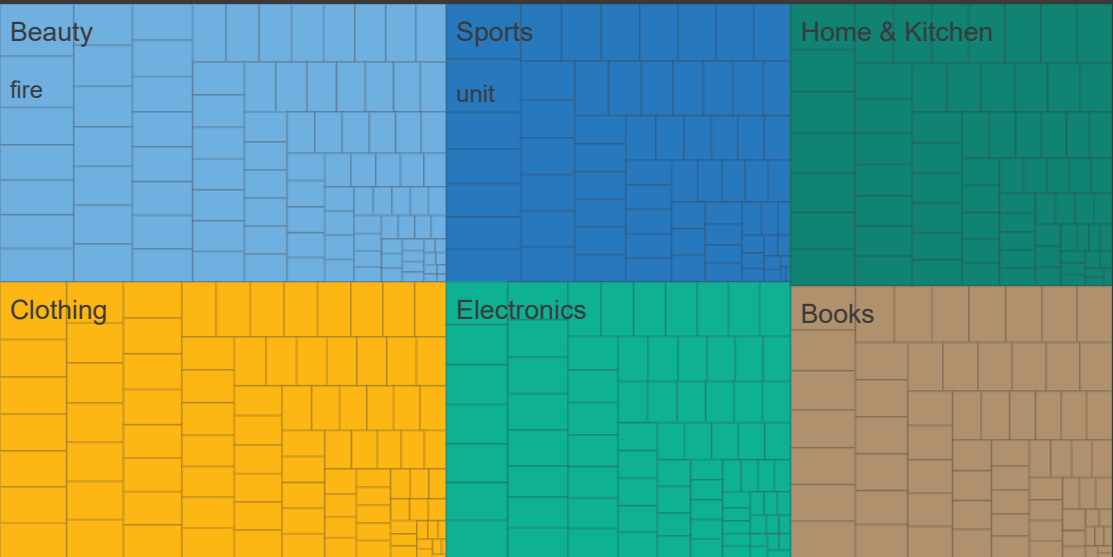


Product Analysis Dashboard

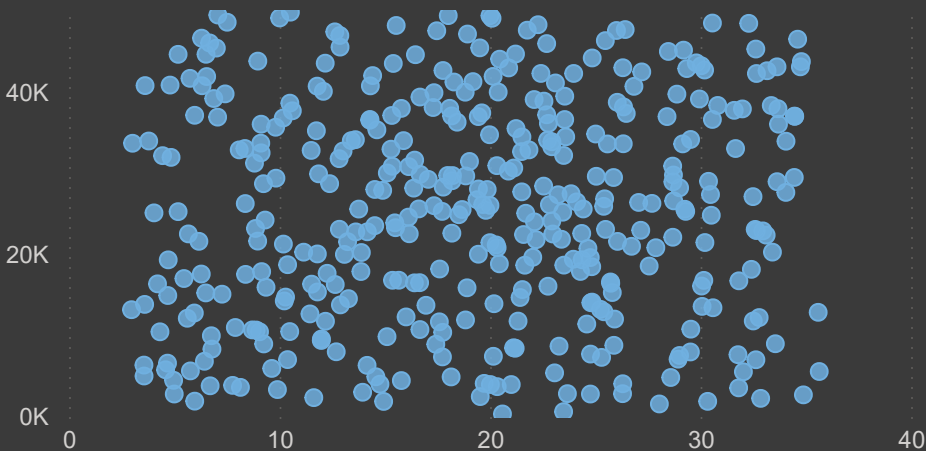
Top 10 Products by Revenue



Product Categories and Sub-categories by Sales



Price vs Profit Margin

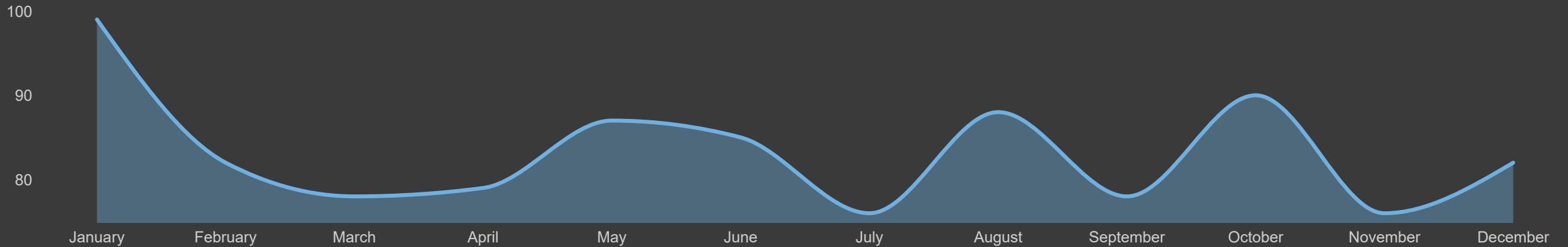


Product Performance Metrics (Quantity Sold, Revenue, Profit)

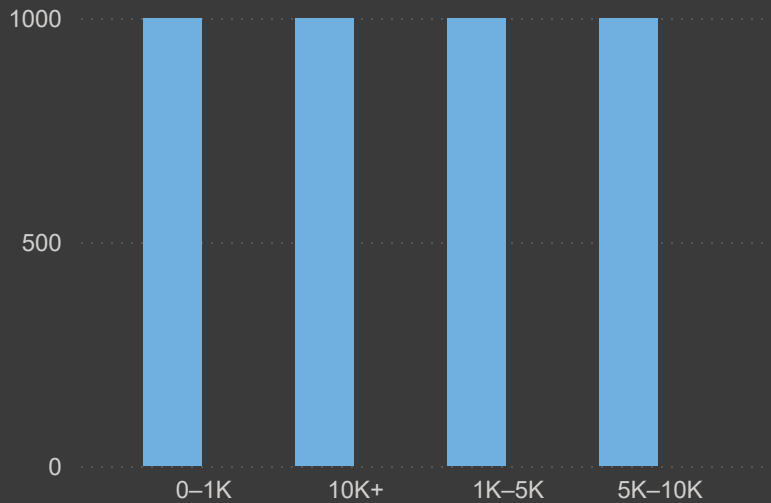
product_name	Total Revenue	Total Profit	Profit Margin %	Sum of quantity
Month	37,568.66	7,736.68	20.59	158
Toward	61,089.85	14,354.81	23.50	121
Message	2,81,751.67	16,830.99	5.97	164
Develop	4,07,341.00	20,367.84	5.00	161
Impact	6,65,799.18	23,744.98	3.57	145
Writer	5,86,715.72	29,161.72	4.97	145
Home	9,05,580.16	32,256.67	3.56	157
Black	7,36,828.72	33,822.46	4.59	141
Risk	5,10,205.42	34,215.01	6.71	147
Morning	2,95,726.83	34,394.61	11.63	141
Page	2,31,958.25	34,674.14	14.95	137
Sit	5,53,814.97	43,050.01	7.77	157
Claim	9,32,217.88	43,635.00	4.68	152

Customer Insights Dashboard

Customer Acquisition Trend



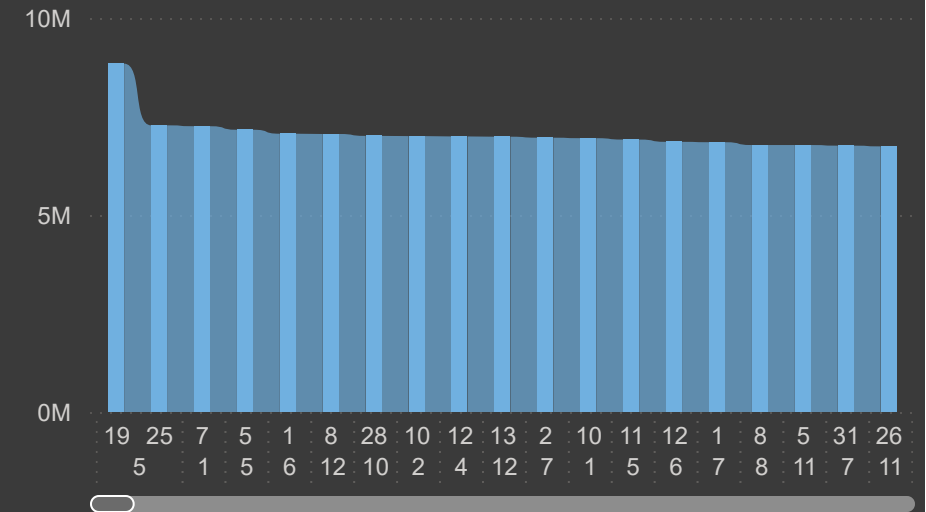
Customer Segmentation (by total spending)



Top 10 Customers by Lifetime Value

customer_id	Total Revenue	Total Transactions
CUST0692	1,98,209.20	2
CUST0269	2,14,666.10	2
CUST0355	2,35,452.71	3
CUST0792	3,76,210.73	7
CUST0393	3,79,575.84	6
CUST0543	3,86,273.60	2
CUST0421	3,89,246.61	6
CUST0223	4,17,521.63	4
CUST0177	4,22,428.42	4
CUST0522	4,31,008.37	4
CUST0415	4,51,585.75	5
CUST0968	4,52,012.93	4
CUST0871	4,54,841.06	3

Customer Activity by Day/Month



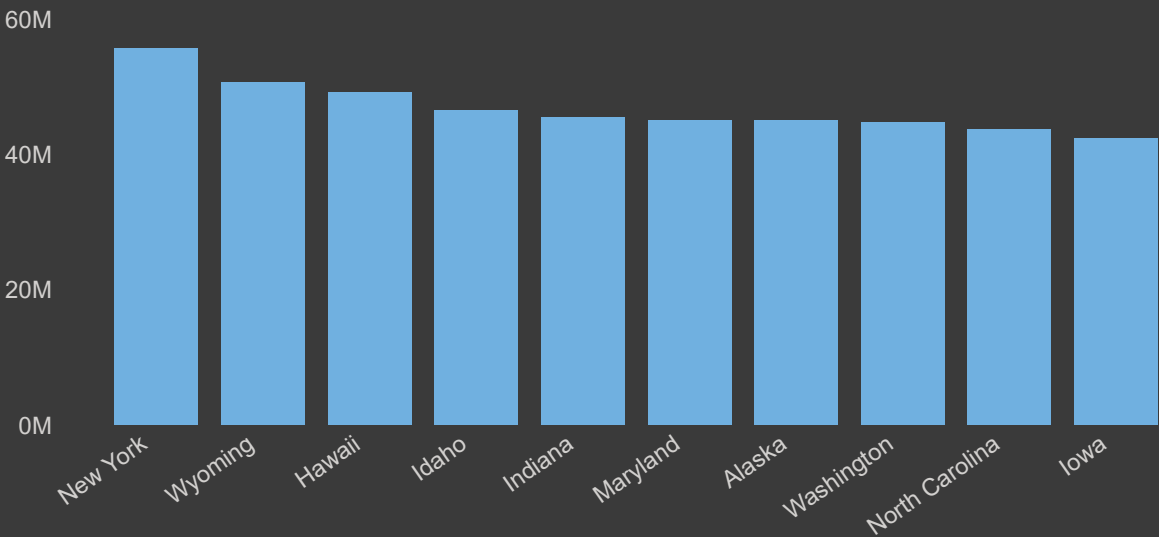
Geographic & Trend Analysis

⚠ This visual type is being retired soon. Contact your admin to upgrade.

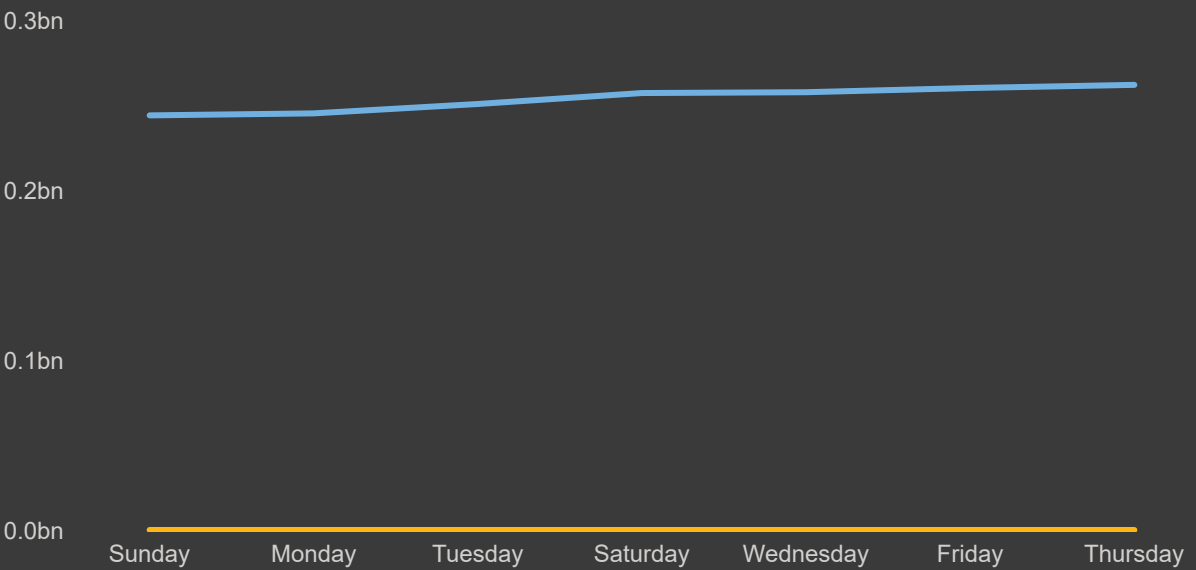
Sales by City/State



Top 10 States by Revenue



Daily Sales Pattern (Day of Week)



Category-wise Revenue Trend

