



**KMAT ONLINE TEST-2025**  
**KARNATAKA PRIVATE POST GRADUATE COLLEGES ASSOCIATION**

**Admit Card**

<b>Candidate Name :</b> PRASANNAGOUD PATIL	<b>Application No :</b> KMAT25-10247 <b>Roll No:</b> 202522184 <b>Stream :</b> MBA
<b>Mobile No :</b> 7676102692 <b>Gender :</b> MALE <b>Date Of Birth :</b> 31-Mar-1999	
<b>Test Link -</b> <a href="https://20.219.202.57/login?orgId=48">https://20.219.202.57/login?orgId=48</a> <b>Username -</b> prasannpatil31@gmail.com <b>Password -</b> Test@59927 <b>Assessment Code -</b> b2kmat	

**Please refer to the below table for the details of the Online test you will be attempting. Please ensure that once you start a test you complete the test, as you will NOT be able to attend it once the validity expires.**

Section Name	No of Questions	Duration (Minutes)
Language Comprehension	40	40
Mathematical Skills	40	40
Basic Aptitude	40	40

Test Name	Start Date	End Date	Access Start Time	Access End Time
MBA Assessment	07/09/2025	07/09/2025	2:00 PM	4:00 PM

**The Login button will be valid on 07/09/2025 2:00 PM till 4:00 PM. Post which, 4:00 PM the access to Test will be Blocked.**

**No Breaks are allowed during the time of Entrance Test, the entrance test need to be taken using Laptop/Desktop only, No Mobile phone/Tabs allowed.**

We would like to share some vital information with you regarding the examination that you are about to appear for. Please go through the below mentioned carefully so that you have clarity on the exam taking process.

## System Requirements (Test Takers System)

System Type: Laptop (or) desktop with working webcam and microphone.

Personal laptop/desktop is recommended with all admin rights, in case of you using office laptop/desktop, please ensure you have necessary permissions for Online test

	Minimum	Recommended
Screen Resolution	1024 x 768	1366 x 768
OS	Windows 8	Windows 10
Processor	2.4 Ghz (or) Current generation processors	2.4 Ghz (or) Current generation processors
RAM	4 GB	8 GB
Internet Bandwidth	2 Mbps	4 Mbps
Web Camera	0.5 Megapixel	2 Megapixel
Web Browser	Google Chrome (Latest Version)	Google Chrome (Latest Version)
Microphone	Standard	Standard
Time Zone Settings	(UTC +05:30) Chennai, Kolkata, Mumbai, New Delhi	(UTC +05:30) Chennai, Kolkata, Mumbai, New Delhi








### Please Note:

We request you visit the below mentioned link and check if your system/Internet bandwidth/IT peripherals meet the requirements to take the test (<https://Intproctor.Intedutech.com/api/check>)

**PS: DO NOT start the Test if your system does not meet above requirements. Please arrange for a system which checks all the aspect of system compatibility.**

### ADDITIONAL SYSTEM REQUIREMENTS:

- You should have Admin access of the computer being used to enable & disable required tab.
- Please check and ensure the systems basic settings like turning off pop-up and ad blockers, keeping the desired resolution, etc. prior to the commencement of the test.
- The Test URL should be in your Trusted Sites.
- Clear your internet browser (Google) cache before the beginning of the Test.
- If you are using mobile hotspot for internet connectivity, make sure to seat in place with good connectivity.
- Please disable custom settings in your Google Chrome browser and allow cookies in your web browser.
- This is an internet-based test. So, please ensure that you have a stable internet connection with no restrictions enabled.
- The test can **only** be taken using **Google chrome**.

	CHROME	SAFARI	EDGE	FIREFOX	OPERA
					
 WINDOWS	✓	✗	✗	✗	✗
 iOS	✓	✗	✗	✗	✗

- If Google Chrome is not the **default browser** on your system, copy the test URL and paste it directly into the **Google Chrome** address bar.
- Carefully enter the username and password as provided in the email; please avoid copying and pasting the information.
- If you are unable to begin the test after logging in, please clear your cache and try again. If the problem persists, open an INCOGNITO Google Chrome window, and paste the URL into it.
- The test will run only on laptop/desktop with working camera and microphone.
- If you can't share your screen, check for pop-up blockers, check for webcam, and microphone permissions from browser.
- You need to always have stable internet connection and bandwidth during the test(s) duration.
- Complete the test(s) once started without a break.
- If the Test Page crashes at any point of time while taking the Test kindly close the browser, open new Google Chrome browser / Incognito Window, clear the caches & Re-login to resume the Test.
- By logging into application, you agree to privacy policies of test processes.

**Important Note** - This is a Proctored Test; it is mandatory for the Video Recording to take place for your Test to be considered valid. In case at any stage, you notice that your Proctoring Window which has your live image is not on the Test Screen, please STOP your Test and report the matter to the Helpdesk. Any Test completed without the Video Recording will be considered **NULL & VOID**.

The **SCREEN SHARING** must be enabled throughout the test and any attempt to disable it would be treated as an attempt to indulge in malpractice and your test will be deemed to be **NULL & VOID**.

For any support related to the test please contact us on '**080-45682000**' (Calling Time - 9:00 a.m. to 7:00 p.m.) **from Monday to Sunday** or write to us on [assess.support@lntedutech.com](mailto:assess.support@lntedutech.com) with all relevant information and preferably error screenshot from your registered email id.

All the Best  
With regards  
KMAT Team