

MADHAV ECOMMERCE SALES ANALYSIS

Select
all

Qtr 1

Qtr 2

Qtr 3

Qtr 4

Sum of Sales

438K

Sum of Profit

37K

Sum of Quantity

5615

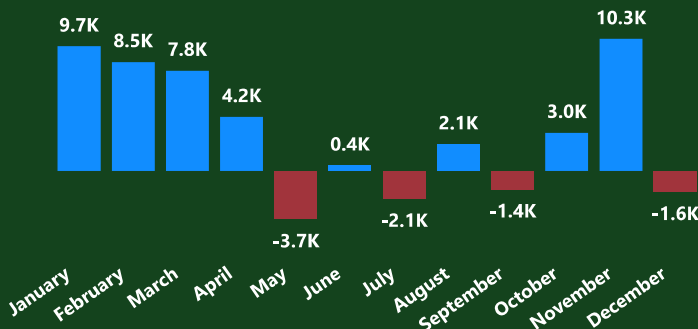
Avg Order Val

80.60

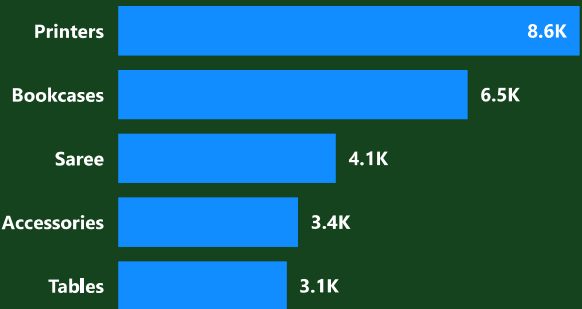
All



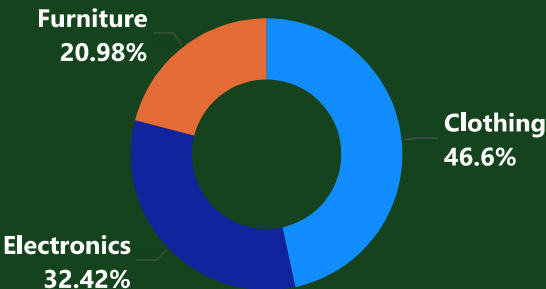
Profit or Loss by Month



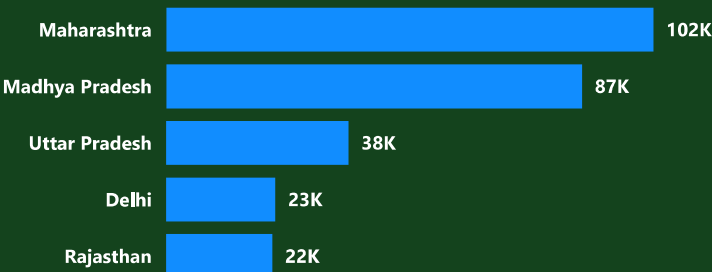
Top 5 Sub Category by Profit



Orders Quantity by category



Top 5 States by Sales



Top 5 Customers by Sales



Orders Quantity by Payment Mode

