
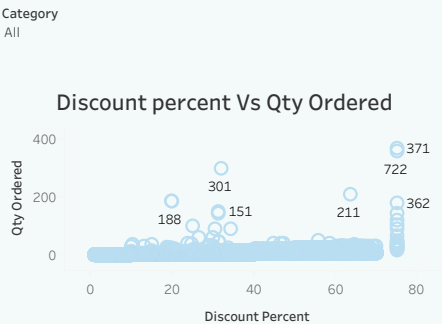
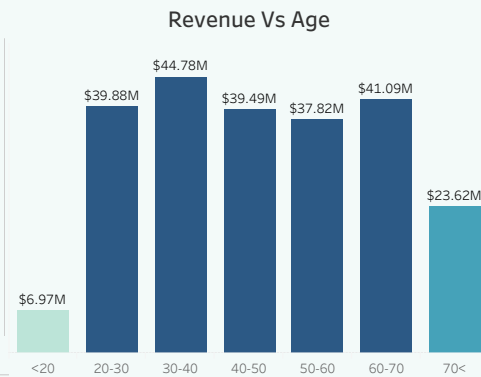
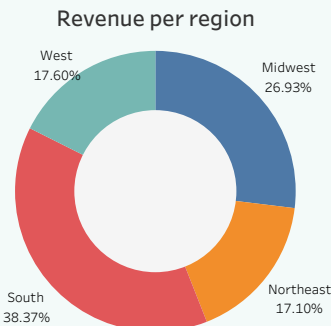


Customer Anlysis

Total Revenue
233,650,194



Categories	
63,845,135	63,845,135
15,035,771	15,035,771
13,693,223	13,693,223
8,189,744	8,189,744
5,056,563	5,056,563
3,509,025	3,509,025
2,542,736	2,542,736
1,522,892	1,522,892
1,371,817	1,371,817
817,670	817,670
431,946	431,946
603,693	603,693
294,053	294,053
63,736	63,736
19,382	19,382
Mobiles & Tablets	Appliances
Entertainment	Others
Computing	Women's Fashion
Men's Fashion	Superstore
Beauty & Grooming	Home & Living
Kids & Baby	Health & Sports
Soghaat	School & Education
Books	

