

Project name: Frontend

Overview and Objective

I have created a frontend page which shows “about us” of any company. Shows a brief detail of any company. So, the page which is in the index.html is showing about **Kisan Network**.

Deployed Link:

<https://elated-lalande-e20a7f.netlify.app/>

GitHub repository

<https://github.com/prashantsinghmangat/frontend-project/tree/main/frontend>

Quick start and installation steps

1. Unzip the frontend.zip file
2. Open the folder and search for “index.html”
3. Open the index.html file and this will ready to view in browser
4. If need to see the CSS then search for “Style.css” and you can open it in any coding software like VS code.
5. For viewing bootstrap

Content It contains

- Company name
- Company Logo
- Header
- Short intro
- Brief intro
- More in this series
- Related articles
- Submenu
- Contact Details
- Map or location
- Footer

[Zip consists of 4 folders, index.html and style.css.](#)

CSS folders contains all the files related to responsive, style, bootstrap.

Font folder consists of fonts.

Images folder consists of logo and images

JS folder consists of JavaScript

STYLE GUIDE & ICONS

Logo and Favicon




favicon.ico



Favicon

Round circle Logo

Color Palette



Typography

First and foremost, typography is about usability. Type is the user interface for conveying information, and conveying information is what we're here to do on the web. There are many levers we can pull to affect the usability of reading text, and only by being deliberate about these can we create a pleasant experience for our users.

font-family: 'Open Sans', sans-serif;

Open Sans Light AaBbCcDdEeFfGgHhIijj

Open Sans Light | 938 Glyphs

Open Sans Light Italic AaBbCcDdEeFfGgHh

Open Sans Light Italic | 938 Glyphs

Open Sans AaBbCcDdEeFfGgHhIijjKkLl

Open Sans Regular | 938 Glyphs

Open Sans Italic AaBbCcDdEeFfGgHhIijjK

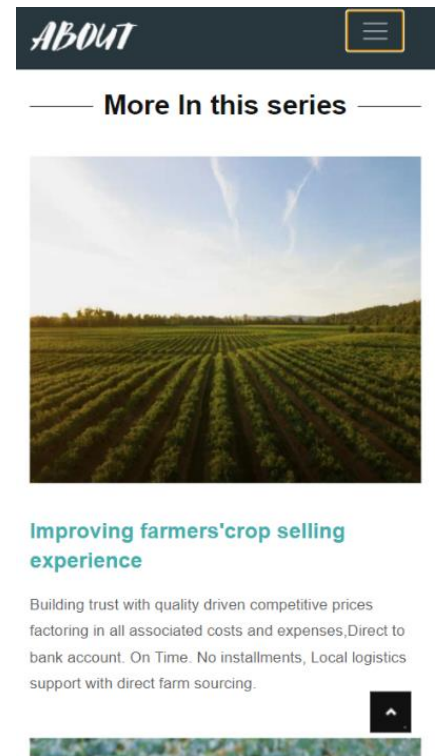
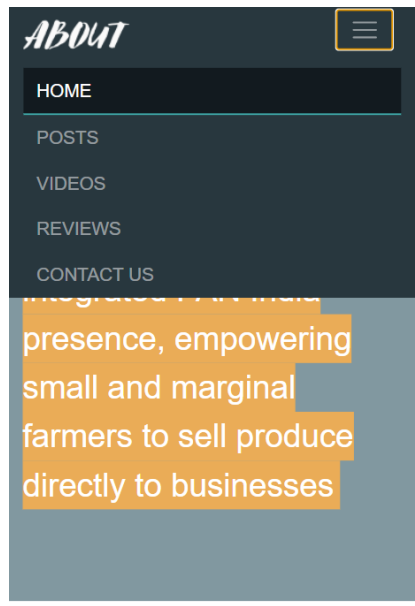
Open Sans Italic | 938 Glyphs

Open Sans Semibold AaBbCcDdEeFfG

Open Sans Semibold | 938 Glyphs

Open Sans Semibold Italic AaBbCcDdEe

MOBILE APPLICATION DESIGN

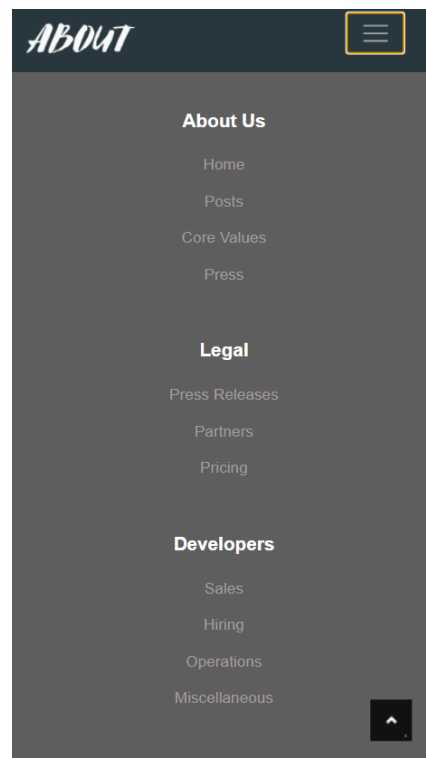
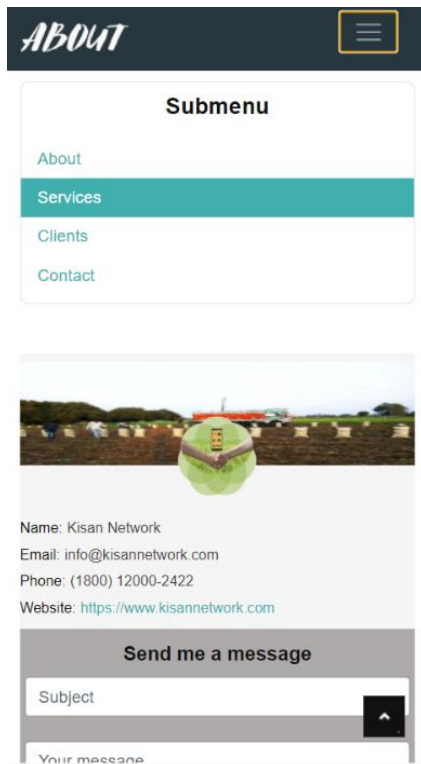


What is Kisan Network

Kisan Network is a tech enabled and

What is Kisan Network

Kisan Network is a tech enabled and



Important Tags in index:

`<mark> </mark>` For highlighting the Text.

`<article> </article>` For article divisions.

`<figure> </figure>` For the section which contains Images.

`<figcaption> </figcaption>` For declaring the caption of figure.

`<small> </small>` For small text.

`<nav> </nav>` For navigations.

`<section> </section>` For defining any particular area or section.

`<iframe> </iframe>` For showing maps in page.

`<footer> </footer>` For showing footer.

shape-outside: inset(100px 10px 20px 10px); used for para breaking. (example below)

and marginal farmers across the country to sell their produce directly to businesses, using their smartphone. No middlemen are involved in the entire process as Kisan Network takes care of everything else, from the farm to the buyer's doorstep. There are more than 100 million cultivators in India whom we need to serve and we have an ambitious vision for an open and free online agricultural market in the country, that clocks in at around \$200 Billion. Our investors, which includes Y

"Kian Network takes complete control of the supply chain. Kisan Network connects Indian farmers directly to businesses across the country by taking complete control of the supply chain. Each step is captured and monitored by our tech enabled rural management portal."

- Kisan Network

Reference:

Map Link for Kisan Network:

```
<iframe src=https://www.google.com/maps/embed?pb=!1m18!1m12!1m3!1d3506.080516065668!2d77.0811944150798!3d28.507225182467366!2m3!1f0!2f0!3f0!3m2!1i1024!2i768!4f13.1!3m3!1m2!1s0x390d195ccd0f7b31%3A0x5b61a193eff7c0b!2sKisan%20Network!5e0!3m2!1sen!2sin!4v1615712111894!5m2!1sen!2sin ></iframe>
```

For compressing the Image: <https://compressjpeg.com/>

For making logo: <https://www.canva.com/>

For hosting and deploy; <https://app.netlify.com/sites/>

For code commit and push: <https://github.com/prashantsinghmangat/frontend-project/tree/main/frontend>

Developed By: Prashant Singh

Contact No. 9457182128

Email: prashantsinghmangat5@gmail.com