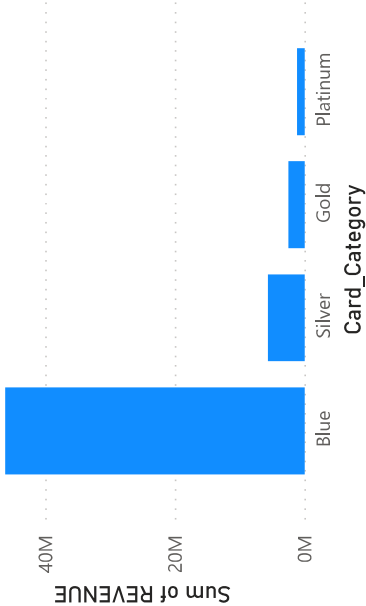


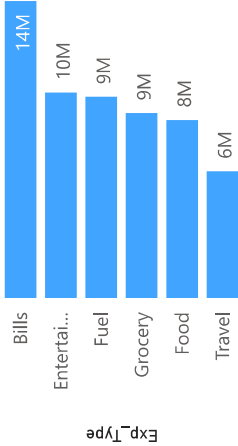
Sum of REVENUE by Card\_Category



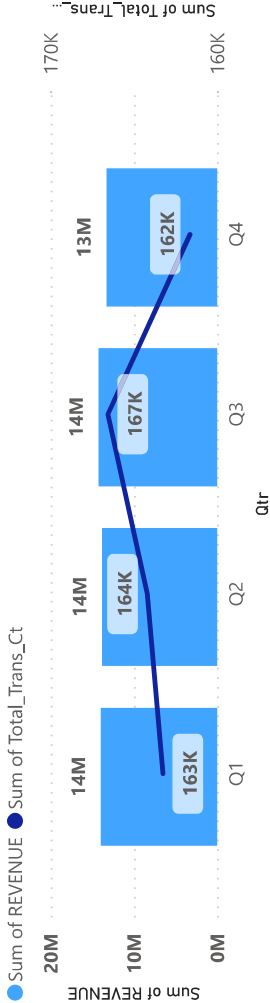
| WEEK_NUM2 | CURRENT_WEEK_REVENUE | PREVIOUS_WEEK_REVENUE | WOW_REVENUE |
|-----------|----------------------|-----------------------|-------------|
| 52        | 933134               | 10,70,439.10          | -12.8%      |
| 51        | 1070439              | 10,26,549.11          | 4.3%        |
| 50        | 1026549              | 9,80,152.37           | 4.7%        |
| 49        | 980152               | 10,08,776.60          | -2.8%       |
| 48        | 1008777              | 10,47,120.33          | -3.7%       |
| 47        | 1047120              | 10,78,915.24          | -2.9%       |
| 46        | 1078915              | 10,94,926.59          | -1.5%       |
| 45        | 1094927              | 10,63,063.37          | 3.0%        |

# CREDIT CARD TRANSACTION REPORT

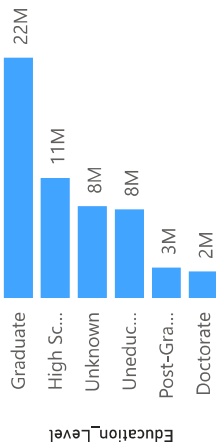
REVENUE by Exp\_Type



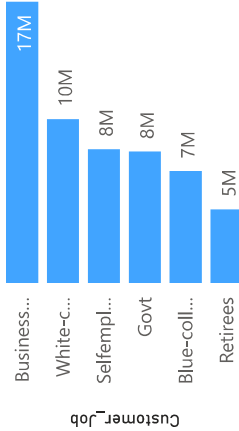
Sum of REVENUE and Sum of Total\_Trans\_Ct by Qtr



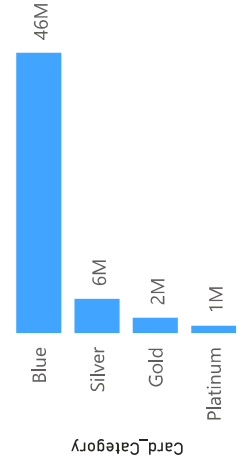
REVENUE by EDUCATION\_LEVEL



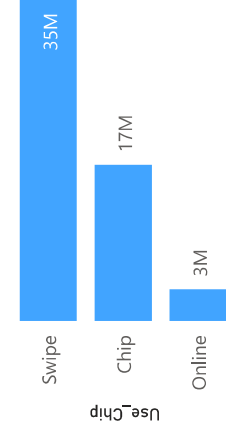
REVENUE by CUSTOMER\_JOB



REVENUE by CARD\_CATEGORY



REVENUE by USE\_CHIP



REVENUE

55M

TRANSACTION\_A  
MOUNT

45M

TOTAL INTREST

7.84...

TRANSACTION  
\_COUNT

65...

F

M

Week\_Start\_Date

All

Silver

Blue

Gold

Platinu...

MED

LOW

HIGH

Q4

Q3

Q2

Q1

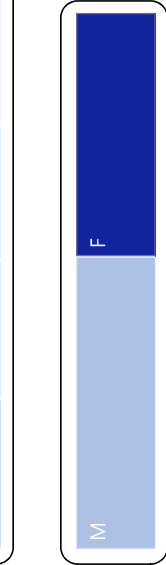
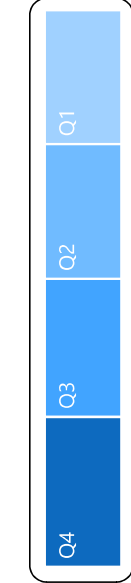
# CREDIT CARD CUSTOMER REPORT

REVENUE  
25M

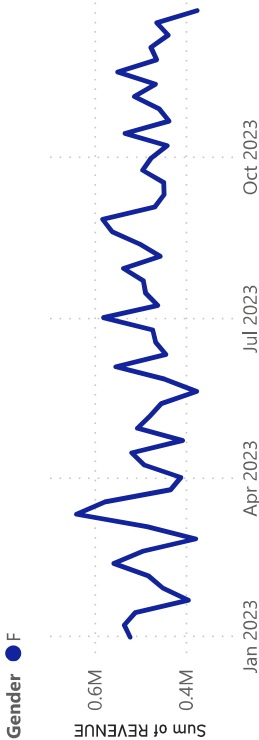
CSS  
3.20

TOTAL  
INTEREST  
3.6....

INCOME  
22....

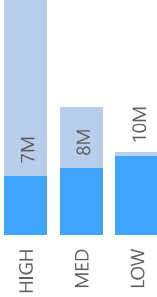


REVENUE BY WEEK

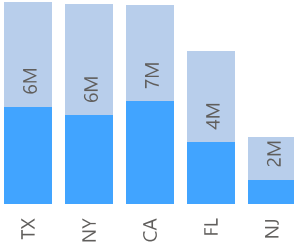


| Sum of Income | Customer_Job | Sum of REVENUE | Sum of Interest_Earned |
|---------------|--------------|----------------|------------------------|
| 26240975      | Blue-collar  | 3081636        | 4,18,766.10            |
| 92542267      | Businessman  | 8985171        | 13,94,887.68           |
| 25707315      | Govt         | 2844215        | 3,97,929.38            |
| 17652672      | Retirees     | 1985433        | 2,73,676.39            |
| 228549296     |              | 25093773       | 36,13,717.19           |

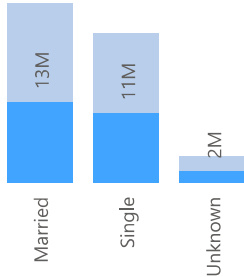
REVENUE by  
INCOME\_GROUP



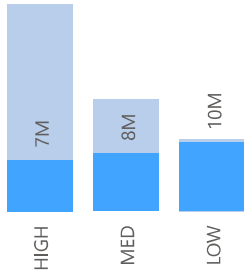
TOP 5 STATES



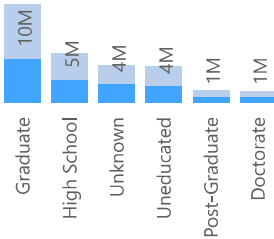
REVENUE by  
MARITAL\_STATUS



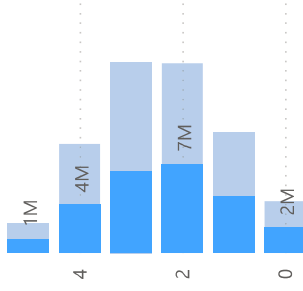
REVENUE by  
INCOME\_GROUP



REVENUE by  
EDUCATION\_LEVEL



REVENUE by  
DEPENDENT



REVENUE by  
AGE\_GROUP

