



Credit Card Transaction Report

Revenue

55M

Amount

45M

Total Interest


8M

Count

656K

Card_Category	Sum of Revenue	Sum of Total_Trans_Amt	Sum of Interest_Earned
Blue	46,139,397.74	36957875	6,495,887.74
Gold	2,454,072.16	2024078	373,784.16
Platinum	1,135,608.05	953314	161,629.05
Silver	5,586,332.28	4586746	812,081.28
Total	55,315,410.23	44522013	7,843,382.23

Count of Client_Num by Qtr


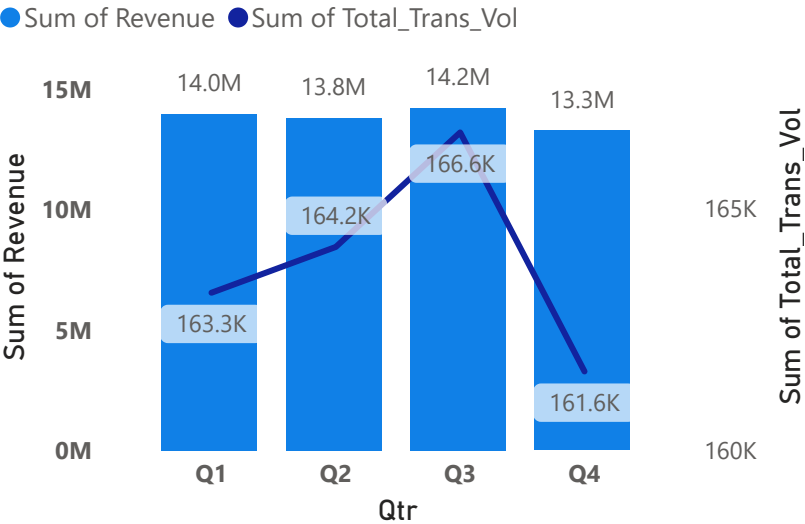


Week_Start_Date

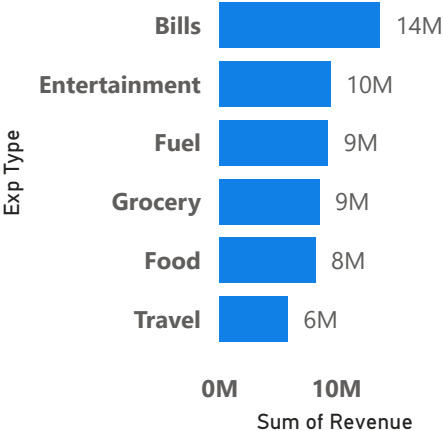
All



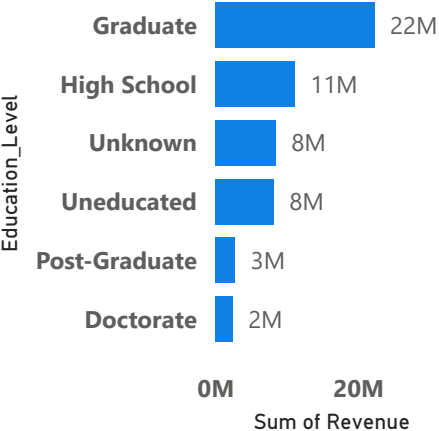
Qtr Revenue and Total Trans Count



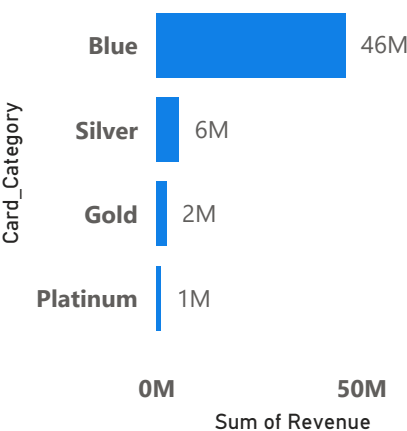
Revenue by Exp Type



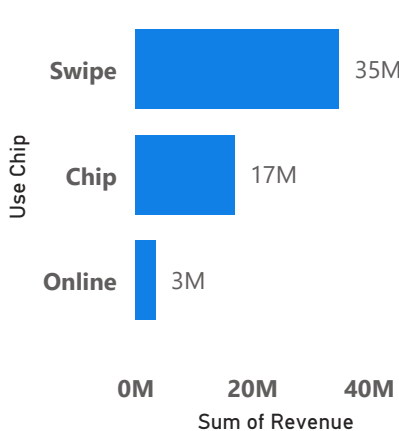
Revenue by Education_Level



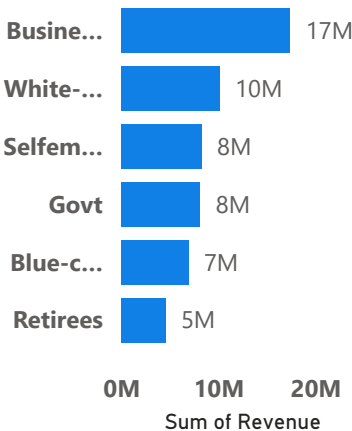
Revenue by Card_Category



Revenue by Use Chip



Revenue by Customer_Job



Credit Card Customer Report

Qtr

Q1

Q2

Q3

Q4

Week_Start_Date

All

Revenue

55M

Amount


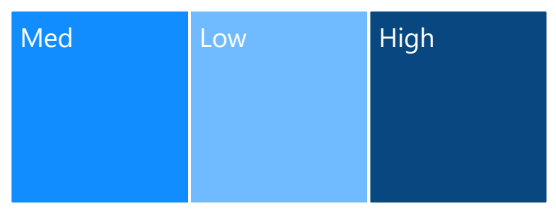
576M

Total Interest

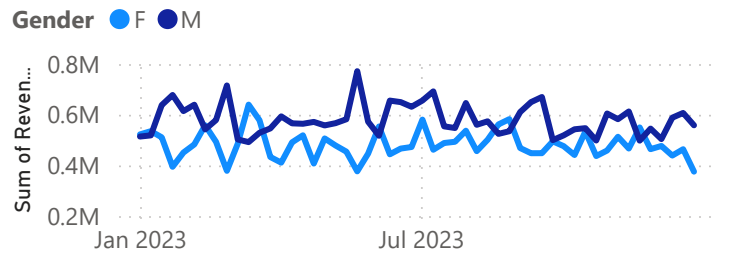
8M

CSS

3.19



Revenue By Week



Customer_Job	Sum of Revenue	Sum of Income	Sum of Interest_Earned
Blue-collar	6,904,278.57	72262158	952,800.57
Businessman	17,387,832.31	186959919	2,539,390.31
Govt	8,111,701.37	88773989	1,160,016.37
Retirees	4,535,184.24	48675030	630,359.24
Total	55,315,410.23	575914439	7,843,382.23

