

Superstore Annual Sales Report

YOY_sales_Growth

0.51

Total_Sales

3.59M

Yr

2011

2012

2013

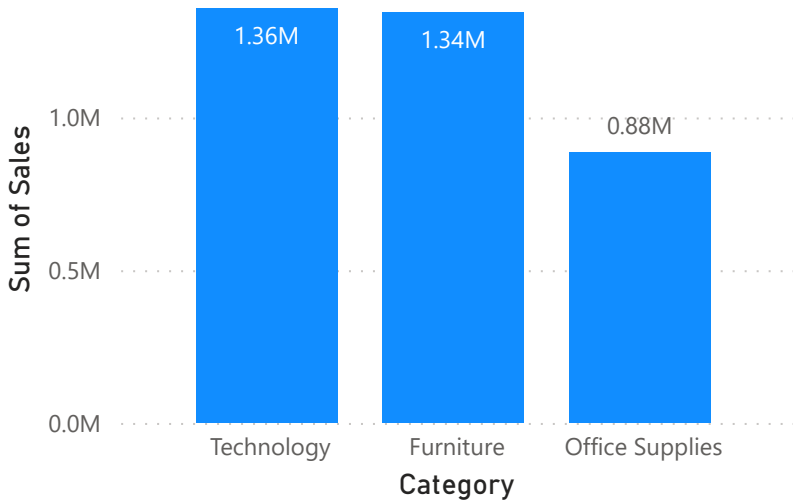
2014

Yr	Total_Sales	YOY_sales_Growth
2011	6,39,245.26	Infinity
2012	7,62,719.33	0.19
2013	9,74,580.86	0.28
2014	12,08,882.88	0.24
Total	35,85,428.32	0.51

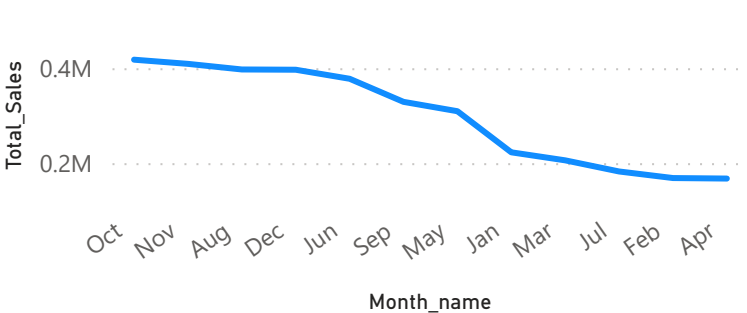
Total Sales by Region



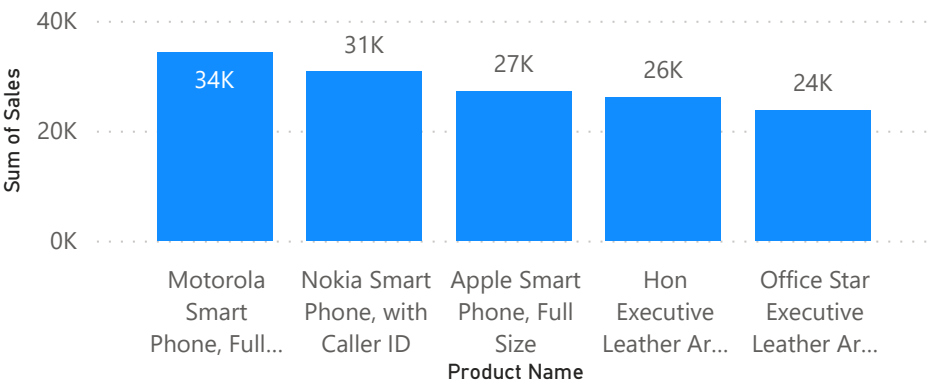
Total Sales by Category



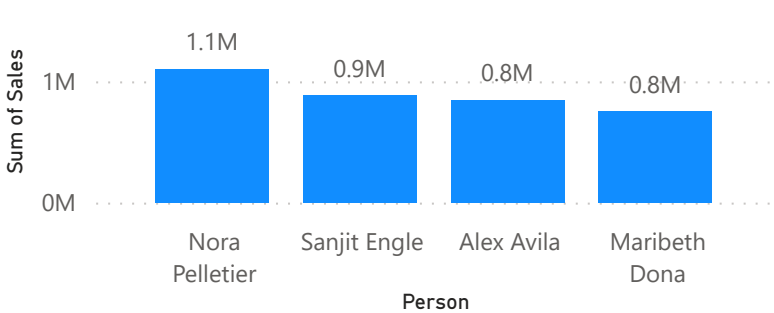
Monthly Sales Trend



Top 5 Product Name by Sales



Total Sales by Person



Prepared By: Prasun Karar