

Sales Overview

Year

2023

2024

2025

2026

Month

Apr

Aug

Dec

Feb

Jan

Jul

Jun

Mar

May

Nov

Oct

Sep

Customer City

All

Sub-Category

All

Category

All

Product Name

All

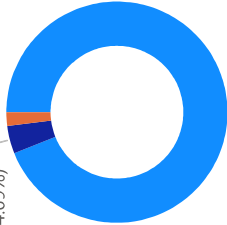
Sales vs Budget

\$1.45M
(+Infinity%)
September

Total sales by Category

Bikes Accessories Clothing

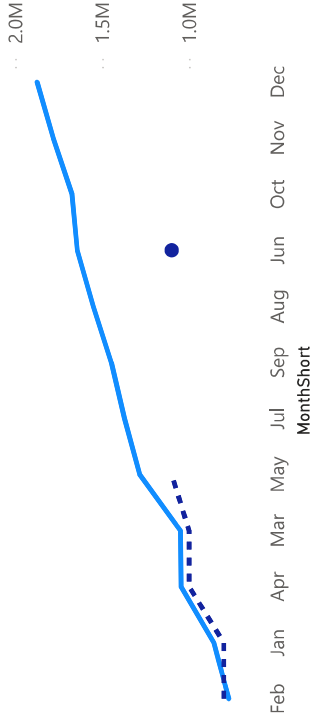
0.67M (4.09%)



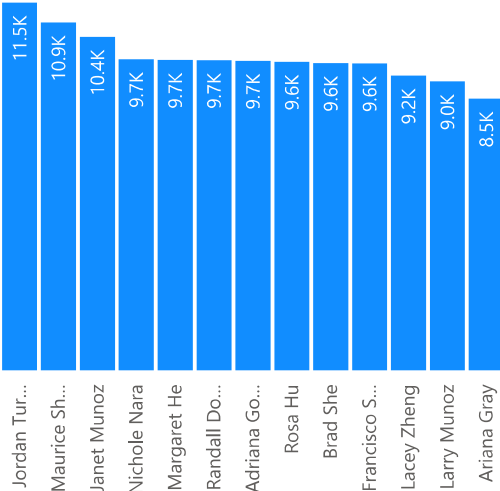
15.36M (93.93%)

Total sales and Total Budget by Month

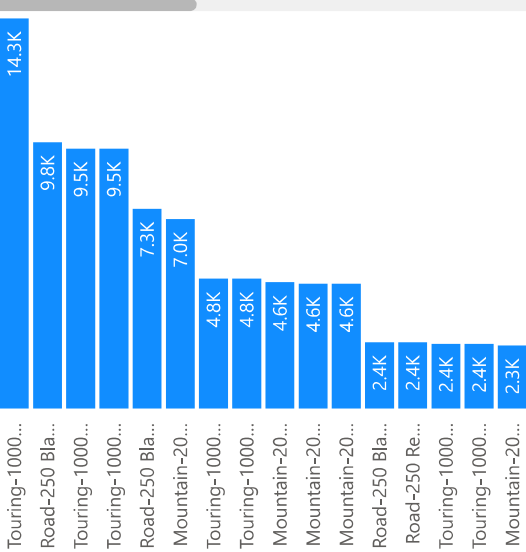
Total sales Sum of Budget



Top Customers by Sales



Top Sub-Category by Sales



Sales by customer city



Esri, FAO, NOAA, USGS

Powered by Esri