

# WORK AREA BLUEPRINT

Feet on a Solid Surface

Body Position at 90-90-90


Work Surface at Correct Height

Helper Hand in Position

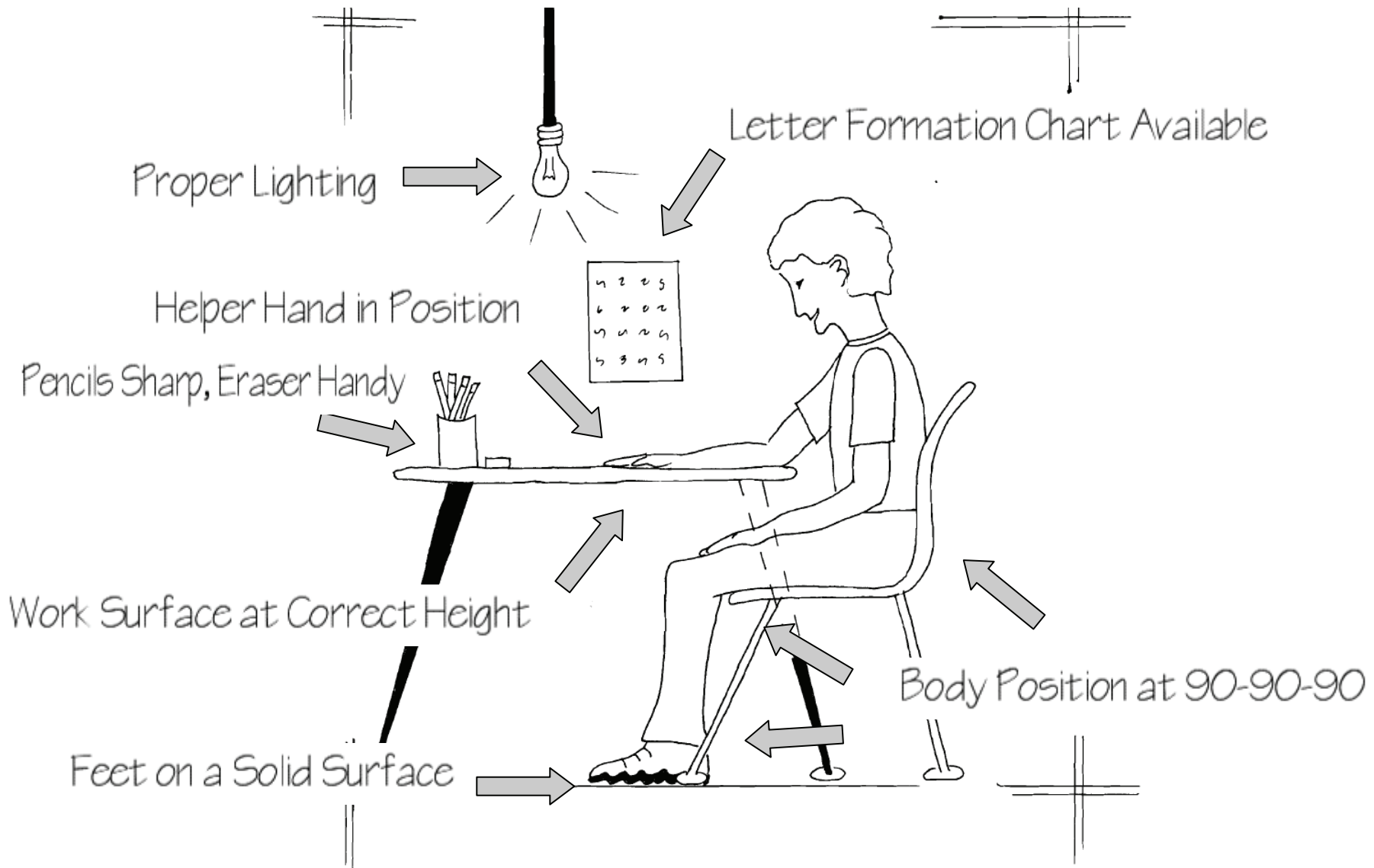
Pencils Sharp, Eraser Handy

Letter Formation Chart Available

Proper Lighting

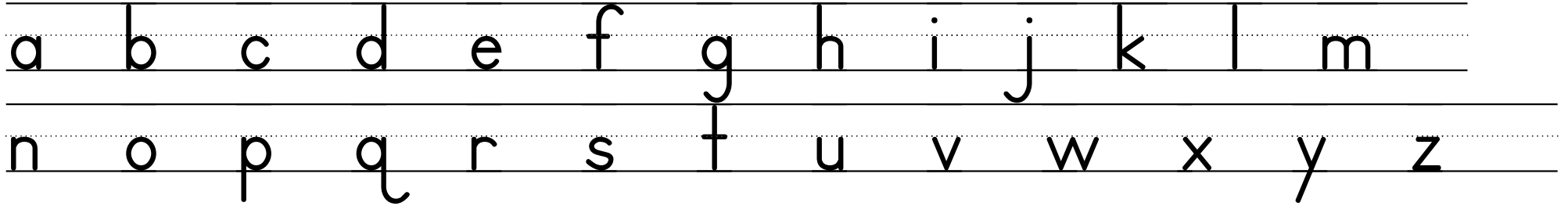


# WORK AREA BLUEPRINT

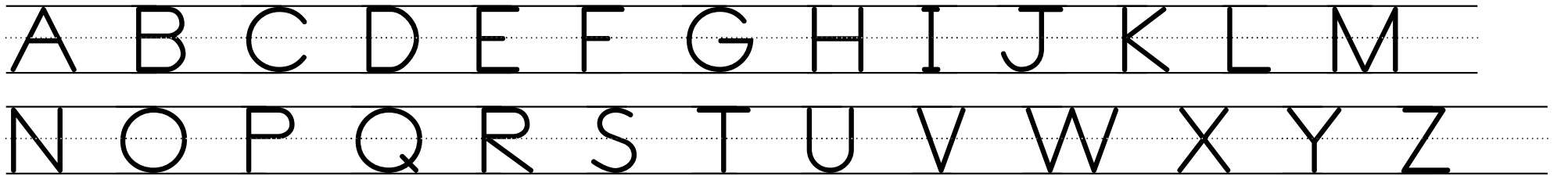


## Letter Formation Chart

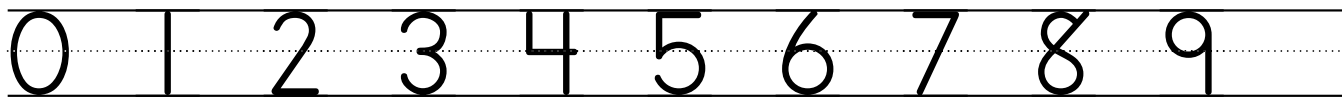
Lowercase Block Style:




Capital Block Style:




Numbers:



Draw below following the “guided drawing” instructions given in the course



Use your genius to get through the maze.



# The Valley

A valley occurs when a letter is too spread out like these:  
Trace and then copy each letter 2 times.

b h m n p r

b h m n p r

# The Blob

The Blob occurs when the circle part of a letter is not round.  
Trace and then copy each letters below.

a b d g o p q

a b d g o p q

# The Volcano

A volcano occurs when there is a big gap in a letter.  
Trace and then copy letters below.

a d g u q

a d g u q

## GAPS

Gaps occurs when the letters don't close all the way.

a k e q y

Trace and then copy each letter 2 times below.

a k e q y

## OOPS

An OOPS occurs when a line goes past it's stopping point.

a d e k p

Trace and then copy each letter 2 times below.

a d e k p

## STOP and CHECK

Look back at your benchmark pages. Do you see a pattern of letter errors in your handwriting.

Which of your letters need improvement? \_\_\_\_\_

Which letters are your best? \_\_\_\_\_

## Perfect High Use Letters

e t a o i n s h

## Word Scramble

How many words can you make out of the high frequency letters?

eat

How many words did you make? \_\_\_\_\_



## Circle Letters

Trace and copy. Circle your best letter in each row.

c c c c c

o o o o o

a a a a a

d d d d d

g g g g g

q q q q q

c o a d g

## Tall Line Letters

Trace and copy. Circle your best letter in each row.

b b b b b

h h h h h

k k k k k

l l l l l

t t t t t

p p p p p

b h k t l

## Short Line Letters

Trace and copy. Circle your best letter in each row.

i i i i i

j j j j j

r r r r r

n n n n n

m m m m m

i i j j r

r n n m m

## Diagonal Letters

Trace and copy. Circle your best letter in each row.

V V V V V

W W W W W

X X X X X

y y y y y

V V V V W

W W W X X

X X y y y

## Renegade Letters

These letters all start differently!! Watch out!

Trace and copy. Circle your best letter in each row.

e e e e e

f f f f f

s s s s s

u u u u u

z z z z z

e e f f s

s u u z z

## High Use Word List

### NOUNS

afternoon  
baby  
baseball  
bird  
bottle  
breakfast  
camp  
captain  
cent  
chair  
circle  
danger  
dust  
earth  
electric  
experiment  
eye  
friend  
future  
garden  
hair  
ice  
key  
kitchen  
king  
liquid  
machine  
map  
moon  
money  
music  
neck  
night

noise  
nose  
ocean  
office  
oxygen  
paper  
party  
path  
poem  
power  
question  
road  
salt  
snow  
space  
storm  
sugar  
time  
tube  
valley  
video  
wire

### ADJECTIVES

angry  
beautiful  
blue  
clean  
dark  
deep  
famous  
gold  
happy  
heavy  
little  
lost  
million  
modern  
narrow  
red  
tiny  
silver  
small  
warm  
wide  
yellow  
young

### VERBS

blow  
dance  
draw  
discover  
fly  
heard  
heat  
imagine  
jump  
move  
pay  
play  
push  
send  
shake  
walk  
wind  
write  
x-ray  
zip

### ADVERBS

proudly  
quickly  
quietly  
slowly  
sleepily  
softly  
strangely  
suddenly

# High Use Word Game

Place letters correctly on the baseline.

Handwriting practice lines for the High Use Word Game. The page contains 10 sets of horizontal lines, each consisting of a solid top line, a dashed midline, and a solid baseline, providing a guide for letter placement and size.

# Silly Story

Fill in the blanks below.

Example: blowing

1 = Adjective	7 = Noun	13 = Verb
2 = Adjective	8 = Verb (-ing)	14 = Adjective
3 = Adjective	9 = Verb (-ing)	15 = Verb (-ing)
4 = Noun	10 = Adverb	
5 = Exclamation	11 = Adjective	
6 = Adjective	12 = Adjective	

**Noun = a person, place or thing**  
**Adjective = describes a noun**  
**Verb = an action**  
**Adverb = describes a verb**



## Silly Story

Copy your words from the previous page and fill in the blanks.

It was another \_\_\_\_\_ day in Brain Ville. Genius was feeling \_\_\_\_\_. She needed to buy a \_\_\_\_\_.

\_\_\_\_\_. On her way to the store she saw a dark funnel cloud on the horizon.

“\_\_\_\_\_!”, thought Genius. The dark funnel cloud was \_\_\_\_\_. Genius yelled like a \_\_\_\_\_. She frantically tried to stop the cloud by \_\_\_\_\_ and \_\_\_\_\_.

It didn’t work. Genius paused. She had to think \_\_\_\_\_ and come up with a \_\_\_\_\_ plan. At last, Genius had a plan. She was going to run straight at the \_\_\_\_\_ cloud and \_\_\_\_\_ it. It worked! Brain Ville was saved. After saving the town, the \_\_\_\_\_ Genius decided she would rest by \_\_\_\_\_ on the coast of France.

## Word Chain

Make a word chain. Each word must begin with the last letter in the word before.  
All words must have the same number of letters. Maintain your size across each line.  
Example: food - door - rake - eggs

fast, toad

help, pill,

ranch, house,

jazz, zone,

Capital Letters  
Trace and copy.

B B D D

E E F F

H H I I

L L K K

M M N N

P P R R

T T C C

G G O O

Capital Letters  
Trace and copy.

Q

Q

A

A

V

V

W

W

X

X

Y

Y

Z

Z

J

J

U

U

S

S

A

A

A

A

T

T

T

T

W

W

W

W

## Master Your Name

Write your first, middle and last name neatly below.

---

---

---

Slowly copy your name from above. Maintain the size and keep the tops of the letters even.

---

## Name Scramble

How many words can you make out of your name?

---

---

---

---

---

---

---

---

---

---

## Spacing Out with Einstein's quotes.

Rewrite with proper spacing.

It'snotthatI'mso smart,it'sjustthatIstaywithproblemslonger.

---

---

---

---

---

---

---

---

The differencebetweenstupidityandgeniusisthatgeniushasitslimits.

---

---

---

Decode these quotes and then rewrite with proper spacing.

Ncrfbnjubarireznqrnzvfgnxrariregevrqnalguvatarj.

---

---

---

---

Tenivngvnbavfabgerfcbafoyrsbecrbcyrsnyyvavaybir.

---

---

---


---

A	B	C	D	E	F	G	H	I	J	K	L	M
N	O	P	Q	R	S	T	U	V	W	X	Y	Z

THE LETTER ABOVE IS THE LETTER BELOW AND VICE VERSA

## Make your own Genius

With your pencil make at least 20 dots on the page. Now connect them any way you want. Add eyes. Color.





## Genius Questionnaire

Practice filling in blanks by answering questions about your genius.

What is the name of your genius? \_\_\_\_\_

Where does your genius live? \_\_\_\_\_

What does your genius eat? \_\_\_\_\_

What is your genius's super power? \_\_\_\_\_

How does your genius get around? \_\_\_\_\_

## Numbers

Numbers follow the same rules as Capital letters.  
They sit on the line and are all the same height.

0 1 2 3 4 5 6 7 8 9

### Number Practice

1	1	1	2	2	2
3	3	3	4	4	4
5	5	5	6	6	6
7	7	7	8	8	8
9	9	9	0	0	0

Try these math problems. Line up numbers and keep them neat.			Sudoku Complete these Sudoku puzzles. Maintain your number legibility.																																									
<div>47</div> <div><u>x7</u></div>	<div>99</div> <div><u>x5</u></div>	<div>72</div> <div><u>x6</u></div>																																										
<div>123</div> <div><u>x17</u></div>	<div>776</div> <div><u>x26</u></div>	<div>456</div> <div><u>x89</u></div>																																										
<div>578241</div> <div><u>x 357</u></div>	<div>498821</div> <div><u>x 750</u></div>	<div>455209</div> <div><u>x 271</u></div>																																										
			<table><tr><td>1</td><td></td><td>3</td><td></td><td>4</td><td></td></tr><tr><td></td><td>6</td><td></td><td>2</td><td></td><td>3</td></tr><tr><td></td><td>4</td><td>6</td><td>3</td><td></td><td>1</td></tr><tr><td>3</td><td></td><td>2</td><td>4</td><td>6</td><td></td></tr><tr><td>2</td><td></td><td>1</td><td></td><td>5</td><td></td></tr><tr><td></td><td>5</td><td></td><td>1</td><td></td><td>2</td></tr></table>						1		3		4			6		2		3		4	6	3		1	3		2	4	6		2		1		5			5		1		2
1		3		4																																								
	6		2		3																																							
	4	6	3		1																																							
3		2	4	6																																								
2		1		5																																								
	5		1		2																																							