

# Big 5 European Leagues Players Analysis

Includes stats for 2019-20 to 2021-22 seasons

Bundesliga

La Liga

Ligue 1

Premier League

Serie A



Intro

Season Summary

Attacking Analysis

Passing Analysis

Possession Analysis

Creativity Analysis

Defensive Analysis

# Season Summary

## Top Non-Penalty Goals

Robert Lewandowski (Bayer...

30

## Top NP Goals + Assts per 90

Kylian Mbappé (Paris S-G)

1.22

## Top Pass Completion %\*

Presnel Kimpembe (Paris S-...

96.80

## Top Successful Dribble %\*\*

Sergio Busquets (Barcelona)

90.00

Club

All

League

All

Season

2021-2022

# Leaders

Home



## Goals

Player	Goals
Robert Lewandowski (Bayern Munich)	35
Kylian Mbappé (Paris S-G)	28
Ciro Immobile (Lazio)	27
Karim Benzema (Real Madrid)	27
Wissam Ben Yedder (Monaco)	25

## Assists

Player	Assists
Thomas Müller (Bayern Munich)	18
Kylian Mbappé (Paris S-G)	17
Domenico Berardi (Sassuolo)	14
Lionel Messi (Paris S-G)	14
Christopher Nkunku (RB Leipzig)	13
Marco Reus (Dortmund)	13
Mohamed Salah (Liverpool)	13

## Goals + Assists

Player	Goals + Assists
Kylian Mbappé (Paris S-G)	45
Karim Benzema (Real Madrid)	39
Robert Lewandowski (Bayern Munich)	38
Mohamed Salah (Liverpool)	36
Christopher Nkunku (RB Leipzig)	33

## Goals per 90

Player*	Goals/90
Robert Lewandowski (Bayern Munich)	1.07
Erling Haaland (Dortmund)	1.04
Patrik Schick (Leverkusen)	1.04
Karim Benzema (Real Madrid)	0.94
Ciro Immobile (Lazio)	0.90

## Assists per 90

Player*	Assists/90
Ousmane Dembélé (Barcelona)	0.83
Thomas Müller (Bayern Munich)	0.63
Paul Pogba (Manchester Utd)	0.60
Lionel Messi (Paris S-G)	0.59
Dejan Kulusevski (Tottenham)	0.57

## Goals + Assists per 90

Player*	Goals + Assts/90
Erling Haaland (Dortmund)	1.41
Karim Benzema (Real Madrid)	1.35
Kylian Mbappé (Paris S-G)	1.34
Mohamed Salah (Liverpool)	1.17
Patrik Schick (Leverkusen)	1.17

## xG

Player	xG
Robert Lewandowski (Bayern Munich)	32.6
Karim Benzema (Real Madrid)	23.5
Kylian Mbappé (Paris S-G)	23.4
Ciro Immobile (Lazio)	22.2
Mohamed Salah (Liverpool)	21.8

## Tackles Won

Player	Tackles Won
Christian Nørgaard (Brentford)	80
Alfonso Espino (Cádiz)	78
Benjamin André (Lille)	78
Javi Galán (Celta Vigo)	77
Laurent Abergel (Lorient)	73

## npxG per 90

Player*	npxG/90
Robert Lewandowski (Bayern Munich)	0.88
Patrik Schick (Leverkusen)	0.71
Arnaut Groeneveld (Villarreal)	0.62
Moussa Dembélé (Lyon)	0.62
Diogo Jota (Liverpool)	0.61
Erling Haaland (Dortmund)	0.61
Kylian Mbappé (Paris S-G)	0.61

\*Minimum 30 mins played per squad game to qualify as a leader

\*\*Minimum .5 dribbles attempted per squad game to qualify as a leader

# Attacking Analysis

Player

Kylian Mbappé (Paris S-G)

FRA

Country

22

Age

FW

Position

1998

Born

Kylian Mbap...

Paris S-G

Player

Club

Clubs Played For

All

Matches Played

35

Starts

34

Minutes played

3023

90s played

33.60

Goals

28

Assists

17

Yellow Cards

10

Red Cards

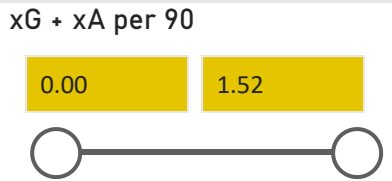
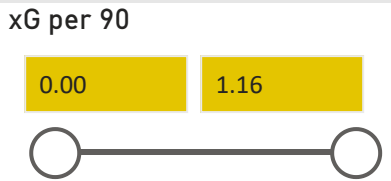


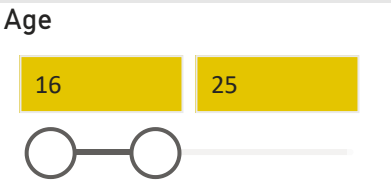
0

League

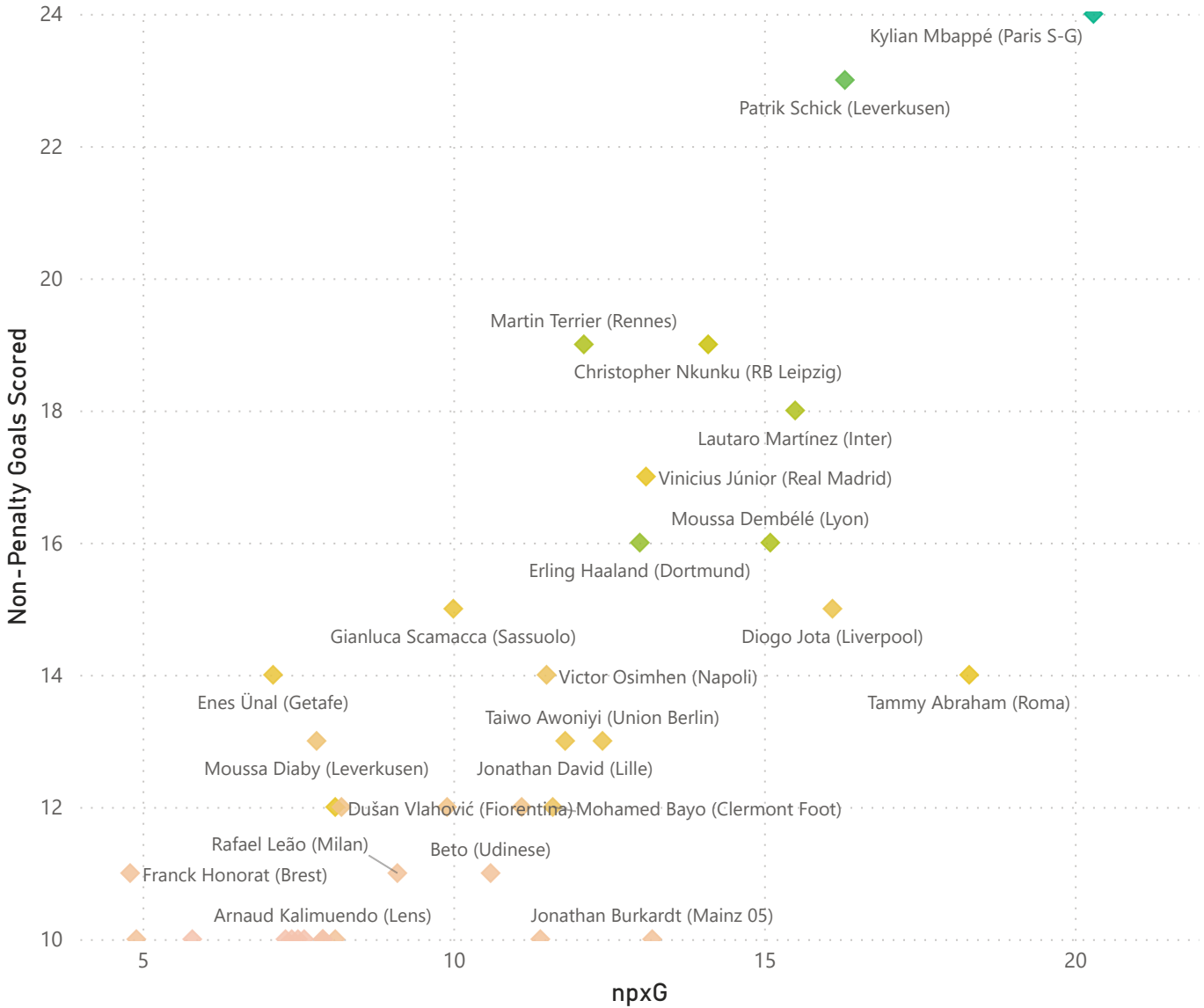
All

Season

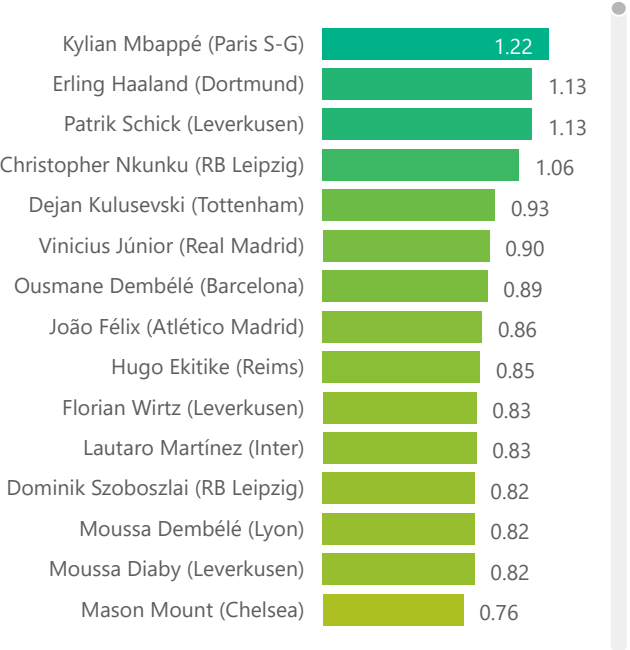
2021-2022



npxG and Non-Penalty Goals Scored by Player\*



Non-Penalty Goals + Assists per 90 by Player\*



Home



\*Minimum 30 mins played per squad game to qualify as a leader

Passing Analysis

Player

Rúben Dias (Manchester C... ▾

POR

Country

24

Age

DF

Position

1997

Born

Rúben Dias Manchester ...

Player Club

Clubs Played For

All ▾

Matches Played

29

Starts

27

Assists

4

xA

2.40

Total Pass Cmp%

94.3

Long Pass Cmp%

86.4

Med Pass Cmp%

97.1

Short Pass Cmp%

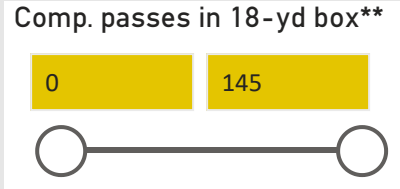

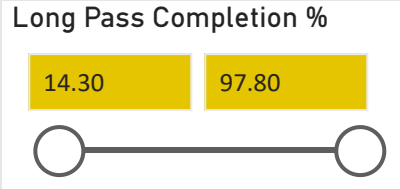
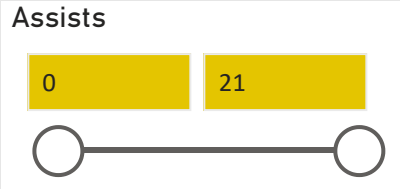
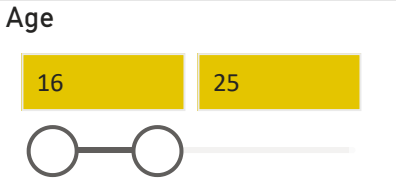
95.3

League

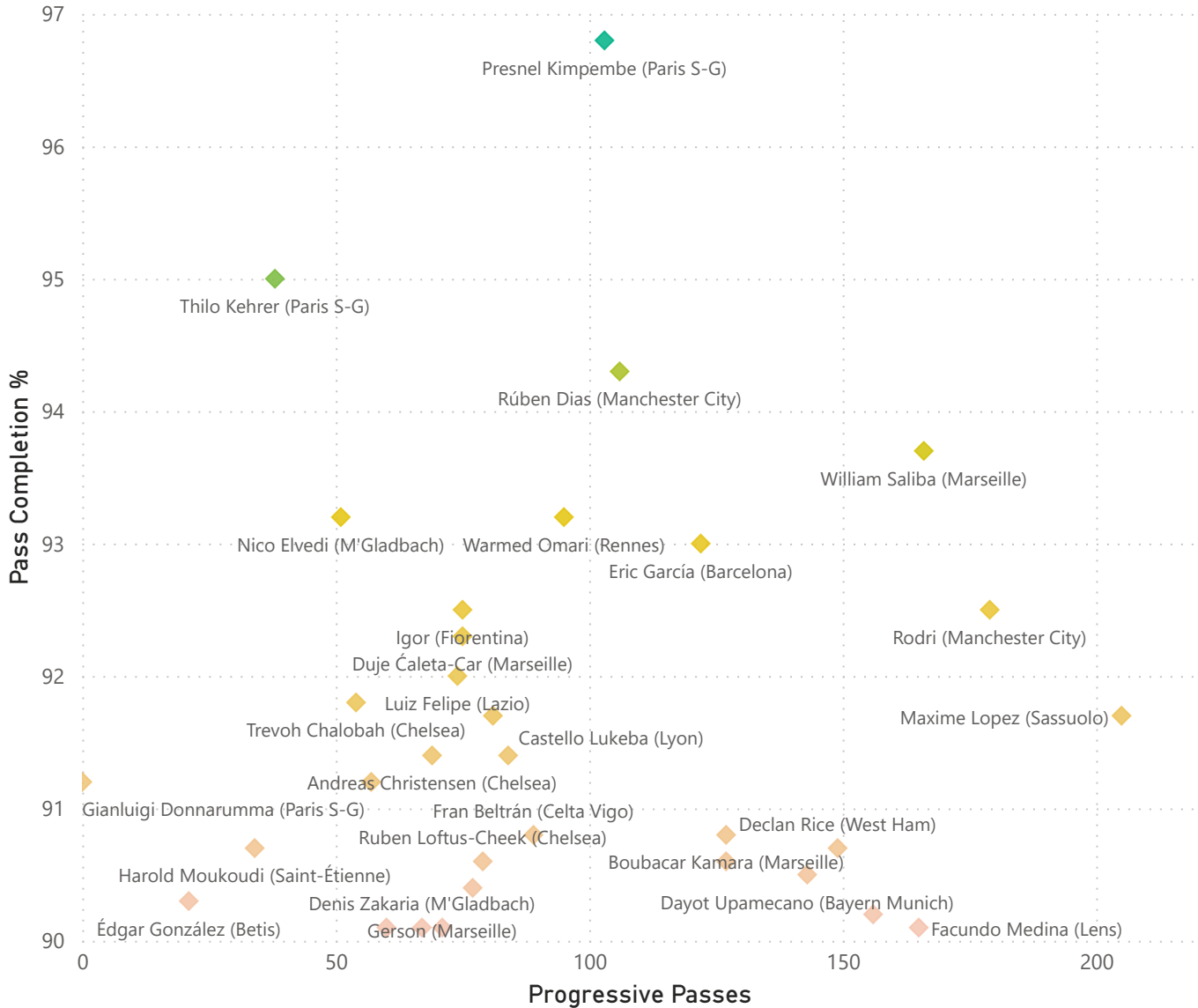
All ▾

Season

2021-2022 ▾



Progressive Passes and Pass Completion % by Player\*



Assists minus xG Assisted (A-xA)

Harvey Barnes (Leicester City)	6.0
Ousmane Dembélé (Barcelona)	5.2
Dayot Upamecano (Bayern Mu...	4.6
Kylian Mbappé (Paris S-G)	4.6
Dejan Kulusevski (Tottenham)	4.5
Jarrod Bowen (West Ham)	4.3
Jorge de Frutos (Levante)	3.7
Rafael Leão (Milan)	3.7
Bryan Mbeumo (Brentford)	3.4
Jude Bellingham (Dortmund)	3.4
Julian Brandt (Dortmund)	3.3
Mason Mount (Chelsea)	3.3
Reece James (Chelsea)	3.3
James Maddison (Leicester City)	3.2
Boulaye Dia (Villarreal)	3.1

Long Pass Completion % - Passes longer than 30 yards  
Key Passes - Passes that directly lead to a shot (assisted shots)  
Progressive Passes - Completed passes that move the ball towards the opponent's goal at least 10 yards from its furthest point in the last six passes, or any completed pass into the penalty area. Excludes passes from the defending 40% of the pitch

\*Minimum 30 mins played per squad game to qualify as a leader  
\*\*Not including set pieces



Possession Analysis

Player

William Saliba (Marseille)

FRA Country  
20 Age  
DF Position  
2001 Born

William Saliba Marseille  
Player Club

Clubs Played For

All

Matches Played 36  
Starts 36

Goals 0  
Assists 0

Tackles Won 42  
Aerials Won % 61.6

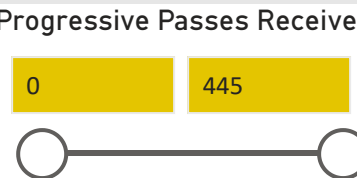
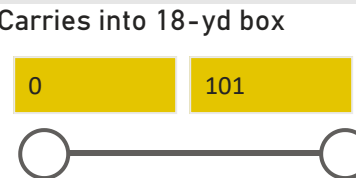
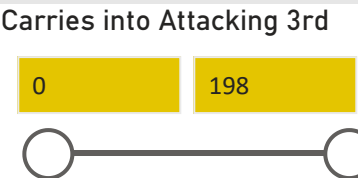
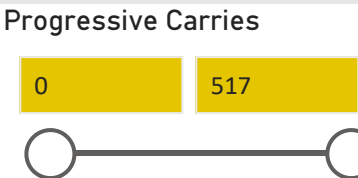
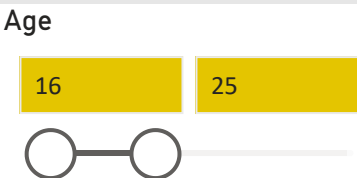
Succ Dribble % 73.0  
Total Touches 3351

League

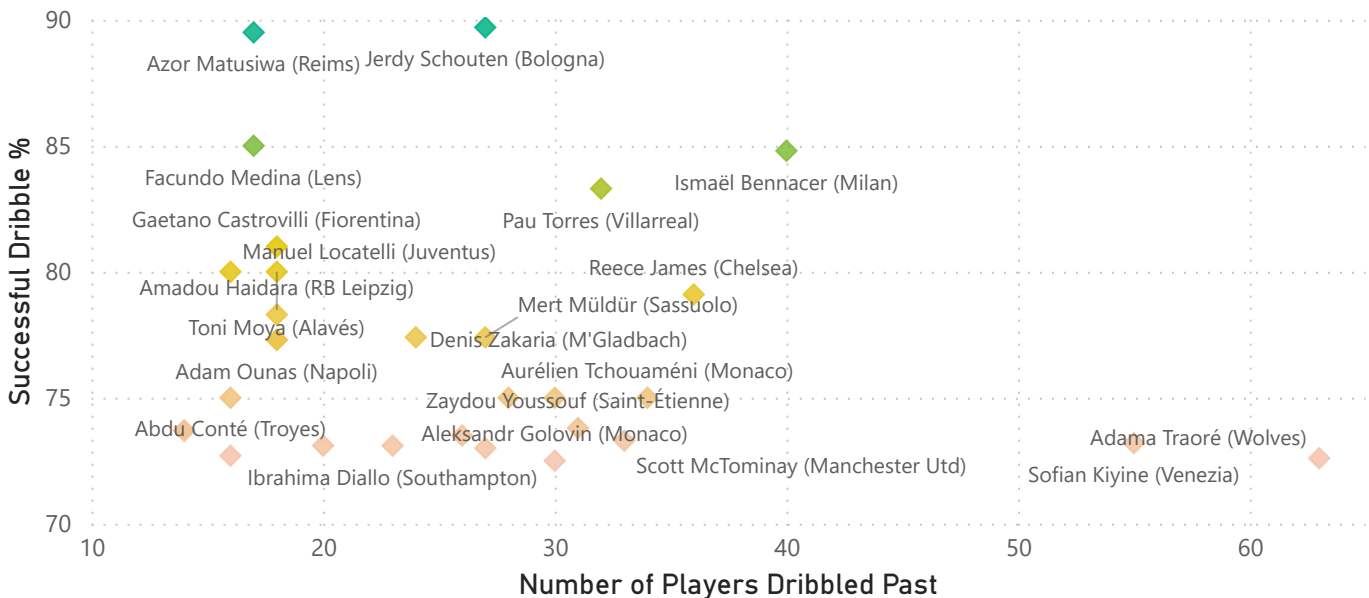
All

Season

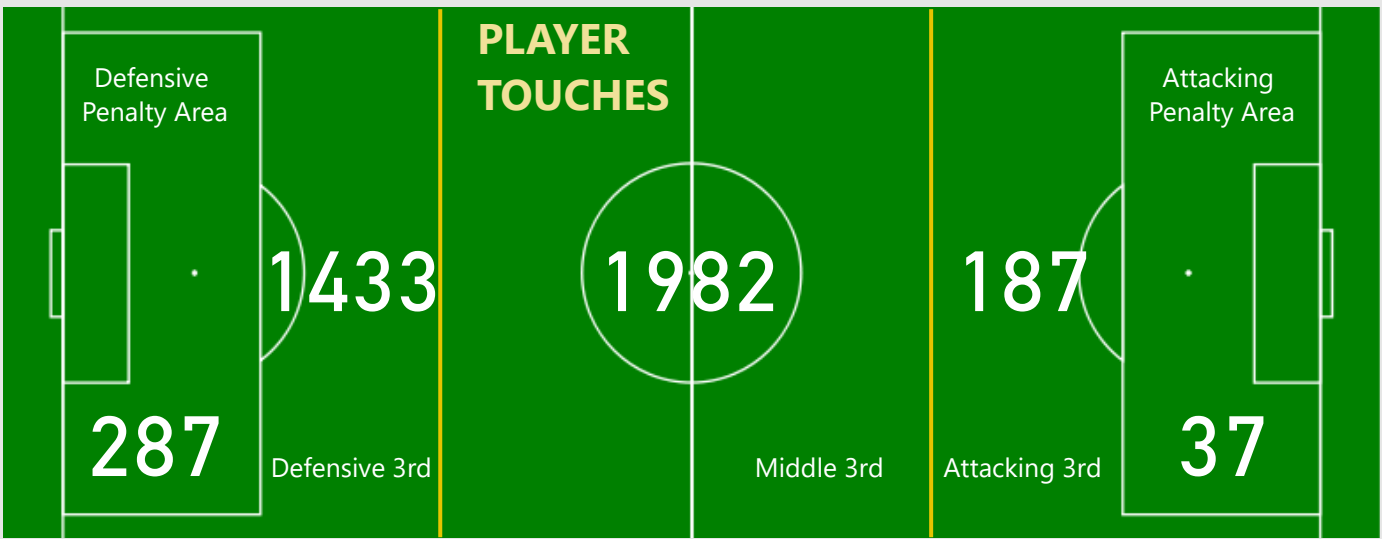
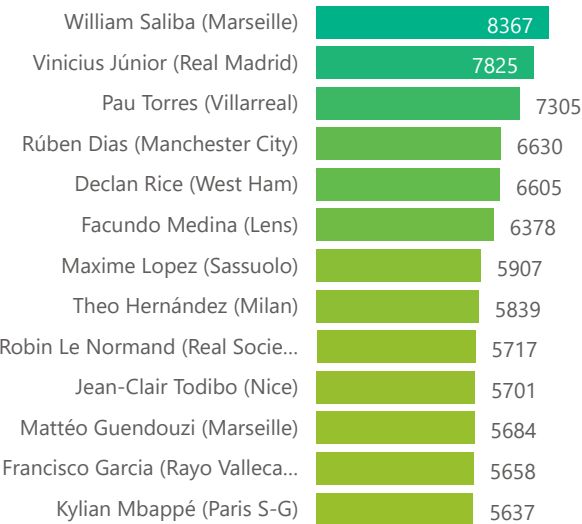
2021-2022



Number of Players Dribbled Past and Successful Dribble % by Player\*\*



Progressive Distance (in yds) (excl. GK)



Progressive Carries - Carries that move the ball towards the opponent's goal at least 5 yards, or any carry into the penalty area. Excludes carries from the defending 40% of the pitch

Progressive Passes Received - Completed passes that move the ball towards the opponent's goal at least 10 yards from its furthest point in the last six passes, or any completed pass into the penalty area. Excludes passes from the defending 40% of the pitch

Succ Dribble % - Percentage of Dribbles Completed Successfully

Aerials Won % - Percentage of Aerial Duels Won

Home

\*Minimum 30 mins played per squad game to qualify as a leader  
\*\*Minimum .5 dribbles attempted per squad game to qualify as a leader

# Creativity Analysis

Player

Kylian Mbappé (Paris S-G)

FRA  
Country  
22  
Age  
FW  
Position  
1998  
Born

Kylian Mbap... Paris S-G

Player Club

Clubs Played For

All

Matches Played Starts

35 34

Minutes played 90s played

3023 33.60

Goals Assists

28 17

GCA per 90 SCA per 90

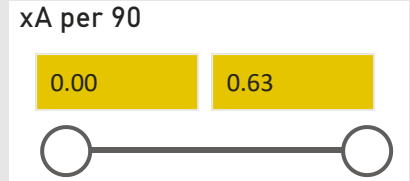
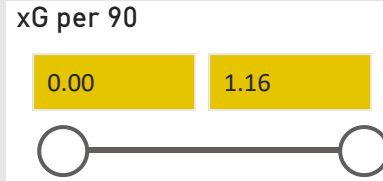


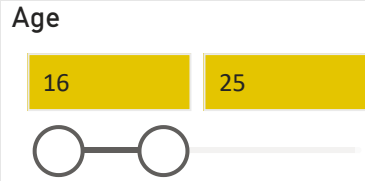
1.13 5.12

League

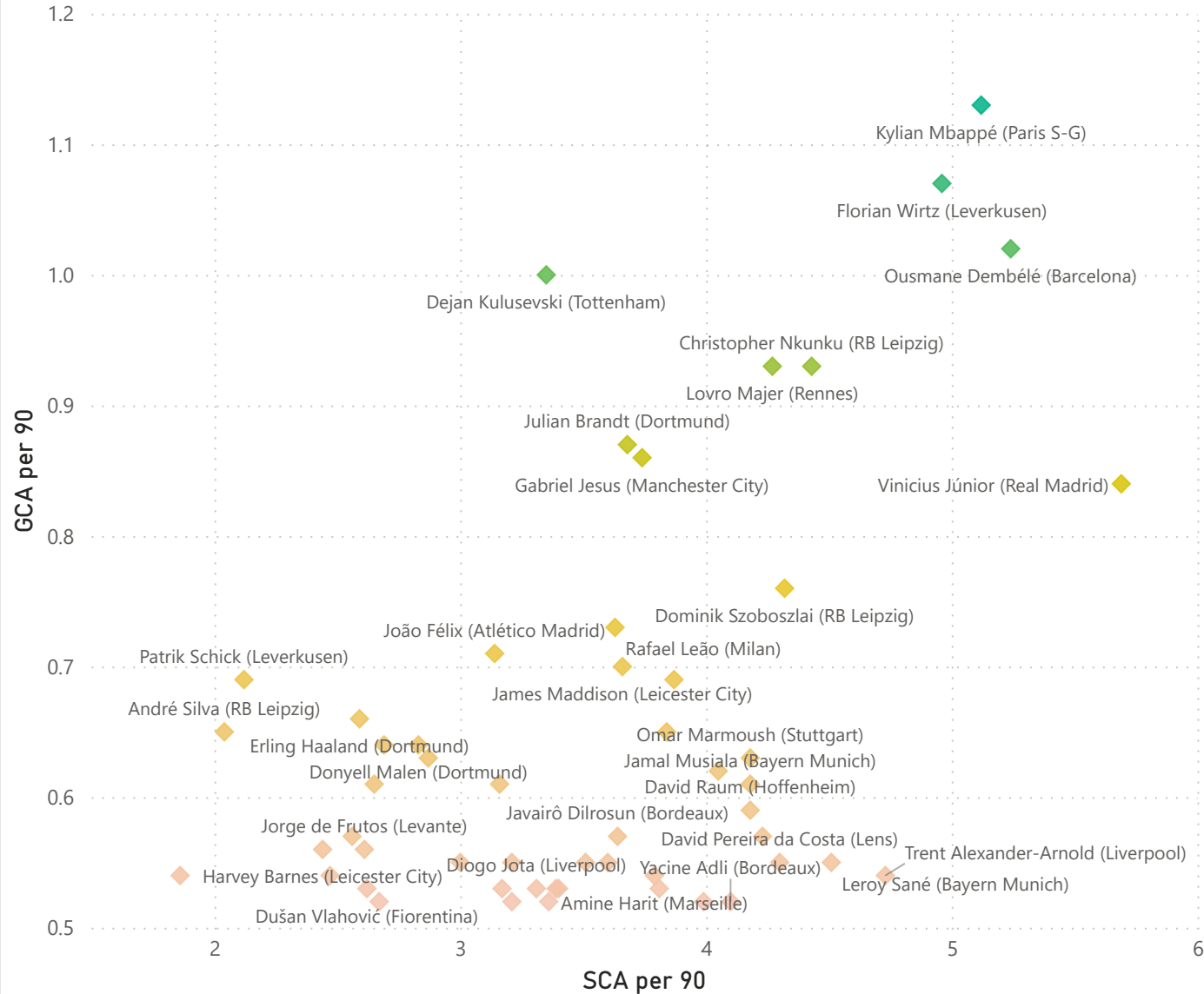
All

Season


2021-2022



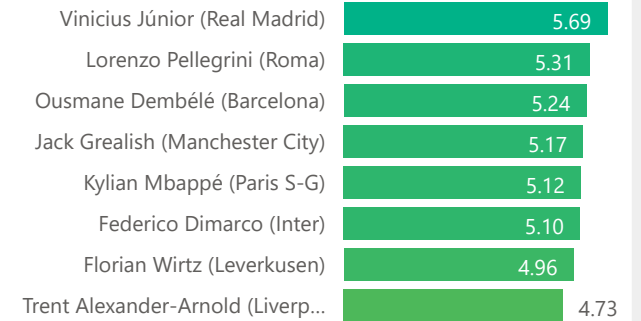
SCA per 90 and GCA per 90 by Player\*



GCA per 90 by Player\*



SCA per 90 by Player\*



Home



\*Minimum 30 mins played per squad game to qualify as a leader

# Defensive Analysis

Player  
Marc Cucurella (Brighton)

ESP  
Country  
DF  
Position

23  
Age  
1998  
Born

Marc Cucure...  
Player  
Brighton  
Club

Clubs Played For

All

Matches Played  
35

Starts  
35

Succ Pressure %  
37.60

Succ Tackle %  
62.30

Succ Dribble %  
52.5

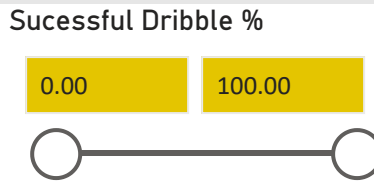
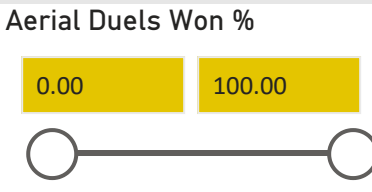
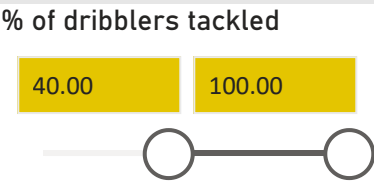
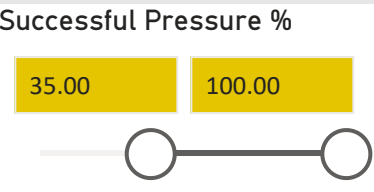
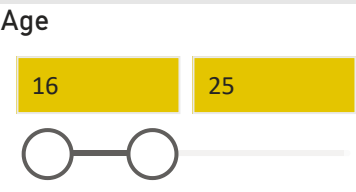
Aerials Won %  
54.0

Fouls Committed  
35

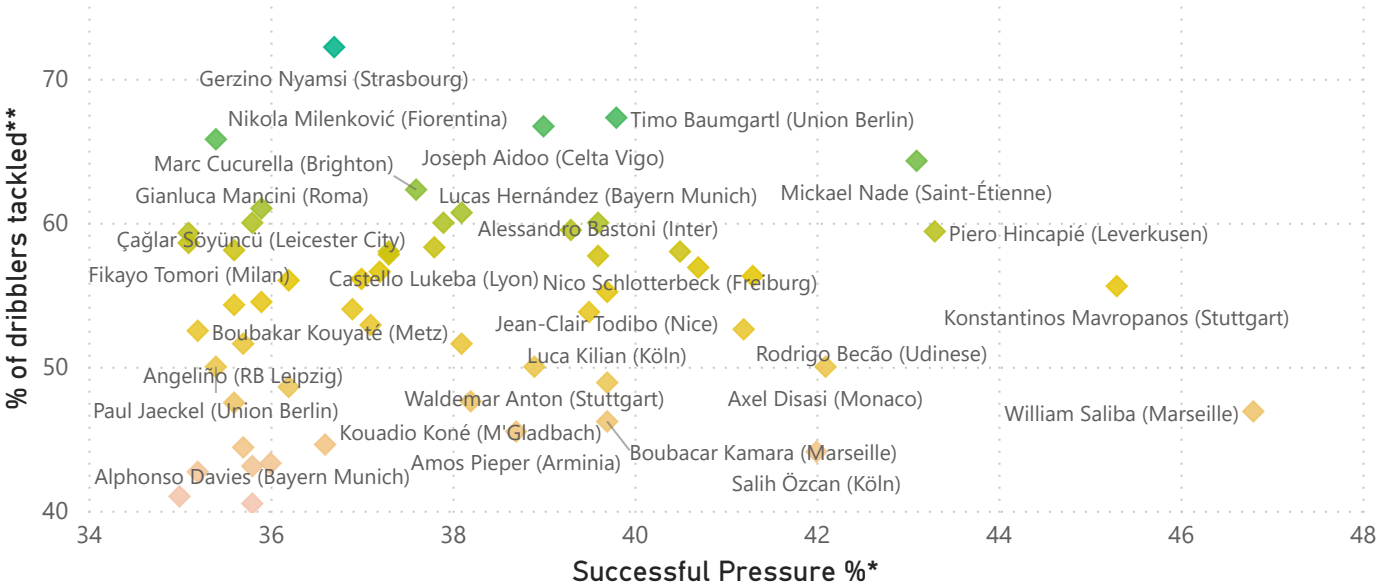
Fouls Drawn  
36

League  
All

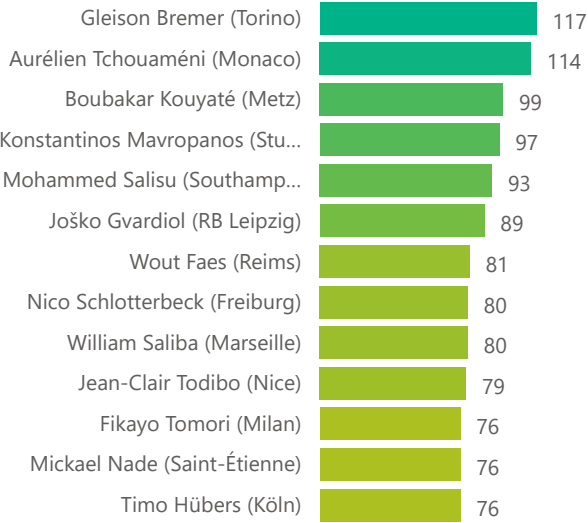
Season  
2021-2022



Successful Pressure %\* and % of dribblers tackled\*\* by Player



Interceptions by Player



Pressures - Number of times applying pressure to opposing player who is receiving, carrying or releasing the ball.  
Tackles - Number of players tackled  
Successful Pressure % - Percentage of time the squad gained possession within five seconds of applying pressure.  
% of dribblers tackled or Succ Tackle % - Dribblers tackled successfully divided by dribblers tackled successfully plus times dribbled past

Home



\*Minimum 6.44 pressures per squad game to qualify as a leader  
\*\*Minimum .625 dribbles contested per squad game to qualify as a leader