

SUPERSTORES SALES DASHBOARD

Central

East

South

West

TOTAL ORDERS

5K

SALES

341K

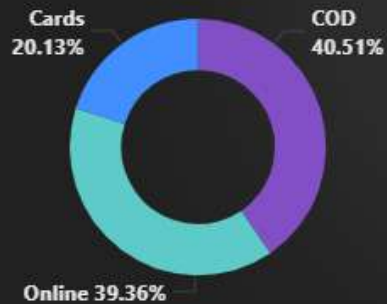
PROFIT

27K

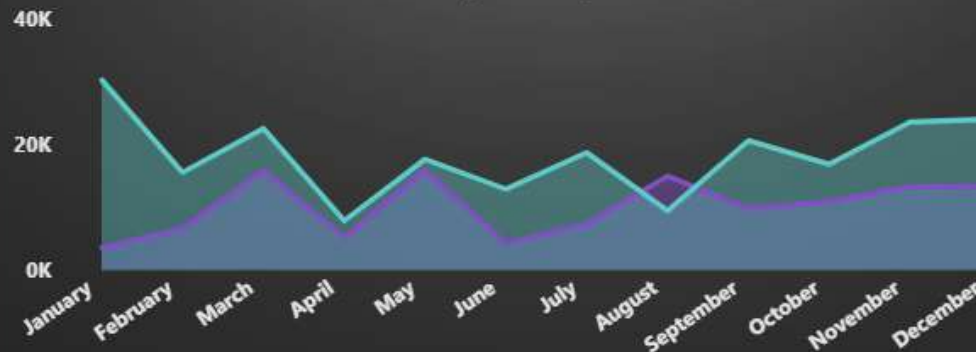
Avg. Delivery Day

13

Sales by Mode of Payment



Monthly Sales by YOY



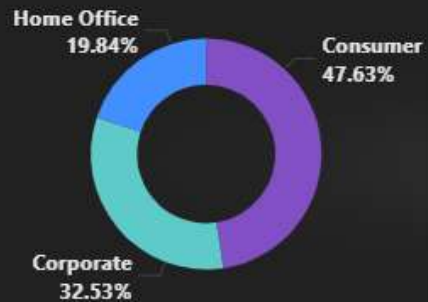
Sales by Category



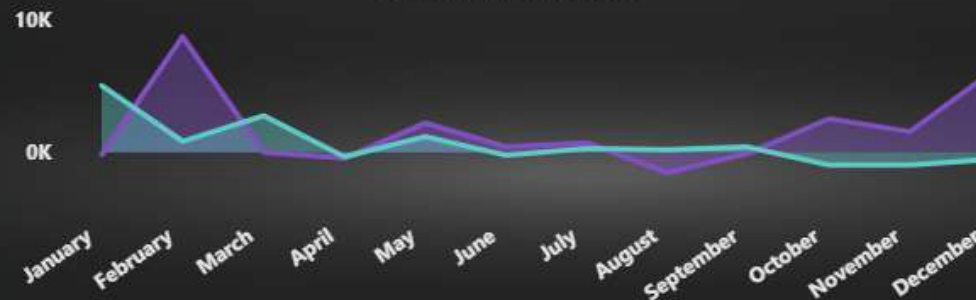
Sales by Ship Mode



Sales by Consumer Type



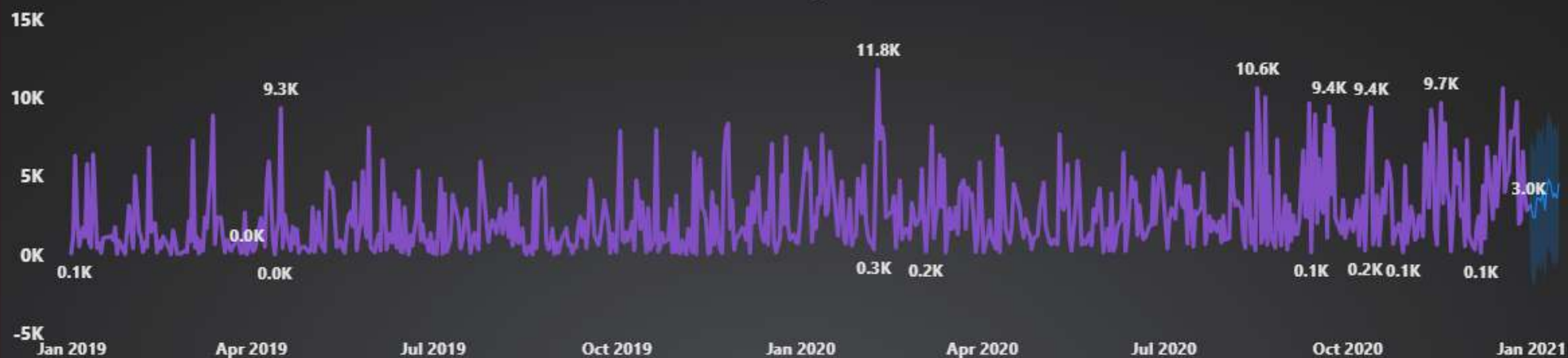
Monthly Profit by YOY



Sales bySub-Category



Sum of Sales by Order Date



Sales by Order Date



SUPERSTORE SALES DASHBOARD

Central

East

South

West

TOTAL
ORDERS
7K

SALES
522K

PROFIT
68K

Avg. Days
For Delivery
9

Sales by Category

Office Sup...



0.20M

Technology



0.16M

Furniture



0.16M

Sales by Shipping Mode

Standard Class



0.29M

Second Class



0.10M

First Class



0.09M

Same Day



0.04M

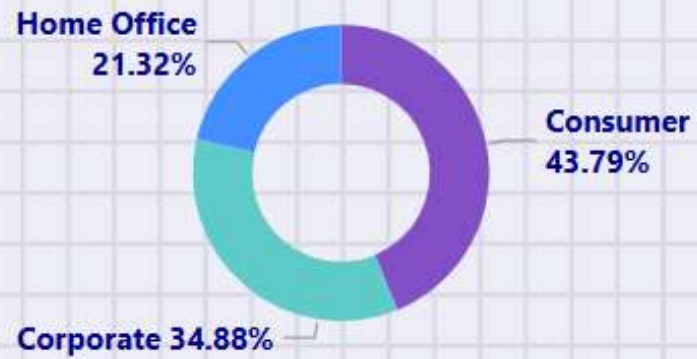
Sales by Sub-Category



Sales by Sub-Category



Sales by Consumer Type



Sales by Mode of Payment

