

VRINDA STORE DASHBOARD

TOTAL SALES

21.18M

TOTAL ORDERS

28.47K

TOTAL QTY

31K

QUARTERLY SALES

Qtr 1

Qtr 2

Qtr 3

Qtr 4

MONTHLY SALES

January

February

March

April

May

June

July

August

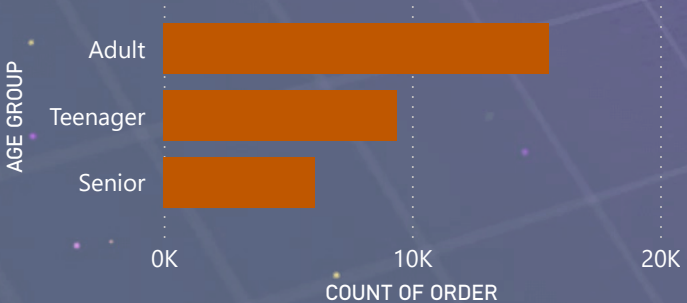
September

October

November

December

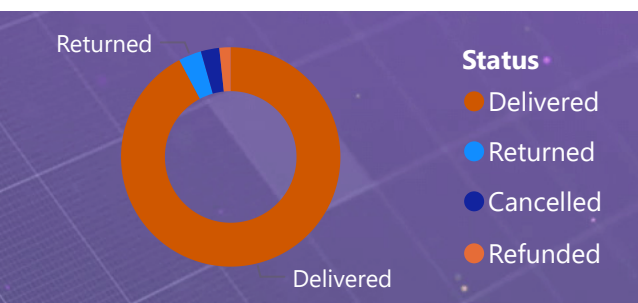
COUNT OF ORDER BY AGE GROUP



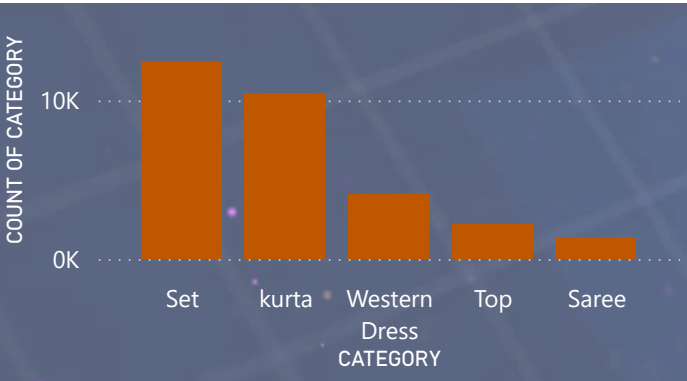
ORDER BY GENDER



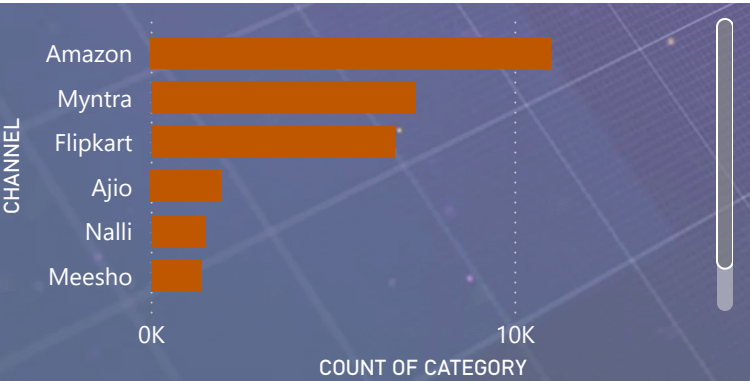
ORDER STATUS



Count of Order by Category



Count of Category by Channel



ORDER BY CITIES

