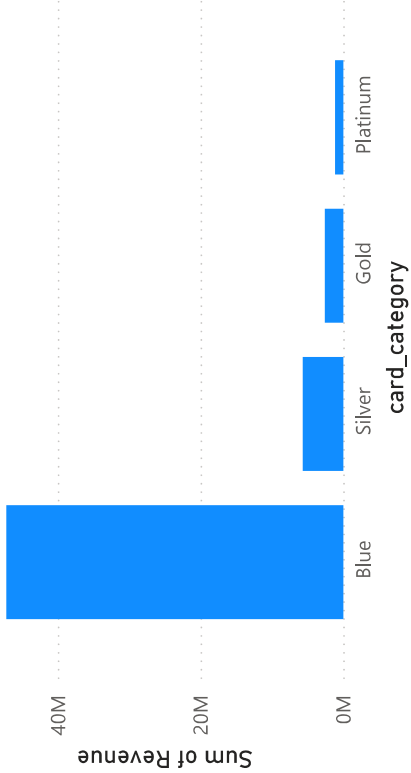


week_num	week_num2	Sum of Revenue	Current_week_Revenue	Previous_week_Revenue	WoW_revenue
Week-1	1	1035629	10,35,629.32		
Week-2	2	1053089	10,53,088.81	10,35,629.32	1.69%
Week-3	3	1148250	11,48,249.80	10,53,088.81	9.04%
Week-4	4	1071919	10,71,919.27	11,48,249.80	-6.65%
Week-5	5	1064578	10,64,577.97	10,71,919.27	-0.68%
Week-6	6	1121745	11,21,745.13	10,64,577.97	5.37%
Week-7	7	1099909	10,99,909.39	11,21,745.13	-1.95%
Week-8	8	1071542	10,71,542.29	10,99,909.39	-2.58%
Week-9	9	1093502	10,93,501.86	10,71,542.29	2.05%
Week-10	10	987820	9,87,820.46	10,93,501.86	-9.66%
Week-11	11	1131281	11,31,280.79	9,87,820.46	14.52%
Week-12	12	1106533	11,06,532.92	11,31,280.79	-2.19%
Week-13	13	978565	9,78,564.76	11,06,532.92	-11.56%
Week-14	14	1003844	10,03,843.69	9,78,564.76	2.58%
Week-15	15	1056485	10,56,484.86	10,03,843.69	5.24%
Week-16	16	1082609	10,82,608.69	10,56,484.86	2.47%
Week-17	17	978441	9,78,441.30	10,82,608.69	-9.62%
Total		56517011	12,01,600.58	9,33,134.43	28.77%

Sum of Revenue by card_category



Credit Card Transaction Report

57M

46M

8M

667K

week_start_date

All


Q4

Q3

Q2

Q1

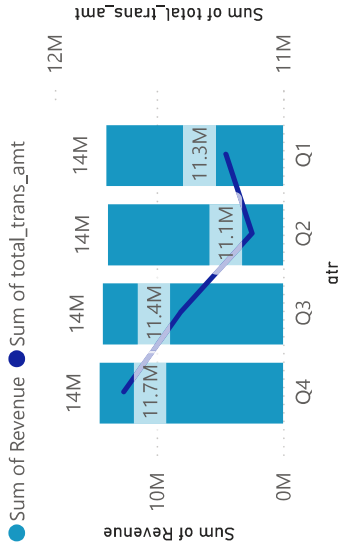
Sum of Revenue by card_category



F

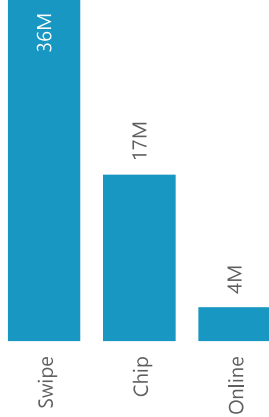
M

Qtr Revenue and total transaction amount

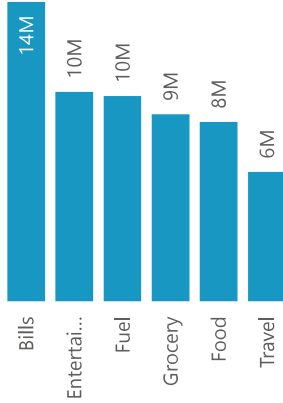


card_category	Sum of Revenue	Sum of total_trans_amt
Blue	47188612	378407
Gold	2533682	20913
Platinum	1135608	9533
Silver	5659109	46475
Total	56517011	455330

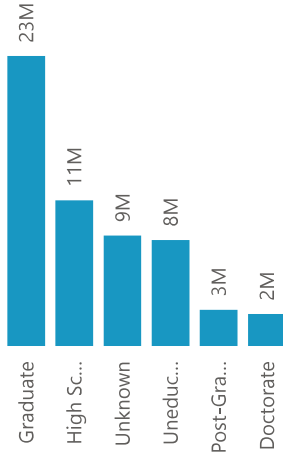
Revenue by use_chip



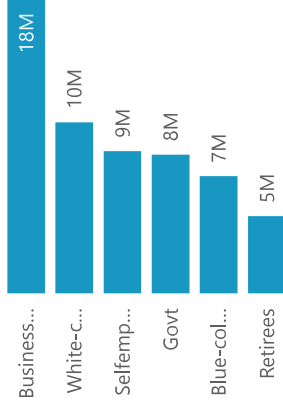
Revenue by exp_type



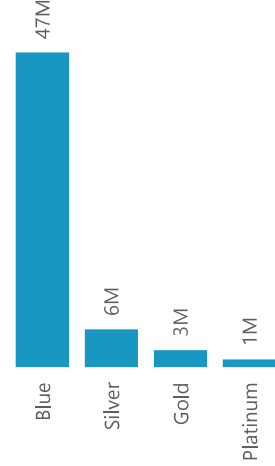
Revenue by education_level



Revenue by customer_job



Revenue by card_category



Credit Card Customer Report

Revenue

57M

Intrest

7.98M

Income

588M

CSS

3.19

week_start_date

All

M

31M

F

26M

Blue

customer_jobSum of RevenueSum of income

Blue-collar704060673516911

Businessman17697472190350431

Govt833553490834727


Retirees461744849619308

Selfemployeed854282677659931

White-collar10283124105618475

Total56517011587599783

Revenue by week



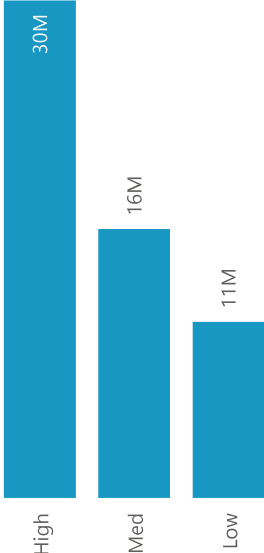
Q4

Q3

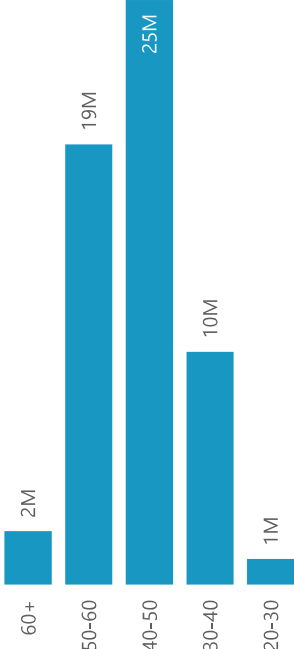
Q2

Q1


Revenue by IncomeGroup



Revenue by Age Group



Revenue by Marital status



Sum of Revenue by week_num2

