

Credit Card Transaction Report

Week

All

Revenue

55M

Total transaction

45M

Total Interest Earned

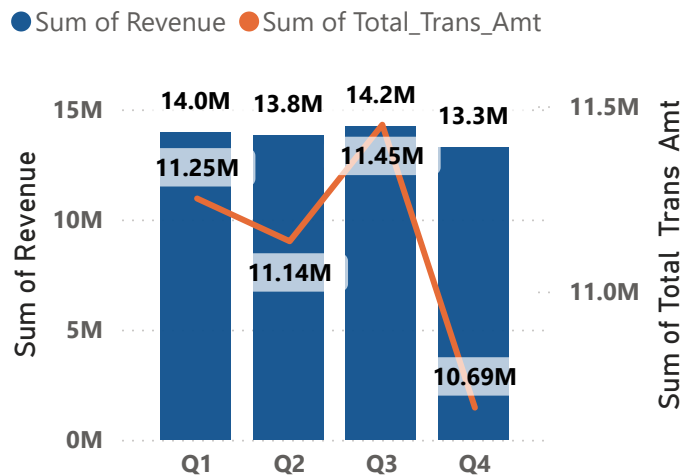
7.84M

Count

656K

Card_Category	Sum of Revenue	Sum of Total_Trans_Amt	Sum of Interest_Earned
Blue	46139398	36957875	6,495,887.74
Gold	2454072	2024078	373,784.16
Platinum	1135608	953314	161,629.05
Silver	5586332	4586746	812,081.28
Total	55315410	44522013	7,843,382.23

QTR Revenue and total Transaction count



Q4

796.68M

Q3

734.04M

Q2

715.38M

Q1

710.63M

F

739.07M

M

738.93M

Silver

740.41M

Blue

738.99M

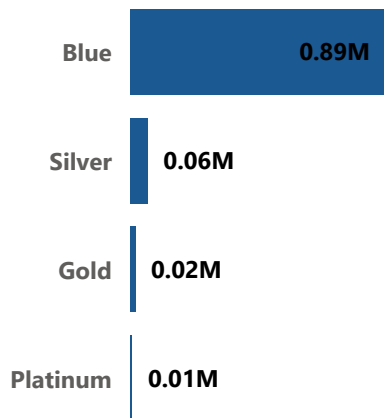
Gold

738.42M

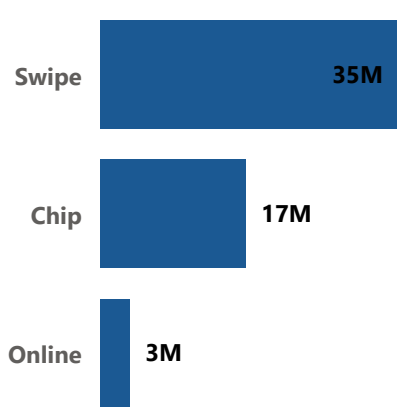
Platinum

729.88M

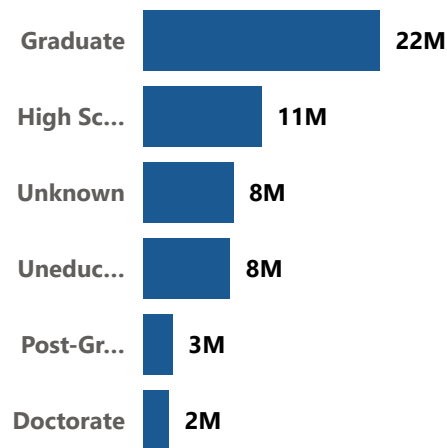
Revenue by Card Category



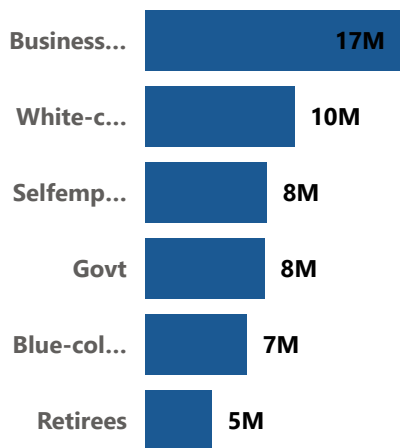
Revenue by Mode of Payment



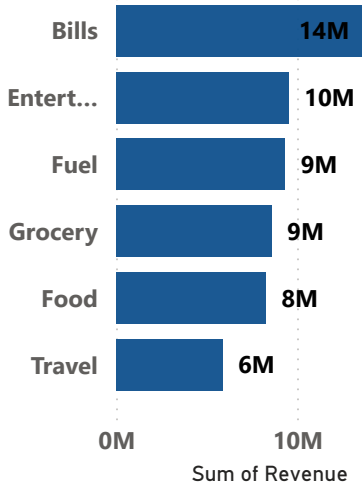
Revenue by Education Level



Revenue by Customer Job



Revenue by Expenditure type



Credit Card Transaction Report

Week

All

Revenue

55M

Total
transaction

45M

Income

576M

CSS

3.19

Customer_Job	Sum of Revenue	Sum of Income	Sum of Interest_Earned
--------------	----------------	---------------	------------------------

Govt	8111701	88773989	1,160,016.37
------	---------	----------	--------------

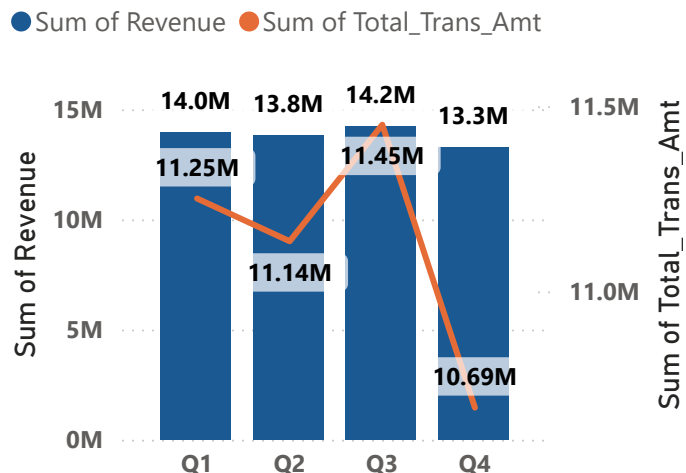
Retirees	4535184	48675030	630,359.24
----------	---------	----------	------------

Selfemployed	8261758	75313288	1,119,741.81
--------------	---------	----------	--------------

White-collar	10114656	103930055	1,441,073.93
--------------	----------	-----------	--------------

Total	55315410	575914439	7,843,382.23
--------------	-----------------	------------------	---------------------

QTR Revenue and total Transaction count



Q4

796.68M

Q3

734.04M

Q2

715.38M

Q1

710.63M

F

739.07M

M

738.93M

Silver

740.41M

Blue

738.99M

Gold

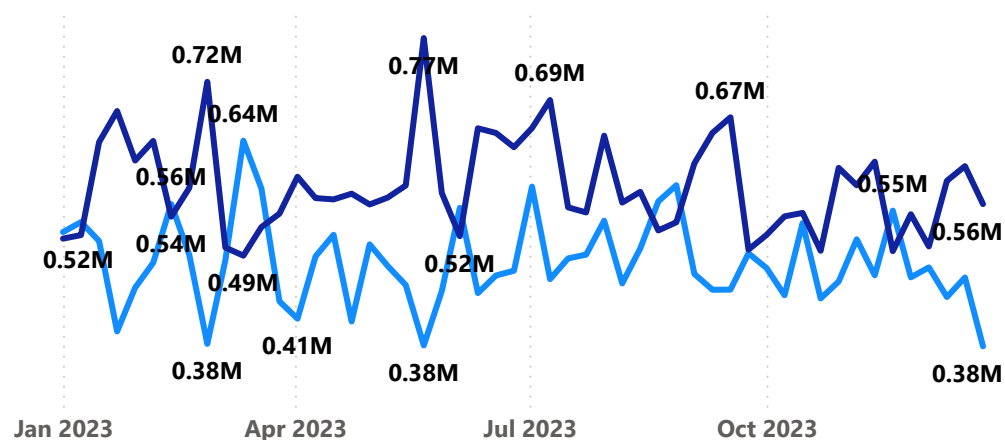
738.42M

Platinum

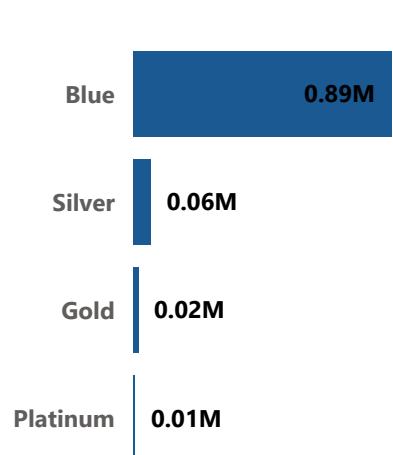
729.88M

Revenue by Week

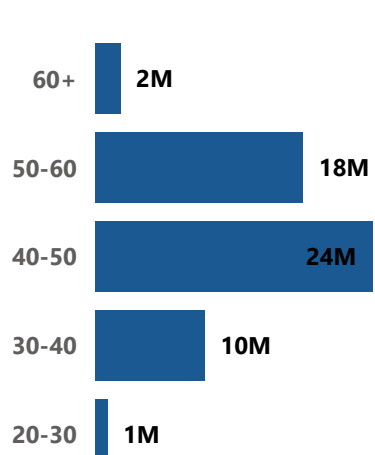
Gender ● F ● M



Revenue by Card Category



Revenue by Age group



Revenue by Customer Job

