



## Banking Dashboard

LOAN ANALYSIS

DEPOSIT ANALYSIS

SUMMARY

Joining Year

2013

2018

2019

2020

2021

Gender

Female

Male

Total Clients

3000



Total Loan

4.38bn



Total Deposit

3.77bn



Checking Accounts

963.28M



Savings Account

698.73M



Business Lending

2.60bn



[HOME](#)[LOAN ANALYSIS](#)[DEPOSIT ANALYSIS](#)[SUMMARY](#)

2013

2018

2019

2020

2021

## Banking relationship

Commercial

Institutional

Private Bank

Retail

## Gender

Female

Male

## Institutional Advisor

All

## Total Deposit

3.77bn

## Bank Deposit

2.01bn

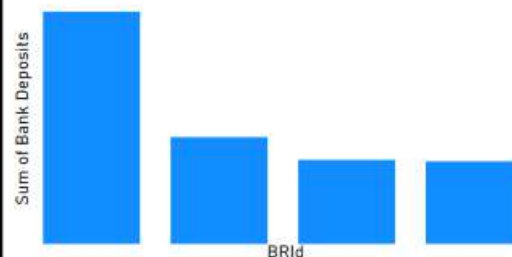
## Savings Account Amt

698.73M

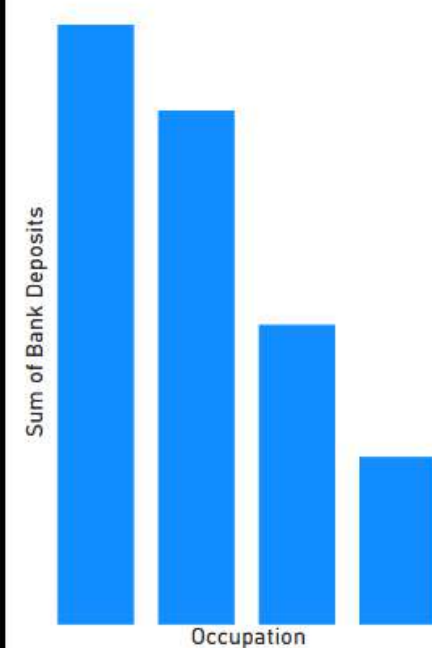
## Checking Account Amt

963.28M

## Bank Deposit by BR



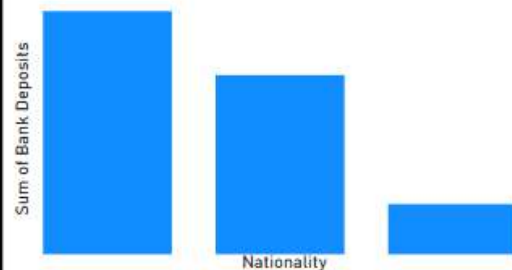
## Bank Deposit by Occupation



## Bank Deposit by Income Band



## Bank Deposit by Nationality



[HOME](#)[LOAN ANALYSIS](#)[DEPOSIT ANALYSIS](#)[SUMMARY](#)

2013

2018

2019

2020

2021

Banking relationship

Commercial

Institutional

Private Bank

Retail

Gender

Female

Male

Institutional Advisor

All

Total Loan

4.38bn

Bank Loan

1.77bn

Business Lending

2.60bn

CC Balance

9.53M


Bank Loan by BR

Sum of Bank Loans

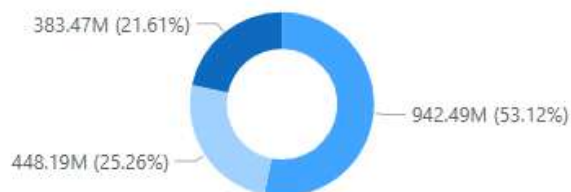


Bank Loan by Occupation

Sum of Bank Loans



Bank Loan by Income Band



Income Band

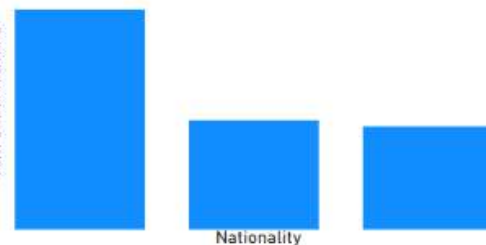
Med

Low

High

Bank Loan by Nationality

Sum of Bank Loans



Nationality

Occupation