

ADVANCE SOFTWARE ENGINEERING

Pratap Rao (20)

WIREFRAME FOR LOGIN



A wireframe for a login page. The page is titled "LOGIN" at the top center. Below the title, there are two input fields: one for "username" and one for "password". The "password" label is in an italicized font. Below the input fields, there are two buttons: "login" and "register". The entire form is enclosed in a blue border, and the background is dark gray.

This is the login page. If you are registered user you can login or else you will have to register.

WIREFRAME FOR REGISTER

The wireframe shows a registration form with the following elements:

- Title:** Register
- Fields:**
 - NAME: Text input field
 - Last name: Text input field
 - Email ID: Text input field
 - password: Text input field
- Action:** Register button

This is the registration page. You have to provide your details to get register and then you will be able to login

WIREFRAME FOR HOME PAGE

HOME PAGE

source

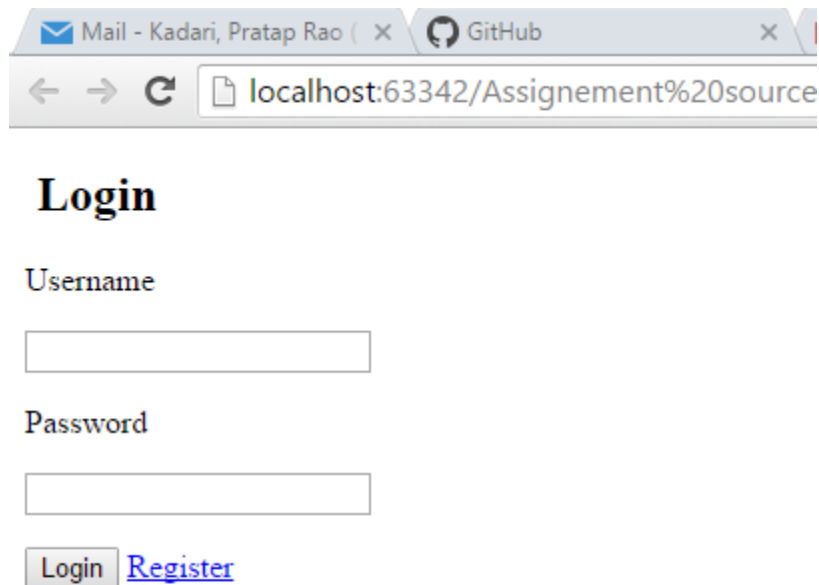
GET DIRECTIONS

destination

source
weather

destination
weather

This is the home page. Here you give the source and destination. After you click the GET DIRECTION you are provided with the directions and weather conditions.



Mail - Kadari, Pratap Rao (X) GitHub X

← → ↻ 📄 localhost:63342/Assignement%20source

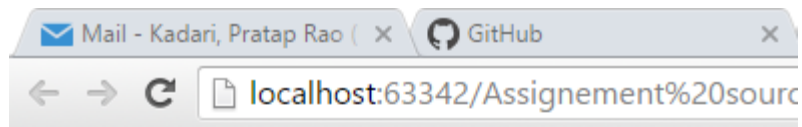
Login

Username

Password

Login [Register](#)

This is the screenshot for login page. You could login here or register from here.



Register

First name

Last name

Username

Password


Register

[Cancel](#)

This is the registration page. You have the fields for first name , last name, username , password.

Home Page


MapSatellite



Long Beach, CA

56°F

Light Rain


WEATHER
UNDERGROUND

click for full forecast

Kansas City, MO

47°F

Clear

WEATHER
UNDERGROUND

The current home page shows the weather and directions for the source and destination.