



Credit Card Transaction Report

Total Revenue
55M

Total Interest
8M

Transaction
Amount
45M

Transaction
Count
656K

Select Quarter Here

Q4

Q3

Q2

Q1

Select Income Group Here

Low

Medium

High

Select Card Here

Silver

Blue

Gold

Platinum

Select Gender Here

F

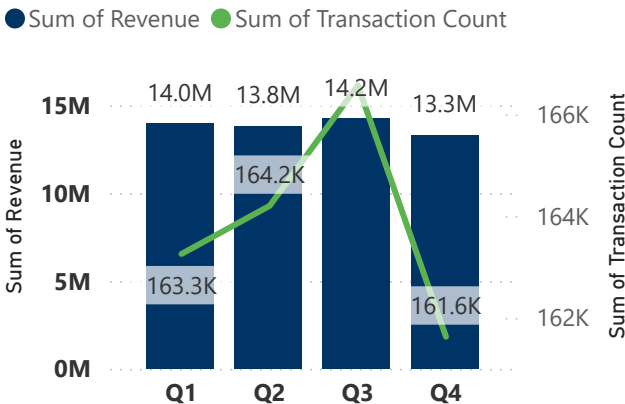
M

Select Week Here

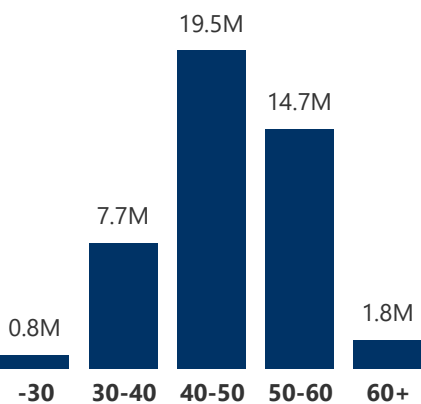
All



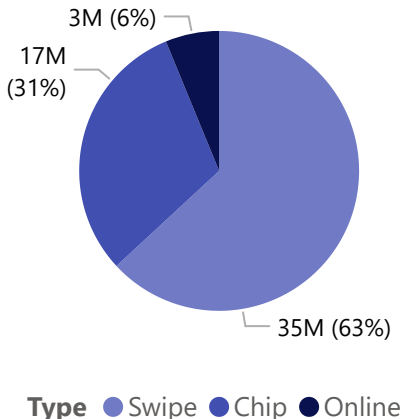
Quarter Revenue and total Transaction Count



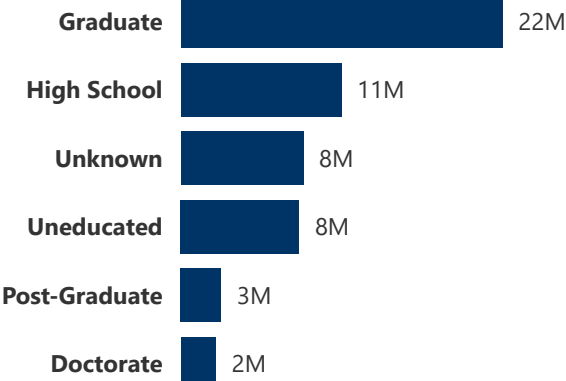
Total Transaction Amount by Age Group



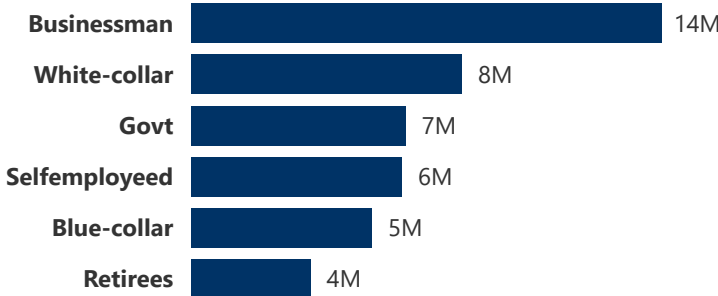
Revenue by Transaction Type



Revenue by Education Level



Total Transaction Amount by Job Type



Card Category	Transaction Ammount	Revenue	Earned Interest
Platinum	953314	1135608	161629
Gold	2024078	2454072	373784
Silver	4586746	5586332	812081
Blue	36957875	46139398	6495888
Total	44522013	55315410	7843382

Revenue by Expenditure Type

