

SHUB RESTURANT

SUM OF TOTAL COST

1980

SUM OF TOTAL SALES

15K

SUM OF PROFIT

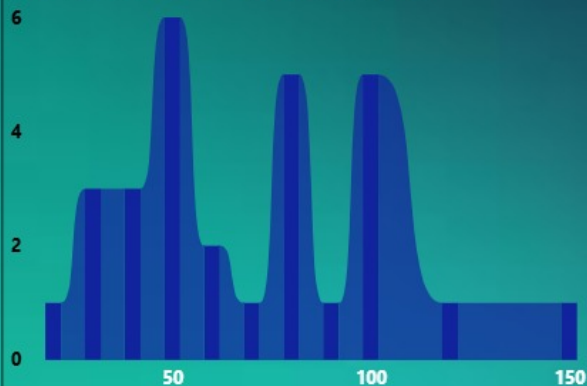
13K

FOOD ITEMS

☐ CARAMEL COL...

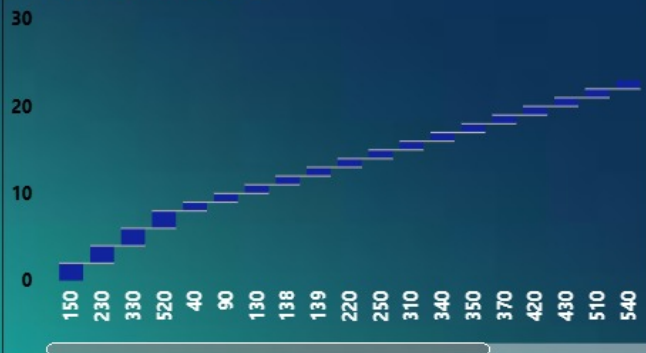
☐ COLD COFFEE

Count of FOOD ITEMS by TOTAL COST

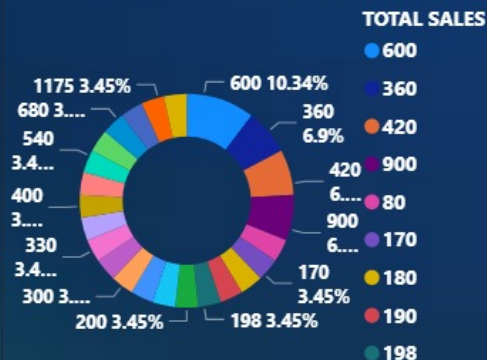


Count of ODER DATE by PROFIT

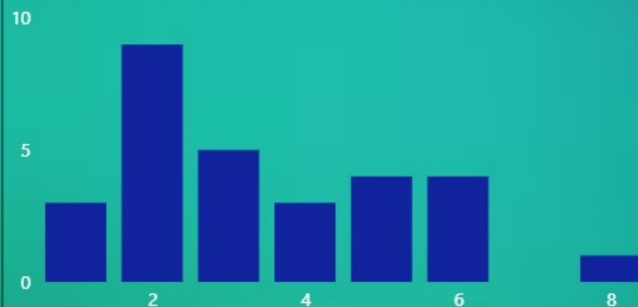
● Increase ● Decrease ● Total



Count of PAYMANT MODE by TOTAL SALES



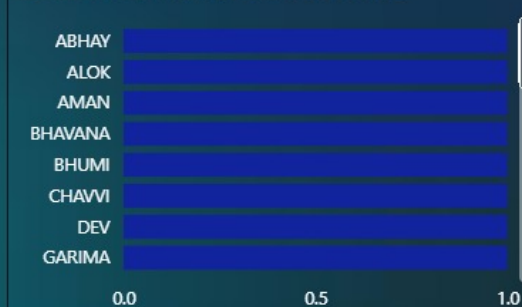
Count of SIZE OF FOOD ITEAM by QUANTITY



Sum of TOTAL SALES by FOOD ITEMS



Count of CITY by COSTUMER NAME

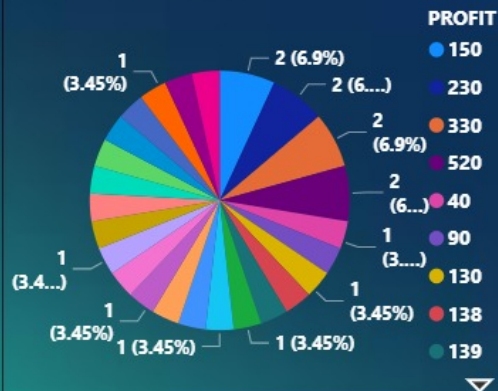


SALES & PROFIT DASHBOARD

Sum of TOTAL SALES and Sum of PROFIT by ODER DATE



Count of CITY by PROFIT



Sum of TOTAL SALES and Sum of PROFIT by CITY



Sum of TOTAL COST and Sum of PROFIT by FOOD ITEMS



| FOOD ITEMS | Sum of TOTAL SALES | Sum of PROFIT | Sum of QUANTITY |
|-------------------|--------------------|---------------|-----------------|
| COLD COFFEE | 1592 | 1542 | 8 |
| PANEER PIZZA | 1175 | 1075 | 5 |
| TANDOORI PIZZA | 1000 | 900 | 5 |
| HAKKA NODLES | 900 | 860 | 6 |
| WHITE SOUCE PASTA | 900 | 850 | 6 |
| VEG MANCHURIAN | 680 | 600 | 4 |
| MARGHERITA PIZZA | 660 | 510 | 2 |
| FALOODA | 600 | 520 | 5 |
| SANDWICH | 600 | 540 | 5 |
| Total | 14544 | 12564 | 100 |

DAX INSIGHTS SALES & PROFIT ANALYSIS

15K

Total Sales (Measure)

13K

Total Profit (Measure)

Profit Margin %



0.863... (100%)

CITY, ODER DATE

- ✓ ☐ AGRA
- ✓ ☐ DELHI
- ✓ ☐ GHAZABAD
- ✓ ☐ GURGAON

Top 5 Food Items by Sales



Sales by City



Count of PAYMANT MODE by TOTAL SALES



Avaerge Sales per Order

