

Ecommerce Sales Dashboard

Qtr 1

Qtr 2

Qtr 3

Qtr 4

CustomerName



All



438K

Sum of Amount

37K

Sum of Profit

5615

Sum of Quantity

121K

Sum of AverageOderValue

Top 5 Profit-Generating Sub-Categories

Printers

Bookc...

Saree

Access...

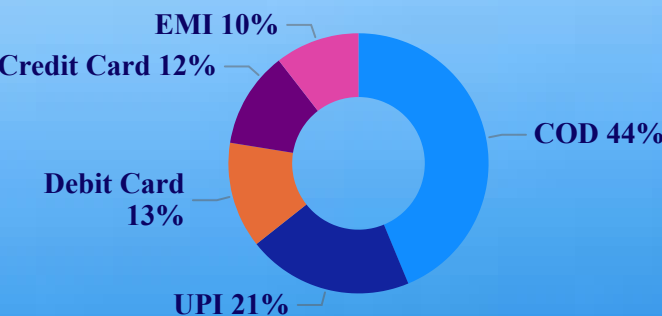
Tables

0K

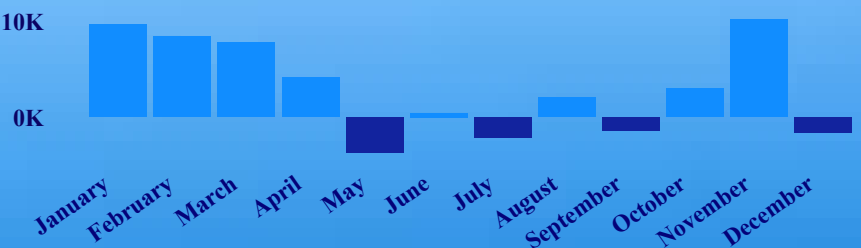
5K

10K

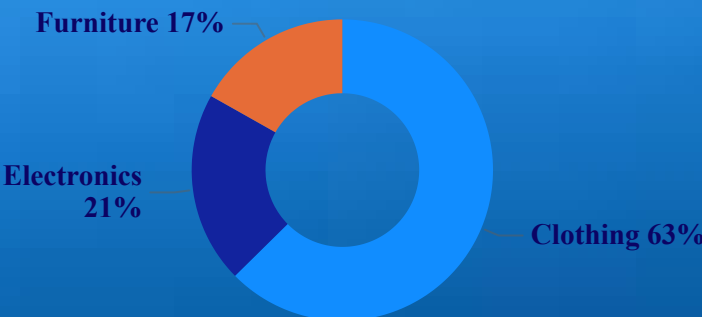
Quantity Distribution Across Payment Mode



Profit by Month



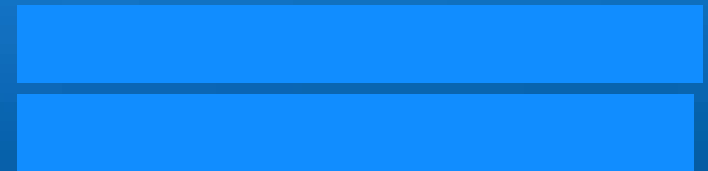
Quantity Distribution Across Categories



Top 2 Profit-Generating Categories

Clothing

Electronics



Sum of Amount by State

