

Select Month

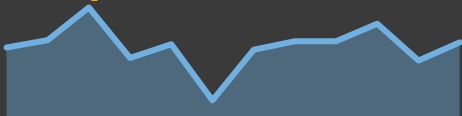
All

ABC SALES ANALYSIS



Total Sales

\$2.74M



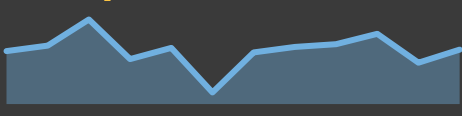
Cost Total

\$2.42M



Profit

\$0.32M



Total Qt. Sold

18.57K

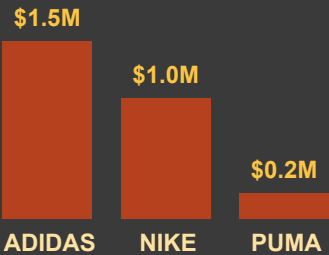


No Of Sales

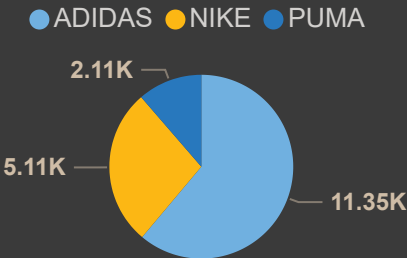
10K



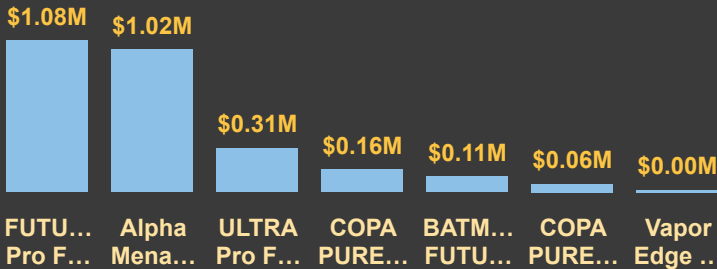
Sales by Category



Total Qty Sold by Category



Sales Total by ProductName



Sales By User

PATRICIA

\$318,000

CINDARELA

\$274,857.5

ALIMATH

\$274,515

NAOMI

\$223,927.5

ARHIN

\$192,370

LINO

\$190,480

ABI

\$183,852.5

FORD

\$171,725

MARY


\$153,012.5

NOUDIRATH

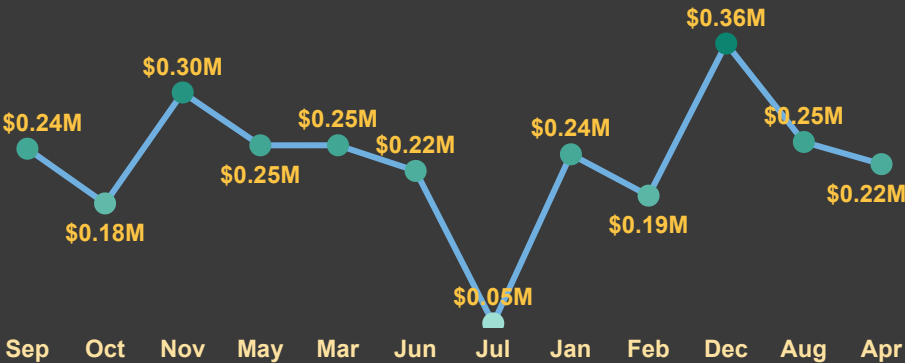
\$119,577.5

Sales Total by Country

Sales Total \$0.01M \$0.59M

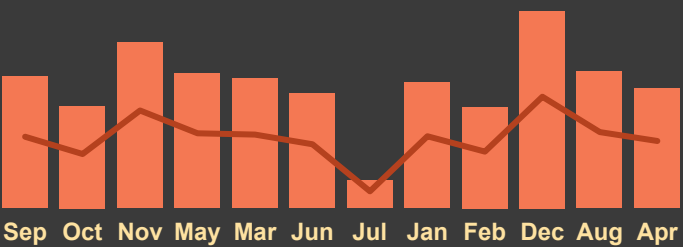


Sales Total by Month



Total Qty Sold and No of Sales by Month

Total Qty Sold No of Sales



Summary

ProductName	Sales Total	Total Qty Sold	Cost Total	Profit
Alpha Menace Elite 3	\$1,018,200	5,091.00	\$926,562	\$91,638
BATMAN FUTURE 3.3 FG/AG	\$108,990	1,211.00	\$96,880	\$12,110
COPA PURE.1 FG	\$57,385	249.50	\$50,648.5	\$6,736.5
COPA PURE.3 FG	\$157,930	1,858.00	\$135,634	\$22,296
FUTURE Pro FG/AG	\$1,083,320	7,738.00	\$959,512	\$123,808
ULTRA Pro FG/AG	\$312,065	2,400.50	\$247,251.5	\$64,813.5
Total	\$2,740,230	18,567.50	\$2,418,477	\$321,753

Select Month

All

ABC SALES ANALYSIS | ADIDAS



Total Sales

\$1.5M



Cost Total

\$1.3M



Profit

\$0.2M



Total Qt. Sold

11.35K




Total Qt. Sold

10435

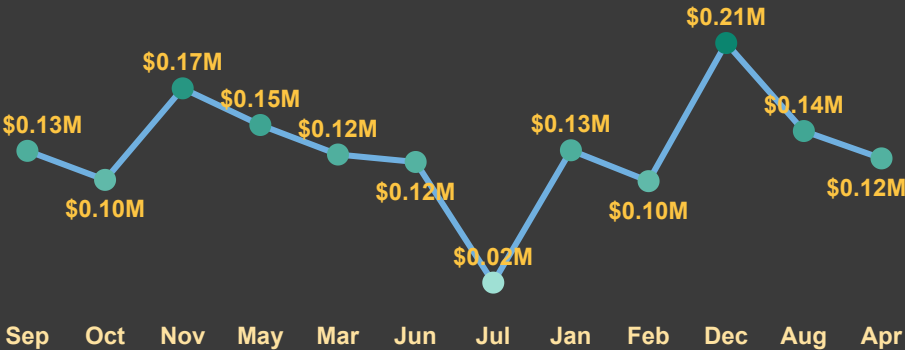


Sales Total by Country

Sales Total \$0M \$0.31M



Sales Total by Month



Total Qty Sold and No of Sales by Month

Total Qty Sold No of Sales



Summary

ProductName	Sales Total	Total Qty Sold	Cost Total	Profit
BATMAN FUTURE 3.3 FG/AG	\$108,990	1,211.00	\$96,880	\$12,110
FUTURE Pro FG/AG	\$1,083,320	7,738.00	\$959,512	\$123,808
ULTRA Pro FG/AG	\$312,065	2,400.50	\$247,251.5	\$64,813.5
Total	\$1,504,375	11,349.50	\$1,303,643.5	\$200,731.5

Sales By User

PATRICIA

\$181,190

CINDARELA

\$179,795

ALIMATH

\$163,920

LINO

\$121,830

ABI

\$112,900

ARHIN

\$106,280

NAOMI

\$97,500

FORD

\$85,040

NOUDIRATH

\$74,210

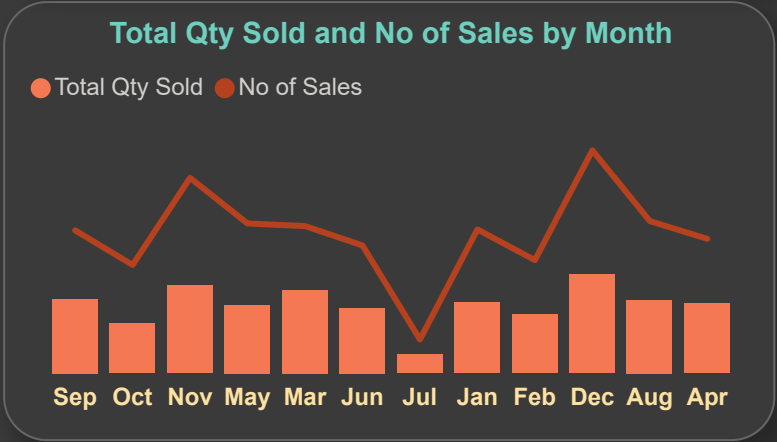
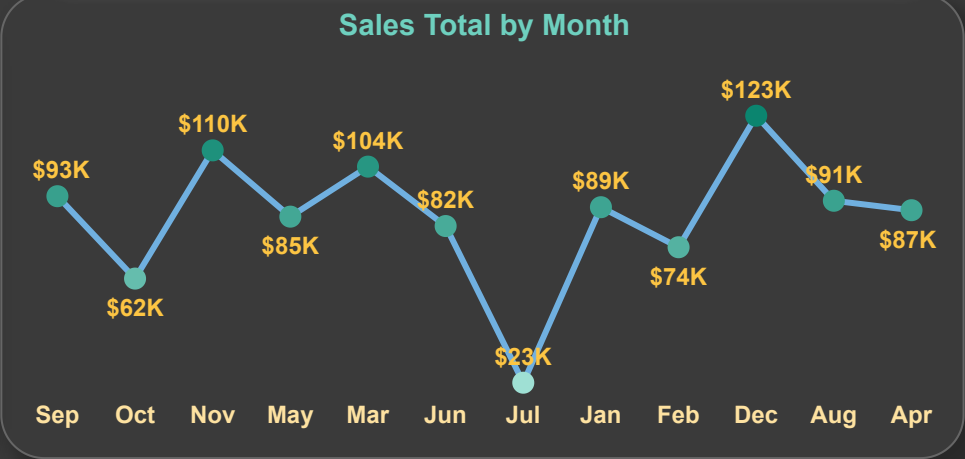
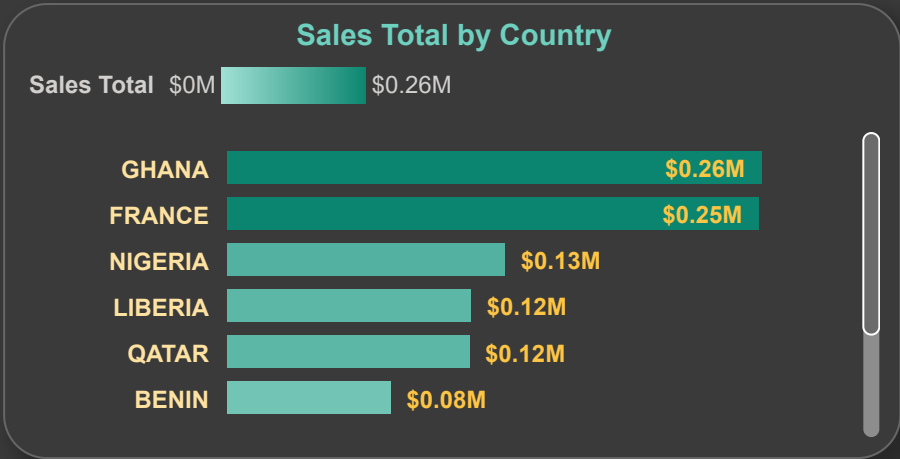

MARY

\$67,510

Select Month

All

ABC SALES ANALYSIS | NIKE



Summary

ProductName	Sales Total	Total Qty Sold	Cost Total	Profit
Alpha Menace Elite 3	\$1,018,200	5,091.00	\$926,562	\$91,638
Vapor Edge Pro 360	\$2,340	19.50	\$1,989	\$351
Total	\$1,020,540	5,110.50	\$928,551	\$91,989

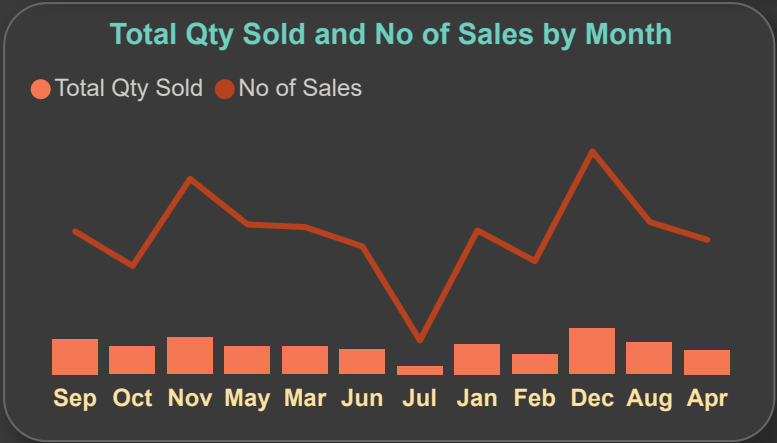
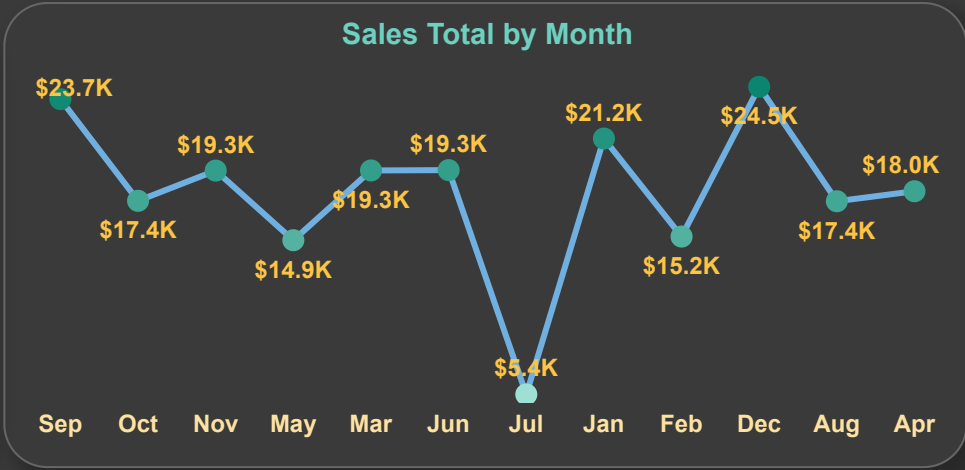
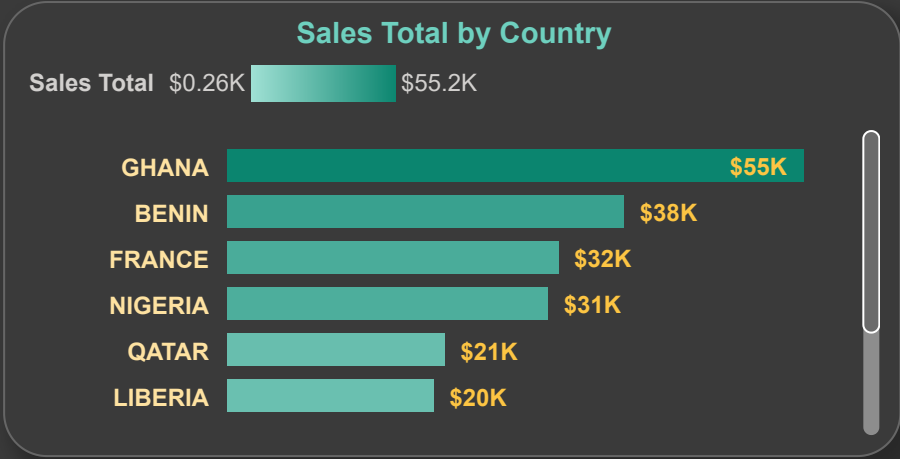

Sales By User

PATRICIA	\$116,000
NAOMI	\$106,500
ALIMATH	\$95,500
ARHIN	\$77,520
FORD	\$75,640
CINDARELA	\$74,500
MARY	\$70,700
LINO	\$58,500
ABI	\$48,600
CAMEL	\$45,800

Select Month

All

ABC SALES ANALYSIS | PUMA



Summary

ProductName	Sales Total	Total Qty Sold	Cost Total	Profit
COPA PURE.1 FG	\$57,385	249.50	\$50,648.5	\$6,736.5
COPA PURE.3 FG	\$157,930	1,858.00	\$135,634	\$22,296
Total	\$215,315	2,107.50	\$186,282.5	\$29,032.5

Sales By User

ABI

\$22,352.5

PATRICIA

\$20,810

CINDARELA

\$20,562.5

NAOMI

\$19,927.5

NOUDIRATH

\$15,667.5

ALIMATH

\$15,095

MARY

\$14,802.5

ANKIT

\$12,687.5

FORD

\$11,045

CAMEL

\$10,895