



Real Estate

Property Management Dashboard

Property Analysis Report

yr_built

All

yr_renov...

All

Propert...

All



Overview



Water Front Status
=YES

163

0.75%

Water Front Status=
NO

21K

99.25%

Location



Renovated Status=Yes

11K

Renovated St...

About

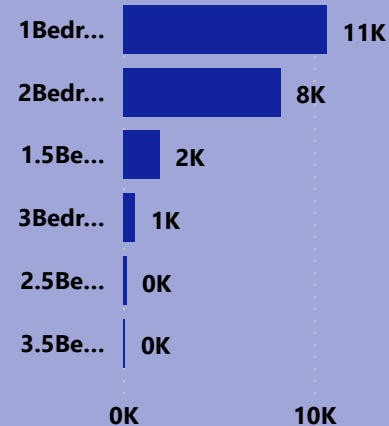


Renovated Status=No

10K

Renovated St...

Bedrooms Contained in the Properties



Total Properties

22K

Condition Status with Properties



Very Good

3057



Good

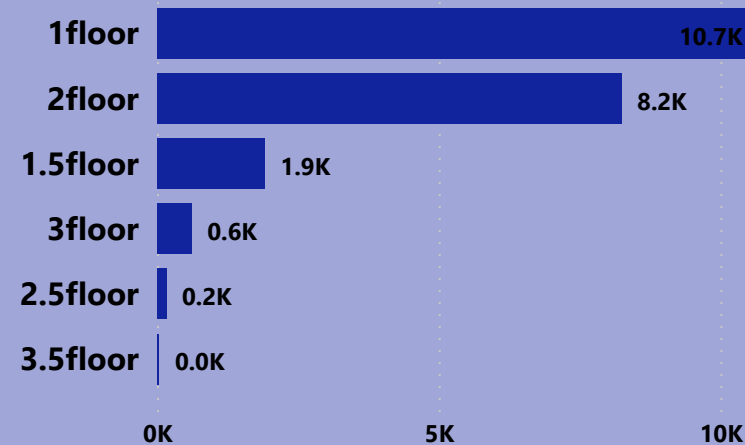
15K



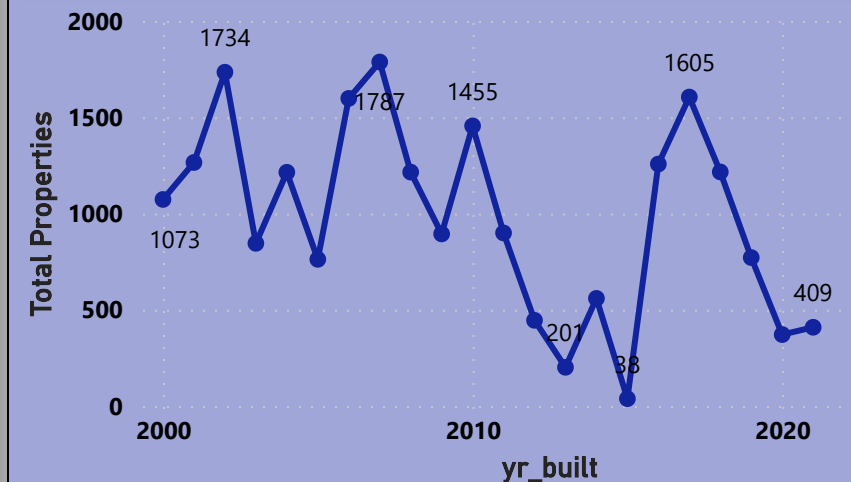
Bad

3485

Floor Contained in the Properties



Properties by Year Built





Property Management Dashboard

Property Analysis Report



Overview



Location



About



Location By Properties



| Floors Status | Bad | Good | Very Good | Total |
|---------------|------|-------|-----------|-------|
| 1.5floor | 257 | 1355 | 298 | 1910 |
| 1floor | 1726 | 7488 | 1466 | 10680 |
| 2.5floor | 28 | 110 | 23 | 161 |
| 2floor | 1371 | 5657 | 1213 | 8241 |
| Total | 3485 | 15071 | 3057 | 21613 |

| Bedroom Status ID | Bad | Good | Very Good | Total |
|-------------------|------|-------|-----------|-------|
| 0 | 1726 | 7488 | 1466 | 10680 |
| 1 | 1371 | 5657 | 1213 | 8241 |
| 2 | 257 | 1355 | 298 | 1910 |
| 3 | 101 | 457 | 55 | 613 |
| 4 | 28 | 110 | 23 | 161 |
| Total | 3485 | 15071 | 3057 | 21613 |