

# Credit Card Transaction Report

Q1

710.30M

Week\_Start\_Date

05 February 2023

Revenue

1M

Total Intrest

163...

Income

11M

Count

2.02

M

639K

F

482K

Online

710.37M

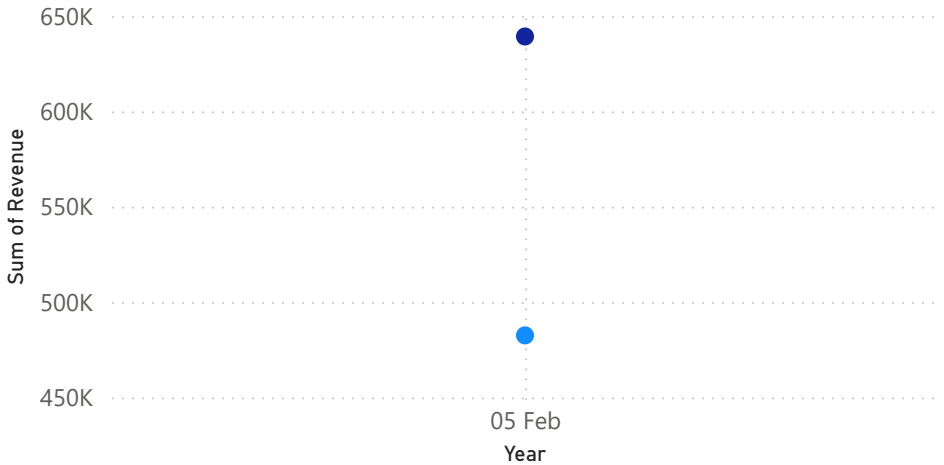
Swipe

710.31M

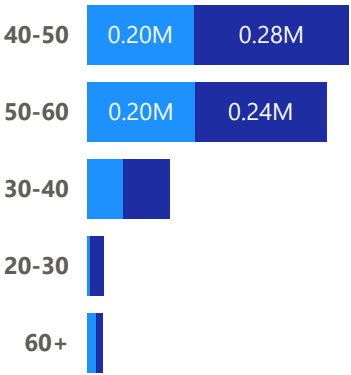
Chip

710.28M

Revenue by Week

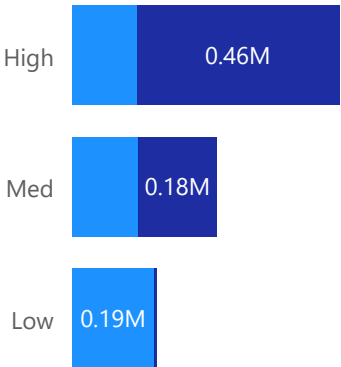


Revenue by AgeGroups

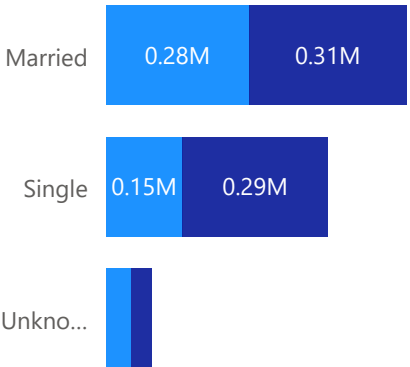


Customer_Job	Sum of Revenue	Sum of Income	Sum of Interest_Earned
Retirees	87910	976681	12948
Blue-collar	119563	1243855	17107
Govt	141720	1532131	18314
Selfemployeed	177586	1738096	23983
Businessman	261459	2682367	41308
Total	1121745	11486154	163683

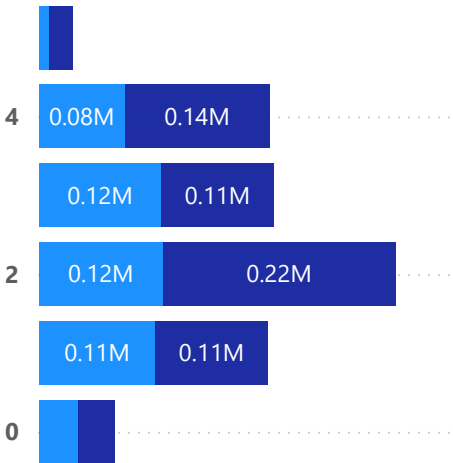
Revenue by Income



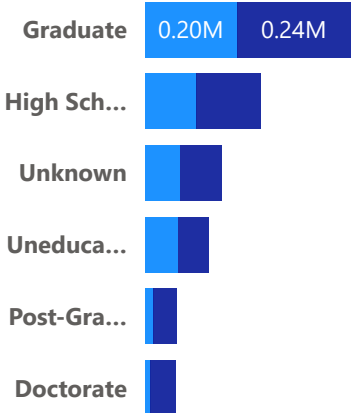
Revenue by Marital Status



Revenue by Dependent Count



Revenue by Educaton Level



Top 5 States

