

ANALYSIS OF CORPORATE DIRECTOR DATA

No. of Companies

65535

No. of Industry Sector

11

Directors who are CEO

6254

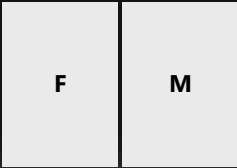
Male Director

51216

Female Director

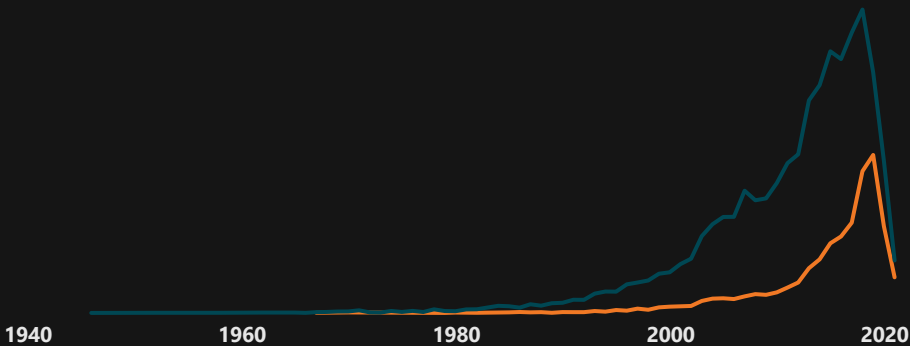
14126

Pick Gender



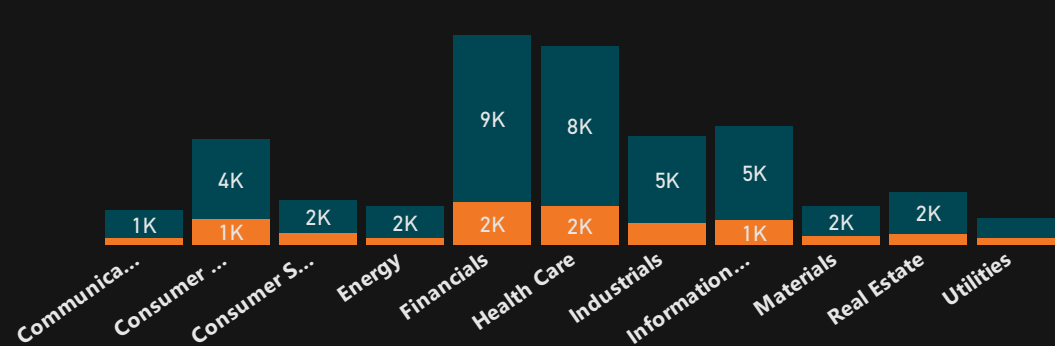
Share of Female vr Male directors

Gender F M



Male vs Female Director share in different Industry Sectors

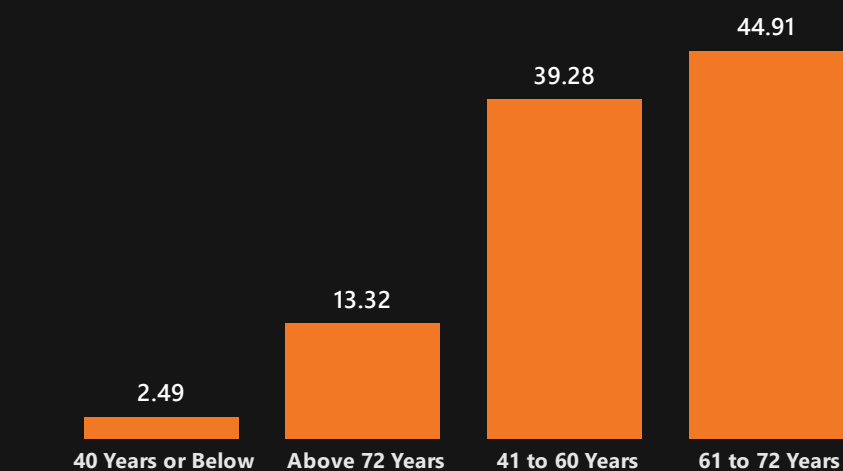
Sum of FemaleDirectors Sum of MaleDirectors



Revenue Category

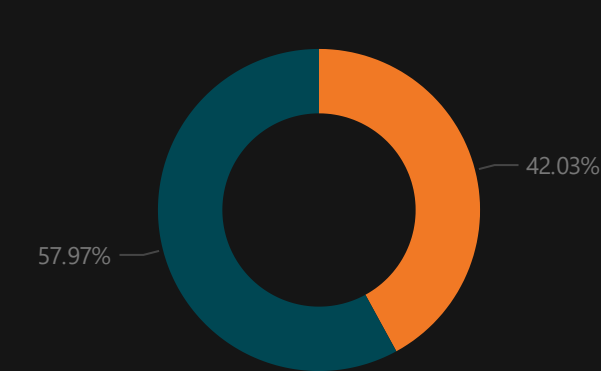
- ☐ \$100M to < \$300M
- ☐ \$10B to < \$20B
- ☐ \$300M to < \$1B
- ☐ \$3B to < \$10B
- ☐ 20B and Above
- ☐ Below \$100M

% Directors by Age



% of Companies disclosing Retirement age of Dir...

Sum of Disclosed Sum of NotDisclosed



Top 5 Board member

Board_Members... Member Retiring ... Chair Lead Ind... Retiring ...

