

CET_CELL Institutes Data

Count of Courses

52

Overall Institutes

1718

Count of Branches

301

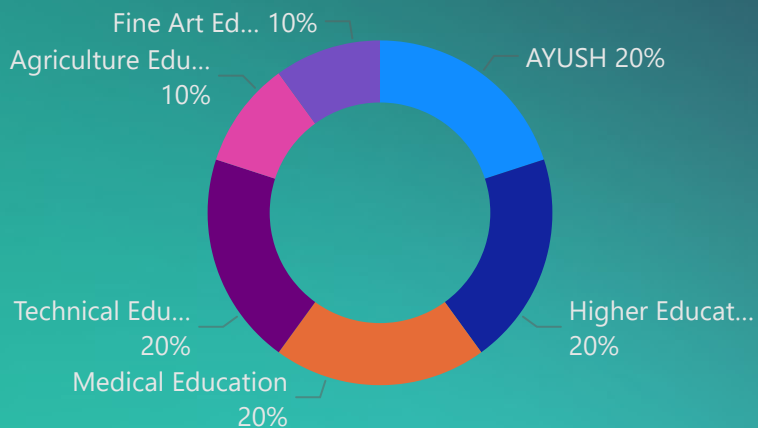
Avg Sanction Intake

58

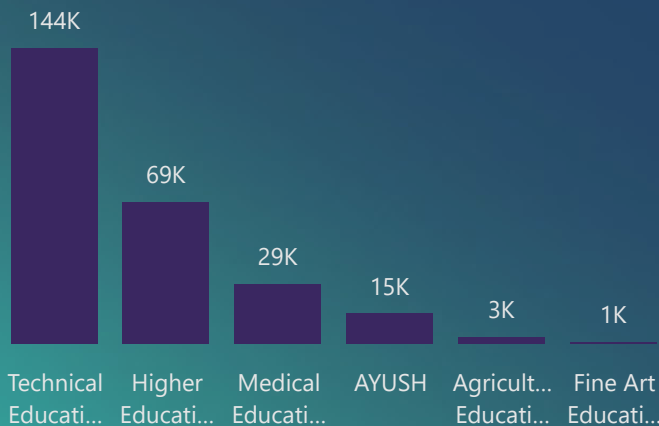
Post Graduate Courses

Under Graduate Courses

Course Type by Department

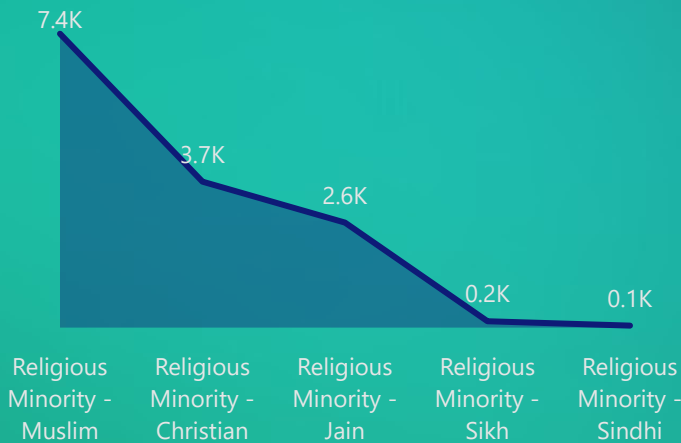


Sanction Intake by Department

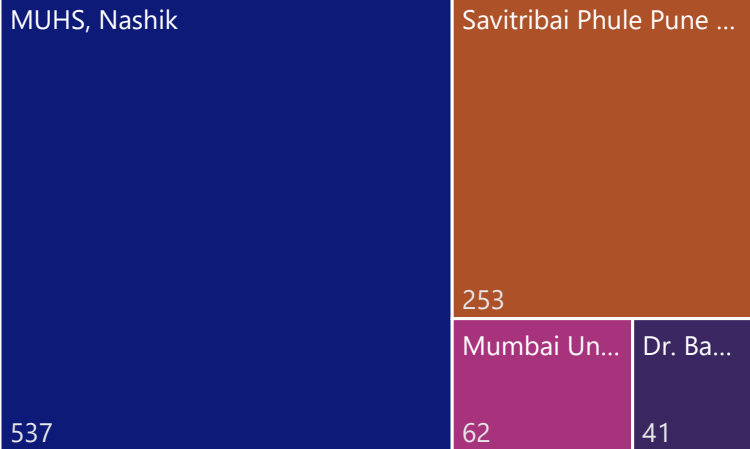


Institute Status	Count of Institute Name
Aided-Minority	10
Central Government	8
Corporation	13
Government	92
Government Aided	78
Government Self Financed	4
Government-Aided	27
Govt. Aided Autonomous Min...	3
Private/ Un-aided	469
Un-Aided	841
UnAided Autonomous	1
Total	1718

Saction Intake by Minority Status



Total institutes in universities



Total Institutes for each Department

